

#### Agenda

Finance & Audit Committee Meeting Monday, March 27, 2023 @ 5:30 p.m. 1800 Limerick Street, Ed Semonian Boardroom

& livestream on YouTube: <a href="http://board.alexrenew.org">http://board.alexrenew.org</a>

No. | Presenter Action Required

The Monday, March 27, 2023, Finance and Audit Committee meeting is being held at Alexandria Renew Enterprises (1800 Limerick Street, Ed Semonian Boardroom, Alexandria, VA 22314). Members of the Board and staff are participating in person. The meeting can be accessed by the public in the Ed Semonian Boardroom or through the live broadcast on YouTube: http://board.alexrenew.org

Public comments will be taken in person at Alexandria Renew Enterprises. If you wish to speak during the public comment period, please email or call the Board Secretary at (703) 721-3500 ext. 2260 in advance so you can be added to the speakers list. Submission of written statements is encouraged. Written statements may be emailed to the Board Secretary at <a href="mailto:lorna.huff@alexrenew.com">lorna.huff@alexrenew.com</a>. A recording of this meeting will be posted on the alexrenew.com website after the meeting.

1. Call to Order (5:30 p.m.) Committee Chair

2. Approval of the Agenda (5:32 p.m.) Committee Chair

3. Public Comment Period (5:42) Committee Chair

4. Consent Agenda Committee Chair

A. Minutes (Finance & Audit Meeting – October 17, 2022)

5. Unfinished Business (5:47 p.m.) Committee Chair

A. None

6. New Business (6:47 p.m.) Mr. Carl

A. Review and discuss the Proposed FY24 Operating & Capital Budget (Tab 2)

B. Review and discuss AlexRenew Rate Recommendation (Tab 3)

7. Adjourn (7:00 p.m.) Committee Chair

Times shown in parentheses are approximate and serve as guidelines

If you need an interpreter, translator, materials in alternate formats or other accommodations to access this service, activity or program, please call (703) 721-3500 ext. 2260 at least three business days prior to the meeting.

The next regular Board of Directors meeting is Tuesday, April 17, 2023 @ 6:00 p.m.

Members of the public may park in the parking lot across the street from Alexandria Renew at the corner of Limerick and Bartholomew Streets

# Minutes of the Finance & Audit Committee of the Alexandria Renew Enterprises Board of Directors Monday, October 17, 2022

On Monday, October 17, 2022, at 5:00 p.m., the Alexandria Renew Enterprises Board of Directors held its Finance and Audit Committee in the Ed Semonian Board Room at 1800 Limerick Street, with the following present:

Members: Mr. Mark Jinks. Committee Chairman

Mr. John Hill, Chairman

Mr. William Dickinson, Secretary-Treasurer

Ms. Adriana Caldarelli, Member

Staff: Ms. Karen Pallansch, Chief Executive Officer

Ms. Christine McIntyre, Chief Financial Officer Ms. Caitlin Feehan, RiverRenew Project Manager

Ms. Lorna Huff, Secretary to the Board

Consultants: Ms. Jennifer Files, Yount, Hyde & Barbour (YHB)

Mr. Jeff Wolf, Moore, Stephens, Lovelace (MSL)

#### Call to Order

The Committee Chair called the meeting to order at 5:00 p.m.

# Approval of Agenda

The Committee Chair inquired whether members had changes to the agenda. There being none, he requested a motion to approve. Ms. Caldarelli moved and Mr. Dickinson seconded. The Board unanimously approved.

#### **Public Comment**

There were no members of the public in attendance and wishing to speak. The Chairman closed the public comment period.

# Consent Calendar

The Committee Chair requested that members review the Consent Calendar which included the Minutes from the May 4, 2022, Finance & Audit Committee meeting. There were no questions or comments and the Chairman requested a motion to approve the Consent Calendar. Mr. Dickinson moved and Mr. Jinks seconded. The Board unanimously approved.

#### Presentation of Audit Results

The Committee Chair noted that this meeting is a review of AlexRenew's audit results and recognized Ms. Pallansch and Ms. McIntyre. Ms. McIntyre reported that AlexRenew's Annual Comprehensive Financial Report (ACFR) covers the period from July 1, 2021, through June 30, 2022. The auditor is Yount Hyde & Barbour (YHB) representing them is Ms. Jennifer Files. This is YHB's fifth year performing the annual audit. Jeff Wolf from Moore Stephens Lovelace (MSL) also attended. The Single Audit is separate from the regular annual audit and is performed due to AlexRenew's participation in two federal bonds programs, 1) Series 2019 Clean Water Revolving Loan Fund (Bonds) and 2) Series 2021 Water Infrastructure Finance and Innovation Act Bonds (WIFIA).

Ms. McIntyre reported that AlexRenew received a "clean" or unmodified audit opinion. YHB did not identify any deficiencies in internal controls or material weaknesses. The Single audit indicated compliance with

Alexandria Renew Enterprises – Finance and Audit Committee Minutes 10/17/2022 Page 2

requirements on AlexRenew's loan programs. She inquired if members had questions or comments and recognized Ms. Files from YHB.

Ms. Files discussed the Required Communications to the Board letter. The other attachments include the Single Audit package, the Fairfax Allocation Report, the VRS Compliance Report. She thanked the CFO, Controller, and the entire team for their help throughout the audit process. She commended the finance staff and noted timely providing of documents and reports and answering all YHB's questions throughout the process.

YHB noted no significant or unusual transactions during the audit process. Ms. Files noted a few estimates one being unbilled accounts receivables is a significant estimate. These are the amounts of customer accounts that are incurred but unbilled as of June 30th. No questions or concerns on the estimate. Fair value of investments fluctuates. There were no material concerns.

Members inquired about journal entries, timing of transactions and the audit process. There were no additional questions or comments and Ms. Files moved to the Single Audit Report.

She reported that the Single Audit Report is a requirement due to AlexRenew's use of federal funds on their projects. AlexRenew received a "clean" report.

Ms. Files then reviewed the Fairfax Allocation and VRS Reports and noted a clean process for both with no findings.

There were no additional questions for Ms. Files and she thanked the Board and staff for the opportunity to serve the Authority.

Members commended staff and consultants on their work on a successful audit.

There being no additional questions or comments, the Chair requested a motion to approve. Mr. Hill moved and Mr. Dickinson seconded. The Board unanimously approved.

APPROVED	
Committee Chairman	



# FY 2024 Operating & Capital Budget

July 1, 2023 - June 30, 2024 Alexandria, VA





THIS PAGE LEFT INTENTIONALLY BLANK.



# **Table of Contents**

Chief Execu	tive Officer's Message	2
Section 1	Understanding the Budget	3
Section 2	AlexRenew's 2040 Vision	4
Section 3	Budget Timeline	5
Section 4	Consolidated Enterprise Budget Statement	
Section 5	Determining Rates, Charges and Revenues	g
Section 6	Revenue Fund Statement	11
Section 7	Fairfax County Contributions	12
Section 8	Operating Fund Statement	13
Section 9	Personnel	14
Section 10	Parity Debt Service Fund Statement	17
Section 11	IRR Fund Statement - Joint Use Facilities Account	18
Section 12	IRR Fund Statement - General Account	19
Section 13	General Fund Statement	20
Section 14	Capital Improvement Program	21
Section 15	Indenture and Financial Policy Compliance	81
Appendix A	- Financial Policies	



THIS PAGE LEFT INTENTIONALLY BLANK.



# Alexandria Renew Enterprises Board of Directors

John B. Hill, Chair
James Beall, Vice Chair
William Dickinson, Secretary-Treasurer
Adriana Caldarelli, Member
Mark Jinks, Member

# **Fairfax County Representative to the Board**

Shahram Mohsenin, P.E.

# **Executive Staff**

Justin Carl, P. E., Chief Executive Officer
Wendy Callahan, Chief Human Resources Officer
Allison Deines, Chief Water Quality Officer
Caitlin Feehan, Chief Administrative Officer
Felicia Glapion, Chief Engineering Officer
Dave Roberts, Chief Information Technology Officer



# **Chief Executive Officer's Message**

To the AlexRenew Board of Directors and our Customers:

As Alexandria's resilient provider of healthy waterways, Alexandria Renew Enterprises (AlexRenew) plays an important role in ensuring that our community remains a thriving location for people to live, work, learn, and visit. Each year, AlexRenew fulfills its mission by investing in wastewater infrastructure, supporting local businesses, creating jobs, and improving public health.

The proposed budget and rate structure for AlexRenew's Fiscal Year 2024 (FY2024) will minimize increases to customers while maintaining operations and supporting the construction of the largest infrastructure project in the history of the city. The operating budget is projected to be \$33.0 million, representing an 8.5 percent year-over-year increase. This increase accounts for inflationary conditions that affect AlexRenew's ability to procure energy, chemicals, supplies, and necessary services. The adjustments will also allow the organization to invest in employees and comply with ongoing regulatory requirements.

The proposed capital budget for fiscal year FY2024 totals \$212.5 million. This budget represents a 20.8 percent increase over FY2023 and reflects the peak spending associated with the RiverRenew program. Since the inception of RiverRenew, AlexRenew has received (or is in the process of securing) grants from the Commonwealth of Virginia totaling \$140 million. The grants are helping to reduce AlexRenew's debt capacity associated with the program, which assists in offsetting rate increases to customers.

At AlexRenew, we are committed to improving our local waterways and making our community a cleaner, healthier place for all. We appreciate your continued partnership and thank you for your support of our mission.

Justin Carl. P. E.

AlexRenew General Manager and Chief Executive Officer



# **Section 1** Understanding the Budget

AlexRenew's budget is a financial instrument, crafted within a financial, legal, policy, regulatory and capital investment framework to ensure financial sustainability, support public health, and provide a clean, healthy water environment for the community. The budget is developed in a manner that ensures AlexRenew has the financial resources to efficiently construct, operate, and maintain a water resource recovery facility, intercepting system, and pump stations that comply with state and federal law.

Current expenses and capital outlays are estimates based on experience and judgment related to cost trends in labor, materials, and services required to operate and maintain AlexRenew's facilities. AlexRenew has no discretion with respect to the level of service it must provide to meet its regulatory requirements, and no discretionary programs within its assigned scope of activity. The primary purpose of the budget is to ensure AlexRenew maintains its mandated level of service, satisfies the requirements of the Master Indenture of Trust (Indenture), and achieves the objectives of AlexRenew's Financial Policies.

AlexRenew has only two major sources of revenue to fund all expenditures: wastewater treatment charges paid by City of Alexandria customers, and the reimbursement of a portion of expenses paid by Fairfax County. Fairfax County makes payments to AlexRenew under an amended and restated Service Agreement dated October 1, 1998 (Fairfax County Service Agreement). In accordance with the Fairfax County Agreement, Fairfax County pays a percentage of operations and maintenance expenses based upon sewer flow volume. Fairfax County also contributes to the Improvement, Renewal and Replacement Fund (IRR) and Capital Improvement Program (CIP), at predetermined levels, to allow for the upgrade and replacement of capital assets as they depreciate, and the acquisition of new assets associated with regulatory compliance.

# 1.1 How is AlexRenew's Budget Organized?

AlexRenew builds its budget from documents that provide legal or internal policy direction. These documents include the Indenture and related financing documents; the Fairfax County Service Agreement; a Service Agreement with the City of Alexandria; a service agreement between AlexRenew and Arlington County (Arlington County Service Agreement); and Financial Policies adopted by the AlexRenew Board of Directors.

The Indenture is a legal agreement that mandates how AlexRenew will collect and use its revenues for operations, maintenance, and capital expenses. This document requires that wastewater treatment charges collected from City of Alexandria sewer system customers be deposited in a Revenue Fund. This document also requires operating expense payments that are made by Fairfax County to AlexRenew, for its reserved capacity in the sewer system, also be deposited in the Revenue Fund. The amount due to AlexRenew from Fairfax County is established in the Fairfax County Service Agreement.

The Fairfax County Service Agreement further directs the amount and timing for monies to be paid by the County to AlexRenew for improvements and repairs to the sewer system infrastructure and investments in major capital projects.

The Arlington County Service Agreement is similar to the Fairfax County Service Agreement. This legal document establishes the amount and timing for monies paid by AlexRenew to Arlington County for agreed upon capacity in the Arlington County sewer system that treats wastewater flows from the northwestern quadrant of the city.

AlexRenew's budget is also structured to comply with the Financial Policies adopted by the Board of Directors to maintain a combined 120 days of reserves in the Operating Fund and General Reserve sub-Fund, to ensure that revenues available to pay debt service are at least equal to 1.50 times the amount of debt service due in any fiscal year, and to fund at least 15% of the Capital Improvement Program from cash and reserves (PAYGO).

# 1.2 What is AlexRenew's Strategic Plan?

The AlexRenew Strategic Plan cascades from the AlexRenew 2040 Vision, shown on the following page. The 2040 Vision was originally developed in 2012 by AlexRenew's citizen-led Board and was most recently updated in 2018.



## Section 2 AlexRenew's 2040 Vision

AlexRenew's 2040 Vision is to effectively partner with all watershed stakeholders to:

Enable local citizens the opportunity to embrace the best use of water resources and **establish a personal connection** with local waterways.

**Sustainably manage water** as a single resource through the entire water cycle.

Create a **healthy environment** and improve quality of life through the exceptional reclamation of used water resources.

Maximize use of multiple financial options to continue **fiscal stability**.

In support of AlexRenew's 2040 Vision, the following strategic outcomes set organizational objective and budget.



**Operational Excellence:** Continually enhance water resource and recovery procedures to provide exceptional quality products.



**Public Engagement and Trust:** Engage our community to help them become informed consumers and supporters of clean water.



**Watershed Stewardship:** Facilitate collaboration to collectively manage and improve water resources.



**Adaptive Culture:** Establish an organization-wide commitment to exceptional outcomes through an enthusiasm for learning, adapting, and solving problems to achieve clean water.



**Effective Financial Stewardship:** Manage our financial resources to create an efficient and resilient organization that contributes to the health of the local economy.



# **Section 3 Budget Timeline**

AlexRenew utilizes a fiscal year cycle ending June 30. The Fiscal Year (FY) 2024 budget will encompass the 12-month period from July 1, 2023 – June 30, 2024. AlexRenew typically develops the budget during the prior fiscal year before it undergoes review by the Board of Directors and the public. The FY2024 budget cycle also includes the adoption of new rates and charges for FY2024 and FY2025.

Table 3.1. Schedule for FY2024 budget and rate adjustment

Item	Feb	Mar	Apr	May	Jun	Jul
Board Meeting	Feb 21. Rate History and Principles Presentation	Mar 21. FY2024 Preliminary Budget and Rate Proposal	Apr 18. Adopt Draft Budget and Approve Resolution for Public Hearing		Jun 20. Approve FY2024 Budget and Rate Proposal	
Finance & Audit Committee		Mar 27. Review Preliminary Budget and Rate Proposal				
Public Notice			Apr 20 or 27. Alexandria Gazette	May 4. Alexandria Gazette (if 1st posting Apr 27)		
Draft Budget and Rate Hearing				Sat., May 20 9am – 12pm		
Rate Adjustment						Jul 1. Implement Rate Adjustment



# **Section 4 Consolidated Enterprise Budget Statement**

AlexRenew begins its annual budget presentation by preparing a Consolidated Enterprise Budget Statement (Statement) that combines all the estimated sources and uses of funds for the upcoming fiscal year. This statement is organized in accordance with the terms mandated in Article VII of the Indenture. The primary purpose for this Statement is to demonstrate that the overall FY2024 operating and capital budgets are in "structural" balance – which means all of the revenues and expenses are consistent with the historical financial performance, all balances that remain in the prescribed funds and accounts meet stated requirements, and if total revenues exceed total expenses, any potential excess funds are deposited in the General Fund to serve as reserves.

The chart below serves as a glossary that can be used to better understand the purpose, order of priority and funding method for each of the Funds and Accounts established in the Indenture.

Table 4.1. Flow of Funds in the Master Indenture of Trust

Master Indenture of Ti	Master Indenture of Trust – Flow of Funds							
Revenue Fund	Revenues <sup>1</sup> are initially deposited to the Revenue Fund and then transferred to other funds in the following order of priority.							
Operating Fund	Revenues are then deposited to the Operating Fund to pay operating expenses. At the end of each month, AlexRenew must ensure that 1/6 <sup>th</sup> (or 60 days) of annual budgeted operating expenses are deposited into the Operating Fund.							
Bond Fund	Revenues are then deposited to the Bond Fund in order to pay debt service payments.							
Debt Service Reserve Fund	Any required transfers to the debt service reserve account must be made.							
Joint IRR <sup>2</sup> Fund	Revenues then deposited to the Joint IRR Fund to meet required Joint IRR transfers per Fairfax Agreement							
General IRR <sup>2</sup> Fund	Revenues then deposited to the General IRR Fund to meet required Alex-only specific IRR needs							
General Fund	Any remaining revenues deposited within the General Fund							

<sup>1</sup>Reveues means all revenues, receipts, and other income derived or received by AlexRenew from owning and operating its system. This primarily includes AlexRenew Wastewater Treatment Charges and Fairfax County operating expense charges.

<sup>&</sup>lt;sup>2</sup>Improvement, Renewal, and Replacement



The schedule below (Table 4.2) summarizes the funding sources and budgeted expenses associated with AlexRenew's FY2024 budget, which total \$262.8 million, a 18.7% increase compared to the prior year.

Table 4.2. Condensed Summary of Funding Sources and Budgeted Expenses

2. Condensed Summary of Funding Sources and Budgeted Expenses						
Funding Sources and Budgeted Expenses		Adopted		Proposed	ANNUAL	
Fulluling Sources and Budgeted Expenses		FY2023		FY2024	VAR %	
OPERATING REVENUES	١.		١.			
AlexRenew Wastewater Treatment Charges	\$	50,922,485	\$	53,672,299	5.4%	
Fairfax County Operating Expense Charge		11,694,706		12,796,021	9.4%	
	\$	62,617,191	\$	66,468,320	6.2%	
IR&R AND CAPITAL CONTRIBUTIONS						
Fairfax County IRR Contribution	\$	3,477,819	\$	3,723,671	7.1%	
Fairfax County Capital Contribution		30,699,887		32,696,130	6.5%	
	\$	34,177,706	\$	36,419,800	6.6%	
DEBT PROCEEDS AND OTHER SOURCES						
Parity Debt Proceeds	\$	118,814,132	\$	153,652,896	29.3%	
Interest Income		115,000		115,000	0.0%	
Use of Fund Balances		5,695,285		6,155,291	8.1%	
	\$	124,624,417	\$	159,923,187	28.3%	
TOTAL FUNDING SOURCES	\$	221,419,313	\$	262,811,307	18.7%	
OPERATING AND MAINTENANCE (O&M) EXPENSES						
O&M Expenses (Alex-Only)	\$	18,748,282	\$	20,227,572	7.9%	
O&M Expenses (Joint)		11,694,706		12,796,021	9.4%	
	\$	30,442,988	\$	33,023,593	8.5%	
NON-OPERATING EXPENSES						
Parity Debt Service		14,739,509		16,448,494	11.6%	
Joint IRR		10,327,855		10,652,748	3.1%	
Alex-only IRR		689,475		166,000	-75.9%	
Fund Balance Additions		337,972		876,587	159.4%	
	\$	26,094,810	\$	28,143,829	7.9%	
CAPITAL OUTLAY						
RiverRenew	\$	123,600,000	\$	162,278,264	31.3%	
General CIP (Alex-only)		3,481,290		8,183,100	135.1%	
General CIP (Joint)		37,800,225		31,182,521	-17.5%	
` '	\$	164,881,515	\$	201,643,885	22.3%	
TOTAL EXPENSES AND CAPITAL OUTLAY	\$	221,419,313	\$	262,811,307	18.7%	

The FY2024 revenue projection is based on the rates and charges AlexRenew anticipates will be in effect for FY2024 as further detailed in this document.

At approximately 76.7%, capital outlay represents the largest share of the budget. Together with the Parity Debt Service Fund at 6.3%, these combined expenses comprise 83.0% of the FY2024 budget.

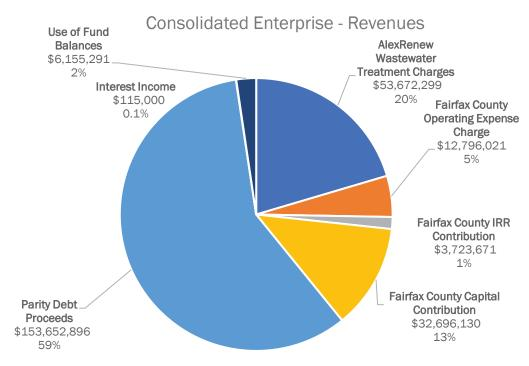
The FY2024 operating budget reflects an increase of 8.5%. As global and regional markets continue to recover from the COVID pandemic, many core expense areas are experiencing significant cost increase pressures, including energy, chemicals, construction, labor, and transportation. As such, the budget accounts for current market conditions while maintaining efficiency across the business and conservatively planning for future needs.

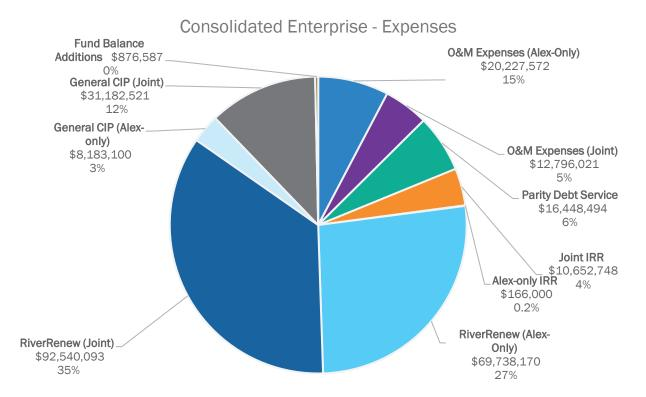
The FY2024 capital budget reflects continued momentum in the capital program with \$201.6 million in planned spending across the RiverRenew and general capital improvement programs. Funding for improvement, renewal and replacement projects increased year-over-year reflecting an effort to ensure timely upgrades of AlexRenew's infrastructure to maintain efficient operations. The budget funds the capital program with cash and reserves, along with \$153.7 million in debt proceeds for RiverRenew construction.



The charts below further depict the funding sources and budgeted expenses for FY2024, again highlighting the significant activity related to debt financing and capital project construction associated with RiverRenew.

Figure 4.1. Consolidated Enterprise Revenues & Expenses for FY2024







# Section 5 Determining Rates, Charges and Revenues

For more than eighteen years, AlexRenew has employed rate modeling to analyze, evaluate, and implement an annual and long-term fee structure to support the financial obligations of the enterprise. AlexRenew has engaged an independent, third-party consultant to develop and monitor a rate model designed specifically for AlexRenew. This model is used to manage revenue performance in the current year and to forecast revenue requirements, based on anticipated operating and capital costs, each year over a 10-year time horizon.

In addition to rate modeling, the AlexRenew Board of Directors (AlexRenew Board) has adopted a strong Financial Policy (see Appendix A) to guide the approach to setting rates and maintaining a sustainable financial position. These policies target key financial metrics, represent best practices, and ensure AlexRenew maintains cost-efficient operations while delivering superior public services for AlexRenew's customers and community.

# **5.1** The Rate Modeling Process

Annually, upon completion and acceptance of AlexRenew's audited financial statements, and more frequently as necessary, rate consultants review and update the AlexRenew rate model. This process, and the model, is heavily data-driven and uses historical and projected data comprised of billing statistics, historical financial data, the current budget, and capital plan forecasts. The rate consultants perform comprehensive due diligence exercises to validate all information provided by AlexRenew and obtained from other relevant sources. Once validation is complete, the rate consultants review their findings with AlexRenew leadership to discuss observed historical trends, how they compare to prior forecasts, what the current projections are, and whether the consultants should adjust for known conditions, such as a contingency.

The resultant revenues, and assumptions of additional debt and capital funding, are evaluated relative to AlexRenew's annual cash flow requirements and likely financial position at year-end. This iterative process allows AlexRenew and its rate consultants to examine how subtle changes to rates or assumptions today have the potential to materially influence financial position across the forecast. It also allows for sensitivity analysis and the ability to examine AlexRenew's financial profile under various hypothetical scenarios, which is instructive to management and provides a stronger basis for recommending the timing and magnitude of potential rate adjustments.

As a single, dominant revenue source that accounts for over 80% of operating revenues, the Wastewater Treatment Charges are critical to the funding of current operations and long-term financial viability. As a result, it is imperative to combine a thorough understanding of the rate modeling process, strict adherence to the terms of the Indenture, faithfulness to AlexRenew's Financial Policies, and the needs of the community when establishing rates and charges.

# 5.2 Revenue Growth Assumptions

AlexRenew has historically modeled growth in Wastewater Treatment Charges of approximately 0.50% - 2.00% and Fairfax County Operating Expense Charges of approximately 1.00% - 3.00% when determining rates and revenues over the forecast period.

#### **5.3** Expenditure Growth Assumptions

AlexRenew has historically used CPI to evaluate costs over the forecast period and has commonly assumed an inflation range of 2.0% to 3.5%.

# 5.4 Revenue Forecast Assumptions

Starting in FY2020, AlexRenew began implementing a multi-year phased rate increase initiative, primarily to fund capital expenditures including the RiverRenew program. The revenue assumptions included in this budget includes annual rate increases that are proposed for FY2024 and FY2025, as further described on the following page.



# 5.5 Rates and Charges

The following schedule details the monthly rates and charges for all individually metered residential customers and commercial customers discharging sewage to and/or requiring wastewater treatment service from AlexRenew. Commercial wastewater customers include all commercial, industrial, government and other public agencies, master-metered residential, and all other accounts or customers not otherwise classified as individually metered residential customers.

A wastewater customer's monthly bill for wastewater interception, treatment and discharge services is based on the sum of their: (1) base charge and (2) wastewater treatment charge, as determined by water meter readings conducted by Virginia American Water, at the customer premise. The base charge serves as the minimum monthly bill for sewer service for all customers served by AlexRenew.

The AlexRenew Board approved rate adjustments in 2019 and 2021, each for two-year periods to fund the RiverRenew program. New rates went into effect on July 1, 2019 for FY2020, July 1, 2020 for FY2021, July 1, 2021 for FY2022, and on July 1, 2022 for FY2023. AlexRenew is proposing rate a 5.4% for FY2024 and 5.1% for FY2025. These proposed rates are projected to increase the average bill by approximately \$2.72/month in each year (based on 4,000 gallons monthly usage). Based on current projections, these rate adjustments will allow AlexRenew to maintain its fiscal profile while funding the budget and capital program herein. The chart below details the current FY2023 rate structure and the proposed rate structures for FY2024 and FY2025.

Table 5.5.1. Proposed FY2024 and FY2025 Rate Adjustments to Base Charges

Charge per account based on meter size at the customer premise.

Description	Meter Size	Current (Effective July 1, 2022) Monthly	Proposed (Effective July 1, 2023) Monthly	Proposed (Effective July 1, 2024) Monthly
Residential Base Charge	All Meters	\$13.14	\$13.85	\$14.57
Commercial Base Charge	5/8"	\$39.42	\$41.55	\$43.68
	3/4"	\$39.42	\$41.55	\$43.68
	1"	\$98.55	\$103.87	\$109.19
	1-1/2"	\$197.10	\$207.74	\$218.38
	2"	\$315.36	\$332.39	\$349.41
	3"	\$591.30	\$623.23	\$655.14
	4"	\$985.50	\$1,038.72	\$1,091.90
	6"	\$1,971.00	\$2,077.43	\$2,183.80
	8"	\$3,153.60	\$3,323.89	\$3,494.08
Residential Customer Activation Fee		\$15.00	\$15.00	\$15.00

Table 5.5.2. Proposed FY2024 and FY2025 Rate Adjustments to Wastewater Treatment Charges

Charge per account based on water consumption as measured by VAW from meter at customer premise.

Description	Meter Size	Current (Effective July 1, 2022) Monthly	Proposed (Effective July 1, 2023) Monthly	Proposed (Effective July 1, 2024) Monthly
Individual Meter Residential Wastewater Charge	All Meters	\$9.26	\$9.76	\$10.26
Commercial Wastewater Treatment Charge	All Meters	\$9.26	\$9.76	\$10.26



## Section 6 Revenue Fund Statement

AlexRenew's Indenture establishes nine (9) funds into which monies may be deposited to manage operating and maintenance, non-operating, and capital obligations. The collection and deposit of monies typically occurs monthly at specified times and in specified amounts, and in a prescribed order of priority.

AlexRenew is required to collect and deposit *Revenues*, as defined in the Indenture, in the Revenue Fund and make monthly transfers to each of its actively managed funds. Deposits to the Revenue Fund do not include Fairfax County Improvement, Renewal and Replacement (IRR) payments or Capital Contributions. These dollars are deposited by Fairfax County directly into the Joint Use Facilities Account of the IRR Fund or the Project or General Funds for capital outlay reimbursements, as appropriate.

The schedule below presents adopted and estimated Revenues expected to be received by AlexRenew for the period FY2024 – FY2028, respectively. In addition, planned Revenue transfers to various operating and non-operating Funds are provided to highlight the use or purpose of the funds.

Table 6.1. Revenue Fund Summary

Developed and Transferr to Develope Freed	Adopted	Proposed		Estimated	Estimated	Estimated	Estimated
Revenues and Transfers to Revenue Fund	FY2023	FY2024	VAR %	FY2025	FY2026	FY2027	FY2028
REVENUES							
AlexRenew Wastewater Treatment Charges	\$ 50,922,485	\$ 53,672,299	5.4%	\$ 56,420,321	\$ 59,224,411	\$ 62,138,252	\$ 64,779,128
Fairfax County Operating Expense Charge	11,694,706	12,796,021	9.4%	13,180,088	13,575,680	13,825,488	14,079,640
Total Revenues	\$ 62,617,191	\$ 66,468,320	6.2%	\$ 69,600,409	\$ 72,800,091	\$ 75,963,740	\$ 78,858,768
TRANSFERS							
Transfer to Operating Fund <sup>1</sup>	\$ 30,770,960	\$ 33,890,180	10.1%	\$ 34,906,886	\$ 35,954,092	\$ 36,673,174	\$ 37,406,638
Transfer to Parity Debt Service Fund	14,649,508	16,358,494	11.7%	19,036,687	21,257,774	21,725,453	22,133,401
Transfer to IRR Fund - Joint Use Facilities Accou	2,410,801	2,581,224	7.1%	2,704,353	3,545,302	4,288,525	3,044,086
Transfer to IRR Fund - General Account	689,475	166,000	-75.9%	349,000	166,000	166,000	166,000
Transfer to General Fund	14,096,447	13,472,422	-4.4%	12,603,483	11,876,923	13,110,587	16,108,643
Total Uses	\$ 62,617,191	\$ 66,468,321	6.2%	\$ 69,600,408	\$ 72,800,091	\$ 75,963,740	\$ 78,858,768

<sup>&</sup>lt;sup>1</sup> Includes entire Fairfax County Operating Expense Charge



# **Section 7 Fairfax County Contributions**

The following table demonstrates the method by which Fairfax County annual payments and contributions are determined based on the capacity rights Fairfax County currently receives under the Fairfax County Service Agreement. The County currently makes equal monthly Operating Expense Charge installments into the Revenue Fund, equal monthly contributions into the Joint Use Facilities Account of the IRR Fund, and variable monthly capital contributions (formulaic reimbursements based actual capital expenditures) into the Project Fund.

**Table 7.1. Fairfax County Contributions Summary** 

Fairfax County Contributions	Adopted	Proposed		Estimated	Estimated	Estimated	Estimated
Talliax County Contributions	FY2023	FY2024	VAR %	FY2025	FY2026	FY2027	FY2028
Operating Expense Charge:							
Total Estimated Operating Expenses	\$ 30.442.988	\$ 33.023.593	8.5%	\$ 34,014,301	\$ 35,034,730	\$ 35.735.424	\$ 36.450.133
Less Estimated "Alexandria Only" Expenses	(4,414,233)	(4,546,660)	3.0%	(4,683,060)	(4,823,552)	(4,968,258)	(5,117,306
Net Estimated Joint Operating Expenses	\$ 26,028,755	\$ 28,476,933	9.4%	\$ 29,331,241	\$ 30,211,178	\$ 30,767,166	\$ 31,332,827
Not Estimated Joint Operating Expenses	φ 20,026,733	\$ 20,470,933	3.470	\$ 29,551,241	\$ 30,211,178	\$ 30,707,100	Ψ 31,332,621
Estimated Fairfax County Net Flow	45.0%	45.0%		45.0%	45.0%	45.0%	45.09
Estimated Fairfaix County Operating Expense Charge	11,712,940	12,814,620	9.4%	13,199,058	13,595,030	13,845,225	14,099,772
Less Alexandria Only Flow Charge	(18,234)	(18,599)	2.0%	(18,971)	(19,350)	(19,737)	(20,132
Estimated Fairfax County Operating Expense	(10,234)	(10,399)	2.0%	(10,971)	(19,330)	(19,737)	(20,132
Charge	\$ 11,694,706	\$ 12,796,021	9.4%	\$ 13,180,088	\$ 13,575,680	\$ 13,825,488	\$ 14,079,640
IRR Fund - Joint Account Contribution:							
Estimated Joint Use Plant Investment	\$ 841,231,254	\$ 900,699,169	7.1%	\$ 943,664,099	\$ 1,004,641,248	\$ 1,036,838,184	\$ 1,062,211,441
Estimated Joint Use IRR Funding Percentage	0.7%	0.7%	0.0%	0.7%	0.7%	0.7%	0.79
Additional Transfers	\$ -				\$ 1,627,263	\$ 3,217,280	
Estimated Joint Use IRR Investment	\$ 5,888,619	\$ 6,304,894	7.1%	\$ 6,605,649	\$ 8,659,752	\$ 10,475,147	\$ 7,435,480
Investment Allocation at 60%	\$ 5,476,416	\$ 5,863,552	7.1%	\$ 6,143,253	\$ 8,053,569	\$ 9,741,887	\$ 6,914,996
Investment Allocation at 49%	353,317	378,294	7.1%	396,339	519,585	628.509	446,129
Investment Allocation at 32%	58,886	63,049	7.1%	66,056	86,598	104,751	74,355
Total IRR - Joint Account Investment	\$ 5,888,619	\$ 6,304,894	7.1%	\$ 6,605,649	\$ 8,659,752	\$ 10,475,147	\$ 7,435,480
	<b>\$</b> 0,000,010	÷ 0,001,001	11270	<b>\$</b> 0,000,010	<b>\$</b> 0,000,102	¥ 10,110,111	+ 1,100,100
Fairfax County Allocation at 60%	\$ 3,285,850	\$ 3,518,131	7.1%	\$ 3,685,952	\$ 4,832,142	\$ 5,845,132	\$ 4,148,998
Fairfax County Allocation at 49%	173,125	185,364	7.1%	194,206	254,597	307,969	218,603
Fairfax County Allocation at 32%	18,844	20,176	7.1%	21,138	27,711	33,520	23,794
Total Fairfax County IRR - Joint Account	,			,	,		,
Contribution	3,477,819	3,723,671	7.1%	3,901,296	5,114,449	6,186,622	4,391,395
AlexRenew Joint IRR Contribution	2,410,801	2,581,224	7.1%	2,704,353	3,545,302	4,288,525	3,044,086
Capital Project Contribution - Joint Use							
Facilities:							
Estimated Joint Capital Improvements at 60%/40%	\$ 37,150,225	\$ 29,182,521	-21.4%	\$ 39,793,680	\$ 57,393,080	\$ 64.526.615	56,985,519
Fairfax County Allocation at 60%	22,290,135	17,509,513	-21.4%	23,876,208	34,435,848	38,715,969	34,191,311
runtax sounty / modulon at 50%	22,200,100	11,000,010	21.470	20,010,200	04,400,040	00,110,000	04,101,011
Estimated Joint Capital Improvements at 49%/51%	650,000	2,000,000	207.7%	2,500,000	1,200,000	300,000	300,000
Fairfax County Allocation at 49%	318,500	980,000	207.7%	1,225,000	588,000	147,000	147,000
Estimated Joint Capital Improvements RiverRenew	57,800,000	92,540,093	60.1%	64,083,402	8,379,997	_	_
Fairfax County Allocation <sup>1</sup>	8,091,252	14,206,617	75.6%	9,988,276	745,429	-	-
Estimated Joint Capital Improvements at 32%/68%	-	-	0.0%		300,000	-	-
Fairfax County Allocation at 32%	-	-	0.0%		96,000	-	-
Total Fairfax County Capital Contribution	30,699,887	32,696,130	6.5%	35,089,484	35,865,276	38,715,969	34,191,311
Total Fairfax County Contributions	\$ 45,872,411	\$ 49,215,821	7.3%	\$ 52,170,867	\$ 54,555,406	\$ 58,728,078	\$ 52,662,346



# **Section 8 Operating Fund Statement**

**Table 8.1. Operating Fund Summary** 

Operating Expenses Categories	Adopted	Proposed	VAR %	Estimated	Estimated	Estimated	Estimated
	FY2023	FY2024		FY2025	FY2026	FY2027	FY2028
REVENUES							
Transfer from Revenue Fund	\$ 30,770,960	\$ 33,890,180	10.1%	\$ 34,906,886	\$ 35,954,092	\$ 36,673,174	\$ 37,406,638
Interest Income	10,000	10,000	0.0%	10,000	10,000	10,000	10,000
Total	\$ 30,780,960	\$ 33,900,180	10.1%	\$ 34,916,886	\$ 35,964,092	\$ 36,683,174	\$ 37,416,638
EXPENSES							
Personnel	\$ 13,859,176	\$ 16,094,350	16.1%	\$ 16,577,181	\$ 17,074,496	\$ 17,415,986	\$ 17,764,306
Utlities	3,577,585	4,238,000	18.5%	4,365,140	4,496,094	4,586,016	4,677,736
Chemicals	2,524,150	3,347,500	32.6%	3,447,925	3,551,363	3,622,390	3,694,838
Operation Maintenance	1,138,198	1,145,250	0.6%	1,179,607	1,214,996	1,239,296	1,264,081
Arlington Sewage Disposal	1,359,893	1,528,443	12.4%	1,574,296	1,621,525	1,653,956	1,687,035
Sludge Disposal	1,117,930	1,298,000	16.1%	1,336,940	1,377,048	1,404,589	1,432,681
General, Admin, Cust. Service and Other	6,866,056	5,372,050	-21.8%	5,533,212	5,699,208	5,813,192	5,929,456
Total	\$ 30,442,988	\$ 33,023,593	8.5%	\$ 34,014,301	\$ 35,034,730	\$ 35,735,424	\$ 36,450,133
Excess (Deficiency) <sup>1</sup>	\$ 337,972	\$ 876.587		\$ 902,585	\$ 929,362	\$ 947,750	\$ 966,505
Execus (Beneficiney)	Ψ 331,312	φ 070,007		Ψ 302,000	Ψ 323,302	Ψ 541,100	φ 300,000
FUND BALANCE - Beginning	\$ 4,666,354	\$ 5,004,326		\$ 5,880,913	\$ 6,783,498	\$ 7,712,860	\$ 8,660,610
FUND BALANCE - Ending 1	\$ 5,004,326	\$ 5,880,913		\$ 6,783,498	\$ 7,712,860	\$ 8,660,610	\$ 9,627,115

<sup>&</sup>lt;sup>1</sup> Operating Reserve Requirement of 60 days cash



# **Section 9 Personnel**

AlexRenew continues to invest in its workforce to attract, retain and continuously develop top tier water sector professionals. \$16.1 million (48.7%) of AlexRenew's budgeted operating expenditures are utilized for personnel expenses, consisting of salaries and benefits. Salaries are provided for full and part time employees, while fringe benefits for qualifying employees include healthcare, retirement, social security, short and long-term disability, personal protective gear and other competitive benefits. Paid time off is provided at a rate based on years of service.

Table 9.1. Personnel Budget Summarv

Personnel Bud	lget
Salaries	\$12,174,000
Benefits	\$3,920,350
Total Personnel Budget	\$16,094,350

Operating Budget					
Personnel Budget \$16,094,350					
Non-Personnel Budget	\$16,929,243				
Total Operating Budget	\$33,023,593				

Other personnel and compensation highlights from the FY2024 Budget include:

- In keeping with AlexRenew's Board-enacted compensation philosophy, AlexRenew completed a compensation study in March 2022 to benchmark positions and determine the competitive posture of AlexRenew's compensation packages. AlexRenew has 14 general salary grades. The results of the compensation study led to adjustments in salary bands and positions, which have been incorporated into the FY2024 budget. Employees are eligible for performance-based merit pay increases ranging from 2.0 to 5.0% of salary.
- In September 2022, AlexRenew received the employee medical insurance renewal rates from United Healthcare. Based on multiple factors, our renewal rate was zero percent. AlexRenew will continue to offer only one medical plan option, High Deductible with a Health Savings Account. AlexRenew pays 85% for employee-only premiums and 84% of dependent coverage.
- AlexRenew continues to offer a benefits program that balances quality and affordability and includes broad offerings such as the Employee Assistance Program, short and long term disability, family care & tutoring services through Care@Work, legal and identity theft support, and a robust Employee Wellness Incentive Program that encourages participation in wellness program activities, events, and challenges.
- A total of 1,000 hours of professional development training are planned for AlexRenew employees during FY2024, reflecting investment in the of AlexRenew team members.

#### 9.1 Retirement Benefit

Budgeted funds for staff retirement are the contributions AlexRenew pays into the Virginia Retirement System (VRS). VRS administers pension plans and other benefits for Virginia's covered public sector employees and updates the employer contribution every other even calendar year. AlexRenew's contribution to VRS increased from 6.44% to 8.19% in July 2022 through June 2024.

Full-time, regular employees hired since January 1, 2014 have been placed into the VRS Hybrid plan unless they are already participating in VRS from previous employment. The VRS Hybrid plan does not offer disability benefits as part of its core provisions. VRS has offered the VLDP (Virginia Local Disability Plan) for jurisdictions who do not elect to opt out. AlexRenew has opted out of the VLDP Plan and provides a comparable disability plan.

AlexRenew currently has 18 employees in the VRS Plan 1 retirement plan, which allowed enrollment before July 1, 2010. AlexRenew has 6 employees in the VRS 2 retirement plan, which was available between July 1, 2010 and December 31, 2013. 77 employees are enrolled in the VRS Hybrid plan, which started on January 1, 2014 and is still in effect.



# 9.2 Other Post-Employment Benefits (OPEB)

OPEB funding supports retiree healthcare benefits. The FY2024 budget provides for approximately \$150,000 in OPEB funding. AlexRenew currently has 5 retirees enrolled in the retire medical benefit.

# 9.3 Workforce by Full Time Equivalent (FTE)

As shown below by Department, the FY2024 budget includes an increase in headcount compared to the FY2023 Approved Budget.

Table 9.3.1. Headcount Summary

Department	FY2023 Approved	FY2024 Proposed	FTE Impact
Executive	4.0	3.0	-1.0
Finance	11.0	8.0	-3.0
Strategy & Policy	5.0	5.0	0.0
Laboratory	7.0	7.5	0.5
Communications	5.0	6.0	2.0
Operations & Maintenance	70.0	73.0	3.0
Engineering & Planning	8.0	4.0	-4.0
Information Systems	9.0	10.0	1.0
Human Resources	3.5	6.0	2.5
Total	122.5	124.5	2.0

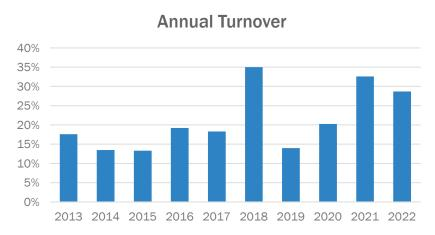
# 9.4 Equity in the Workplace

AlexRenew is committed to fostering, promoting, and preserving a culture of diversity and inclusion throughout the workplace. To support this commitment, our current diversity and inclusion initiatives extend to our practices and policies on recruitment and selection; compensation and benefits; professional development and training; and the ongoing development of a work environment built on the premise of gender and diversity equity.

#### 9.5 Workforce Impacts

AlexRenew saw continued workforce impacts due to pandemic related stresses as employees made life decisions affecting their tenure at AlexRenew. AlexRenew continues to utilize the apprentice program for succession development for its trades.

Figure 9.5.1. Annual Turnover

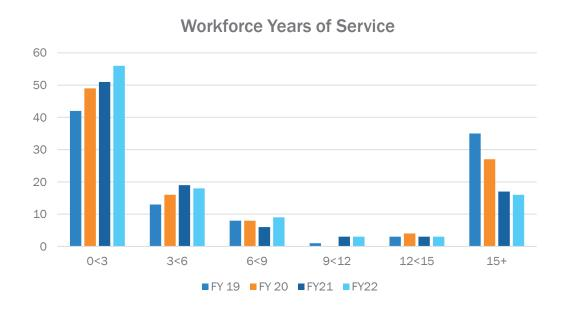




# **9.6** Years of Service

Eighty percent (80%) of the current workforce has been employed with AlexRenew for ten years or less while twenty-percent (20%) have worked for AlexRenew for more than 10 years. The average years of service is currently six and a half (6.5) years.

Figure 9.6.1. Workforce Years of Service Overview





# **Section 10 Parity Debt Service Fund Statement**

The Parity Debt Service Fund includes the amounts due in FY2024 to pay principal and interest on outstanding and projected AlexRenew debt. To date, AlexRenew has borrowed from the Virginia Clean Water Revolving Loan Fund (CWRLF) and Virginia Pooled Financing Program (VPFP) through the Virginia Resources Authority (VRA) as well as through the federal Water Infrastructure Financing and Innovation Act (WIFIA) loan program. Within the context of the Indenture, capital funding in this manner is deemed parity debt.

Table 10.1. Parity Debt Service Fund Summary

Parity Debt Service Fund	Adopted	Proposed	Estimated	Estimated	Estimated	Estimated
	FY2023	FY2024	FY2025	FY2026	FY2027	FY2028
REVENUES						
Beginning Balance	\$ 0	\$ 0	\$ (0)	\$ (0)	\$ 0	\$ (0)
Transfer from Revenue Fund	14,649,508	16,358,494	19,036,687	21,257,774	21,725,453	22,133,401
Interest Income	90,000	90,000	90,000	90,000	90,000	90,000
Total Revenue	14,739,508	16,448,494	19,126,687	21,347,774	21,815,453	22,223,401
EXPENDITURES						
VRA BOND SERIES OOB INTEREST	\$ 77,464	\$ -	\$ -	\$ -	\$ -	\$ -
VRA BOND SERIES OOB PRINCIPAL	4,024,113	_	_	_	_	_
VRA BOND SERIES 04 INTEREST	31,609	17,646	3,543	_	_	_
VRA BOND SERIES 04 PRINCIPAL	1,392,803	1,406,766	708,669	_	_	_
VRA BOND SERIES 06 INTEREST	39,187	30,038	20,798	12,979	5,589	_
VRA BOND SERIES 06 PRINCIPAL	912,620	921,769	830,185	737,180	744,570	-
VRA BOND SERIES 09 INTEREST	175,299	152,554	129,186	105,178	80,512	55,171
VRA BOND SERIES 09 PRINCIPAL	830,578	853,324	876,692	900,700	925,366	950,707
VRA BOND SERIES 11 INTEREST	120,332	110,856	101,157	91,277	81,063	70,659
VRA BOND SERIES 11 PRINCIPAL	400,877	410,353	420,053	429,982	440,146	450,550
VRA BOND SERIES 14A INTEREST	112,361	104,513	96,566	88,520	80,373	72,123
VRA BOND SERIES 14A PRINCIPAL	625,910	633,758	641,705	649,751	657,899	666,148
VRA BOND SERIES 14B INTEREST	20,857	19,333	17,792	16,231	14,652	13,054
VRA BOND SERIES 14B PRINCIPAL	126,567	128,117	128,859	130,410	132,771	134,369
VRA BOND SERIES 14C INTEREST	841,625	827,019	811,772	795,756	775,714	742,148
VRA BOND SERIES 14C PRINCIPAL	280,000	290,000	305,000	320,000	490,000	900,000
VRA BOND SERIES 17A INTEREST	892,772	862,534	830,759	797,319	762,084.00	730,334
VRA BOND SERIES 17A PRINCIPAL	575,000	605,000	635,000	670,000	705,000.00	735,000
VRA BOND SERIES 19 INTEREST	114,070	112,970	111,870	110,220	107,470	106,370
VRA BOND SERIES 19 PRINCIPAL	100,000	100,000	100,000	300,000	100,000	100,000
VRA BOND SERIES 21 INTEREST	3,045,463	3,597,117	8,867,258	2,293,042	2,204,806	2,115,375
VRA BOND SERIES 21 PRINCIPAL	-	5,264,825	2,442,336	6,514,011	6,602,247	6,691,678
WIFIA BOND SERIES 21 INTEREST	-	-	1,047,488	6,284,926	6,281,155	6,263,348
WIFIA BOND SERIES 21 PRINCIPAL	-	-	-	100,291	624,035	1,426,366
TOTAL EXPENSES	\$ 14,739,509	\$ 16,448,494	\$ 19,126,687	\$ 21,347,774	\$ 21,815,453	\$ 22,223,401
Total Interest	5,471,040	5,834,582	12,038,188	10,595,449	10,393,419	10,168,583
Total Principal	9,268,468	10,613,912	7,088,499	10,595,449	11,422,034	12,054,819



# **Section 11 IRR Fund Statement - Joint Use Facilities Account**

The Improvement, Renewal, & Replacement (IRR) Fund – Joint Use Facilities Account funds the project costs associated with the upgrade of infrastructure and equipment for the portions of the facility used jointly by the City and Fairfax County.

As noted in the accompanying schedule, contributions to the Joint Use Facilities Account are made annually by both AlexRenew and Fairfax County in a combined amount equal to 0.7% of AlexRenew's estimated joint capital asset value for FY2024. Fairfax County's portion of the total contribution is also based on the allocation percentages detailed on page 13 and affirmed in the Agreement.

Planned spending in the IRR program is expected to increase in the upcoming FY2024 to provide funding for improvements in broad, treatment-process-based categories (e.g., preliminary/primary, secondary, solids, tertiary) and plantwide upgrades to safety, security, and IT.

Table 11.1. IRR Fund – Joint Use Facilities Account Summary

IRR Fund - Joint Use Facilities Account	Adopted	Proposed		I	Estimated	E	Estimated	1	Estimated	E	stimated
IRR Fund - Joint Ose Facilities Account	FY2023	FY2024	VAR %		FY2025		FY2026		FY2027		FY2028
REVENUES											
Revenue Fund Transfer	\$ 2,410,801	\$ 2,581,224	7.1%	\$	2,704,353	\$	3,545,302	\$	4,288,525	\$	3,044,086
Fairfax County Contribution	3,477,819	3,723,671	7.1%		3,901,296		5,114,449		6,186,622		4,391,395
Total Revenues	\$ 5,888,619	\$ 6,304,894	7.1%	\$	6,605,649	\$	8,659,752	\$	10,475,147	\$	7,435,480
EXPENSES											
Campus Wide Projects	\$ 1,178,756	\$ 2,400,000	103.6%	\$	2,400,000	\$	3,000,000	\$	5,531,699	\$	734,516
Collection System Projects	15,000	\$ 15,000	0.0%	\$	15,000	\$	15,000	\$	15,000	\$	15,000
Information Technology Projects	3,300,000	\$ 300,000	-90.9%	\$	300,000	\$	300,000	\$	300,000	\$	300,000
Compliance Laboratory	45,500	\$ 50,000	9.9%	\$	10,000	\$	10,000	\$	10,000	\$	10,000
Preliminary / Primary Infrastructure	80,800	\$ 85,648	6.0%	\$	86,504	\$	87,370	\$	34,948	\$	35,297
Secondary Infrastructure	1,737,099	\$ 2,000,000	15.1%	\$	1,000,000	\$	1,500,000	\$	1,500,000	\$	1,500,000
Solids Infrastructure	1,000,000	\$ 1,000,000	0.0%	\$	1,000,000	\$	1,000,000	\$	1,000,000	\$	1,000,000
Tertiary Infrastructure	2,240,700	\$ 2,252,100	0.5%	\$	1,763,900	\$	1,776,000	\$	683,500	\$	696,400
Warehouse and Inventory Upgrades	150,000	\$ -	-100.0%	\$	-	\$	-	\$	-	\$	-
West Campus Projects	-	\$ 1,000,000	100.0%	\$	750,000	\$	750,000	\$	750,000	\$	750,000
UV System Rehabilitation	225,000	\$ -	0.0%	\$	-	\$	-	\$	500,000	\$	1,000,000
Safety and Security	355,000	\$ 1,050,000	195.8%	\$	1,030,000	\$	1,030,000	\$	50,000	\$	50,000
Building Exteriors	-	\$ 500,000	100.0%	\$	100,000	\$	100,000	\$	100,000	\$	100,000
Joint IRR Expenses	\$ 10,327,856	\$ 10,652,748	0.0%	\$	8,455,404	\$	9,568,370	\$	10,475,147	\$	6,191,213
Excess (Deficiency)	\$ (4,439,237)	\$ (4,347,854)		\$	(1,849,755)	\$	(908,618)	\$	-	\$	1,244,267
FUND BALANCE - Beginning	\$ 11,545,464	\$ 7,106,227		\$	2,758,373	\$	908,618	\$	-	\$	-
FUND BALANCE - Ending	\$ 7,106,227	\$ 2,758,373		\$	908,618	\$	-	\$	-	\$	1,244,267



# **Section 12 IRR Fund Statement - General Account**

The Improvement, Renewal & Replacement (IRR) Fund – General Account funds the project costs associated with the upgrade of infrastructure and equipment for the portions of the facility used for the benefit of the City only.

Contributions to the General Account are made annually for projects AlexRenew determines are necessary to maintain the safe and effective operation for collection system and Alex-only campus needs.

Table 12.1. IRR Fund - General Account Summary

IRR Fund - General Account	Adopted	Proposed	VAR %	Estimated	Estimated	Estimated	Estimated
ikk Fund - General Account	FY2023	FY2024	VAR %	FY2025	FY2026	FY2027	FY2028
Revenues							
Revenue Fund Transfer	\$ 689,475	\$ 166,000		\$ 166,000	\$ 166,000	\$ 166,000	\$ 166,000
Total Revenue	\$ 689,475	\$ 166,000	-75.9%	\$ 166,000	\$ 166,000	\$ 166,000	\$ 166,000
Expenses							
Billing and Customer Information System	\$ 523,475	\$0	-100.0%	\$0	\$0	\$0	\$0
Campus Wide Projects	22,000	\$22,000	0.0%	\$22,000	\$22,000	\$22,000	\$22,000
Collection System Projects	144,000	\$144,000	0.0%	\$144,000	\$144,000	\$144,000	\$144,000
Total Expenses	\$ 689,475	\$ 166,000	-75.9%	\$ 166,000	\$ 166,000	\$ 166,000	\$ 166,000



# **Section 13 General Fund Statement**

The General Fund is the repository of funds remaining after deposits to all other Funds are made and may be used for any lawful purpose of AlexRenew. AlexRenew uses the General Fund to finance City-only capital improvements, contribute PAYGO (cash) funding to the Joint capital program, manage unanticipated expenditures, and maintain sufficient reserves to promote ongoing financial strength.

The General Fund balance is projected to increase to \$3.4 million through FY2024, with a projected balance of over \$34.7 million.

Table 13.1. General Fund Summary

General Fund	Adopted	Proposed	VAD 0/	Estimated	Estimated	Estimated	Estimated
	FY2023	FY2024	VAR %	FY2025	FY2026	FY2027	FY2028
REVENUES							
Revenue Fund Transfer	\$ 14,096,447	\$ 13,472,422	-4%	\$ 12,786,483	\$ 11,876,923	\$ 13,110,587	\$ 16,108,643
Interest Income	15,000	15,000	0%	15,000	15,000	15,000	15,000
Total Revenues	\$ 14,111,447	\$ 13,487,422	-4.4%	\$ 12,801,483	\$ 11,891,923	\$ 13,125,587	\$ 16,123,643
EXPENSES							
Alex-only General Capital Expenses	\$ 3,481,290	\$ 8,183,100	135.1%	\$ 10,236,790	\$ 8,862,700	\$ 21,182,600	\$ 29,262,600
Transfer to Joint CIP Project Fund	11,886,206	1,887,098	-84.1%	1,725,000	0	0	0
Total Expenses	\$ 15,367,496	\$ 10,070,198	-34.5%	\$ 11,961,790	\$ 8,862,700	\$ 21,182,600	\$ 29,262,600
Fund Balance Increase (Decrease)	\$ (1,256,049	\$ 3,417,225		\$ 839,693	\$ 3,029,223	\$ (8,057,013)	\$ (13,138,957)
Fund Balance - Beginning	\$ 42,250,354	\$ 36,964,336		\$ 40,381,560	\$ 40,381,560	\$ 41,221,253	\$ 43,410,783
Fund Balance - Ending	\$ 40,994,305	\$ 40,381,560		\$ 41,221,253	\$ 43,410,783	\$ 33,164,241	\$ 30,271,826
General Reserve sub-Fund <sup>1</sup>	\$ (5,004,327	\$ (5,591,392)		\$ (5,759,134)	\$ (5,759,134)	\$ (5,874,316)	\$ (5,991,803)
Available Balance	\$ 35,989,978	\$ 34,790,168	-3.3%	\$ 35,462,120	\$ 37,651,649	\$ 27,289,924	\$ 24,280,023

<sup>&</sup>lt;sup>1</sup> Additional Operating Reserve Requirement of 60 days cash per Board-approved Financial Policies



# **Section 14 Capital Improvement Program**

AlexRenew manages its capital projects for both Joint Use and City only infrastructure and equipment through its Capital Improvement Program (CIP). The CIP is summarized in the 10-year plan and is a key element in planning for and managing to future regulatory compliance through large-scale capital investments.

The 10-year plan is an important tool used to formulate future project financing plans, maximize federal and state grant opportunities, proactively plan for the replacement or reconstruction of essential assets nearing the end of their service life, and schedule and coordinate the execution of multiple projects to minimize operational impact. The FY2024 – FY2033 CIP includes project cost assumptions for all capital projects, including the RiverRenew program, as well as the Improvement, Renewal, and Replacement program.

While the CIP provides a long-term roadmap for planned capital expenditures, AlexRenew retains the ability to defer projects if needed, and may elect to defer certain new capital projects, depending on revenue performance throughout the fiscal year.

## 14.1 Definition of Capital Projects

A capital project involves expenditures to construct or acquire assets of a relatively permanent nature such as property, plant, and equipment with a useful life that exceeds approximately two years.

# 14.2 CIP Funding

Potential funding sources for CIP projects include loans from the Virginia Department of Environmental Quality (VA DEQ), Clean Water Revolving Loan Fund (CWRLF), Virginia Pooled Financing Program (VPFP), Commonwealth of Virginia Grant programs, Water Infrastructure Finance and Innovation Act (WIFIA) loans, revenue bond issues, bank loans and lines of credit, grants, and AlexRenew cash and reserves, also called pay-as-you-go (PAYGO) funds. To comply with its Board-adopted Financial Policies, AlexRenew funds at least 15% of the annual CIP with PAYGO funds.

#### 14.3 Alex-Only CIP

Capital projects that are the responsibility of AlexRenew only are funded from General Fund resources and/or using various financing instruments. Costs associated with the Alex-only CIP are detailed below.

#### 14.4 Joint-Use CIP

Capital projects for which AlexRenew and Fairfax County share joint responsibility are funded pay-as-you-go from General Fund resources and/or using various financing instruments. Costs associated with the Joint Use Facilities CIP are detailed below.

# 14.5 Capital Budget Overview

AlexRenew is proposing a FY2024 capital budget of \$211.7 million and a total 10-year capital budget of \$842.5 million. Based on current project spending projections, the capital spend in FY2024 is expected to be higher than the year prior primarily due the RiverRenew Program.

## In addition to RiverRenew, highlights of the FY2024 CIP include:

- Funding for City-only projects such as planning and design of the Commonwealth Interceptor Upgrade project
- Continued funding for ongoing Joint CIP projects such as Preliminary/Primary System Upgrades, Tertiary Filter Repairs, and Solids Master Planning work
- Funding for CIP projects that grew out of IRR work related to the Preliminary Settling Tanks and Secondary Settling Tanks



Highlights of the 10-year plan include:

- Continued funding for the RiverRenew Tunnel Project through 2025
- Continued funding for Preliminary/Primary System Upgrades through 2029
- Increased investments for IT systems and infrastructure and care of existing digital assets
- Funding for future Solids Management projects to come from master planning initiative through 2033
- Funding for the Commonwealth Interceptors Upgrade project
- Funding for future rehabilitation projects on Holmes Run Trunk Sewer and Potomac Interceptor
- Continued capital contributions to Arlington County
- Contingency based on overall capital spend

The graph below illustrates the planned capital spending over the 10-year period including the significant increase in capital spend for RiverRenew through 2025.

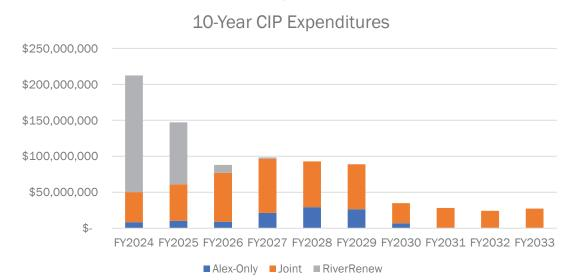


Figure 14.5.1. Draft Proposed CIP Expenditures – 10-year Forecast

The specific funding sources for the CIP include PAYGO (cash contributions from AlexRenew's operations and reserves), capital contributions from Fairfax County (which are determined according to negotiated percentages for the relevant project), and debt or grant funding. Per AlexRenew's Financial Policies, at least 15% of the CIP is funded from PAYGO each fiscal year.

Expected debt and grant funding sources include proceeds from four existing AlexRenew loans – its Series 2017 and Series 2021 Bonds issued through the CWRLF and the Series 2021 WIFIA loan. Additional details on the loans can be found under the detailed Parity Debt Service Fund statement.

The graph on the following page illustrates the planned capital funding sources over the 10-year period including the continued significant debt financing to be utilized to fund the high level of ongoing RiverRenew construction.

The CIP and related funding strategies comply with all relevant AlexRenew financial policies including the required 15% PAYGO funding requirement and sufficient projected net revenues to produce coverage of debt service requirements in excess of the 1.5x policy minimum.

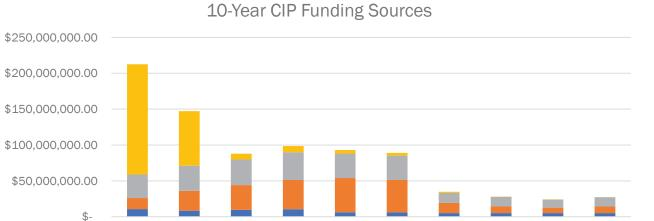
■ Joint IRR Fund



Existing Debt/Grant Funding

Figure 14.5.2. Draft Proposed CIP Expenditures – 10-year Forecast

■ PAYGO/Future Debt



FY2024 FY2025 FY2026 FY2027 FY2028 FY2029 FY2030 FY2031 FY2032 FY2033

■ Fairfax Capital Contributions

The pages to follow provide additional detail on the specific funding levels for each project over each of the next ten fiscal years, as well as a project sheet for each major project detailing the project's description, justification, benefits, milestones, useful life, and impact to the community.



Table 14.5.1. FY2024 10-year Capital Improvement Program – Summary of Estimated Expenditures and Funding Sources

rable 14.5.1. F12024 10-year Capita	i iiiiprove	ment Pro	graiii -	Sullillary	OI ESUIII	ateu Expe	iiuitui es a	allu Fullul	ing Source	55		
Summary of Estimated Expenditures	Adopted FY2023	Proposed FY2024	Estimated FY2025	Estimated FY2026	Estimated FY2027	Estimated FY2028	Estimated FY2029	Estimated FY2030	Estimated FY2031	Estimated FY2032	Estimated FY2033	10-year Total
IRR Program												
Alex-only IRR	\$ 0.69	\$ 0.17	\$ 0.17	\$ 0.17	\$ 0.17	\$ 0.17	\$ 0.17	\$ 0.17	\$ 0.17	\$ 0.17	\$ 0.17	\$ 1.66
Joint IRR	\$ 10.33	\$ 10.65	\$ 8.46	\$ 9.57	\$ 10.48	\$ 6.19	\$ 5.95	\$ 5.10	\$ 5.12	\$ 5.00	\$ 5.04	\$ 71.55
IRR Program Subtotal	\$ 6.76	\$ 10.82	\$ 8.62	\$ 9.73	\$ 10.64	\$ 6.36	\$ 6.12	\$ 5.26	\$ 5.28	\$ 5.17	\$ 5.21	\$ 73.21
General CIP												
Alex-only Capital Improvement Projects	\$ 3.48	\$ 8.18	\$ 10.24	\$ 8.86	\$ 21.18	\$ 29.26	\$ 26.26	\$ 6.59	\$ 0.38	\$ 0.38	\$ 0.38	\$111.71
Joint Capital Improvement Projects	\$ 37.80	\$ 31.18	\$ 42.29	\$ 58.59	\$ 64.83	\$ 57.29	\$ 56.53	\$ 22.93	\$ 22.51	\$ 18.62	\$ 21.79	\$396.56
General CIP Subtotal		\$ 39.37	\$ 52.53	\$ 67.46	\$ 86.01	\$ 86.55	\$ 82.79	\$ 29.52	\$ 22.89	\$ 19.00	\$ 22.17	\$508.27
RiverRenew Program												
RiverRenew Program	\$ 123.60	\$162.28	\$ 86.00	\$ 10.74	\$ 1.95	\$ -	\$ -	\$ -	\$ -	\$ -	\$ -	\$260.98
RiverRenew Subtotal	\$ 123.60	\$162.28	\$ 86.00	\$ 10.74	\$ 1.95	\$ -	\$ -	\$ -	\$ -	\$ -	\$ -	\$260.98
Total CIP Expenditures	\$ 130.36	\$212.46	\$147.16	\$ 87.93	\$ 98.60	\$ 92.91	\$ 88.91	\$ 34.79	\$ 28.17	\$ 24.17	\$ 27.38	\$842.46

Summary of Estimated Funding Sources	Adopted FY2023	Proposed FY2024	Estimated FY2025	Estimated FY2026	Estimated FY2027	Estimated FY2028	Estimated FY2029	Estimated FY2030	Estimated FY2031	Estimated FY2032	Estimated FY2033	10-year Total
												±
Joint IRR Fund	\$ 10.33	\$ 10.65	\$ 8.46	\$ 9.57	\$ 10.48	\$ 6.19	\$ 5.95	\$ 5.10	\$ 5.12	\$ 5.00	\$ 5.04	\$ 71.55
General Fund PAYGO	\$ 16.06	\$ 15.46	\$ 27.60	\$ 34.45	\$ 40.73	\$ 47.71	\$ 45.26	\$ 14.31	\$ 9.05	\$ 7.73	\$ 9.11	\$251.41
Fairfax Capital Contributions	\$ 30.70	\$ 32.70	\$ 35.09	\$ 35.87	\$ 38.72	\$ 34.19	\$ 33.92	\$ 13.76	\$ 13.51	\$ 11.17	\$ 13.07	\$261.98
		\$ -	\$ -	\$ -	\$ -	\$ -	\$ -	\$ -	\$ -	\$ -	\$ -	\$ -
Known Grant Funding	\$ -	\$ 23.87	\$ -	\$ -	\$ -	\$ -	\$ -	\$ -	\$ -	\$ -	\$ -	\$ 23.87
Series 2021 CWRLF Bonds	\$ 72.98	\$ 55.28	\$ -	\$ -	\$ -	\$ -	\$ -	\$ -	\$ -	\$ -	\$ -	\$ 55.28
Series 2021 WIFIA Bonds	\$ 45.83	\$ 74.50	\$ 76.02	\$ 8.05	\$ -	\$ -	\$ -	\$ -	\$ -	\$ -	\$ -	\$158.56
Future Debt	\$ -	\$ -	\$ -	\$ -	\$ 8.68	\$ 4.82	\$ 3.77	\$ 1.62	\$ 0.50	\$ 0.26	\$ 0.15	\$ 19.80
Debt or Grant Funding Subtotal	\$ 118.81	\$153.65	\$ 76.02	\$ 8.05	\$ 8.68	\$ 4.82	\$ 3.77	\$ 1.62	\$ 0.50	\$ 0.26	\$ 0.15	\$257.51
Total Estimated CIP Funding	\$ 175.90	\$212.46	\$147.16	\$ 87.93	\$ 98.60	\$ 92.91	\$ 88.91	\$ 34.79	\$ 28.17	\$ 24.17	\$ 27.38	\$842.46



Table 14.5.2. FY2024 10-year Capital Improvement Program - Detailed Expenditures

Table 14.5.2. FY2024 10-year Cap	ıtaı	impro	ver	nent	Pro	gran	1 -	Detai	ie	a Exper	nait	ures									1					
Projects	Pro	ject Total	Pric	or Years		oposed '2024		stimated Y2025		Estimated FY2026		timated /2027		stimated Y2028		imated 2029		timated Y2030		stimated Y2031		imated 12032		timated Y2033		0-year Total
IRR Program							-																			
Alex-only IRR		0.04		0.00		0.00		0.00	Φ.	0.00		0.00		0.00		0.00		0.00		0.00		0.00		0.00		0.00
IRR: Campus Wide Projects	\$	0.24		0.02		0.02	-	0.02		0.02		0.02		0.02		0.02		0.02		0.02		0.02		0.02		0.22
IRR: Collection System Projects	\$	1.58	\$	0.14	\$		_	0.14	_	0.14		0.14		0.14		0.14	_	0.14	_	0.14		0.14	_	0.14	_	1.44
Alex-only IRR Subtotal	\$	1.82	\$	0.16	\$	0.17	\$	0.17	\$	0.17	\$	0.17	\$	0.17	\$	0.17	\$	0.17	\$	0.17	\$	0.17	\$	0.17	\$	1.66
Joint IRR																										
IRR: Campus-Wide Projects	\$	18.98	\$	1.18	\$	2.40	\$	2.40	\$	3.00	\$	5.53	\$	0.73	\$	0.74	\$	0.74	\$	0.74	\$	0.75	\$	0.77	\$	17.80
IRR: West Campus Projects	\$	7.75	\$	-	\$	1.00	\$	0.75	\$	0.75	\$	0.75	\$	0.75	\$	0.75	\$	0.75	\$	0.75	\$	0.75	\$	0.75	\$	7.75
IRR: Preliminary/Primary Infrastructure	\$	0.59	\$	0.08	\$	0.09	\$		\$		\$	0.03			\$	0.04			\$	0.04		0.04		0.04	\$	0.51
IRR: Secondary Infrastructure	\$			1.74			-	1.00		1.50		1.50		1.50		1.50		1.50		1.50		1.50		1.50		15.00
IRR: Tertiary Infrastructure	\$	12.08	\$	2.24	\$	2.25	\$	1.76			\$	0.68			\$	0.45			\$	0.61		0.50		0.51		9.84
IRR: Solids Infrastructure	\$	11.00	\$		\$		\$	1.00			\$	1.00			\$	1.00			\$	1.00		1.00		1.00		10.00
IRR: Centrifuges	\$		\$		\$		\$		\$		\$	-	\$		\$		\$		\$		\$		\$		\$	
IRR: Warehouse and Inventory Upgrades	\$		Ψ		\$	_	\$		\$		\$	_	\$	_	\$	-	\$	_	\$	_	\$		\$	_	\$	
IRR: Odor Control System	\$	2.50	\$		\$		\$		\$		\$	0.50	-		\$	1.00	-	_	\$	_	\$		\$		\$	2.50
IRR: WRRF Safety and Security	\$	3.46	\$		\$	1.05	\$		\$		\$	0.05			\$	0.05			\$	0.05		0.05				3.46
IRR: CMMS	\$	3.40	\$		\$	1.05	\$	1.03	\$	1.03	\$	- 0.03	\$	- 0.05	\$	- 0.05	\$	- 0.03	\$	0.05	\$	0.05	\$	- 0.05	\$	3.40
	\$		\$		\$		\$		\$		\$	-	\$	-	\$	-	\$	-	\$	-	\$	-	\$		\$	
IRR: Accessibility	\$	0.17	\$		\$		-	0.02		0.02		0.02	-		\$	0.02		0.02		0.02		0.02		0.02		0.15
IRR: Collection System Projects							-																			1.40
IRR: Building Exteriors	\$	1.40	\$	-	\$		\$	0.10		0.10		0.10	-	0.10		0.10		0.10	-	0.10		0.10		0.10	-	
IRR: Compliance Laboratory	\$				\$			0.01		0.01		0.01		0.01		0.01		0.01		0.01		0.01		0.01		0.14
IRR: Information Technology Projects	\$	3.30	\$	0.30	\$		\$	0.30		0.30		0.30			\$	0.30		0.30		0.30		0.30		0.30		3.00
IRR: RiverRenew Tunnel	\$	-	\$	-	\$	-	\$	-	\$	-	\$	-	\$	-	\$	-	\$	-	\$	-	\$	-	\$	-	\$	-
Joint IRR Subtotal	\$	78.15	\$	6.60	\$	10.65	\$	8.46	\$	9.57	\$	10.48	\$	6.19	\$	5.95	\$	5.10	\$	5.12	\$	5.00	\$	5.04	\$	71.55
IRR Program Total	\$	79.97	\$	6.76	\$	10.82	\$	8.62	\$	9.73	\$	10.64	\$	6.36	\$	6.12	\$	5.26	\$	5.28	\$	5.17	\$	5.21	\$	73.21
General CIP																										
Alex-only Capital Improvement Projects																										
Billing and Customer Information System	\$	2.34	\$	1.00	\$	0.84	\$	0.50	\$	-	\$	-	\$	-	\$	-	\$	-	\$	-	\$	-	\$	-	\$	1.34
Commonwealth Interceptor Upgrade Project	\$	72.50	\$	2.90	\$	3.20	\$	3.90	\$	2.50	\$	12.00	\$	20.00	\$	22.00	\$	6.00	\$	-	\$	-	\$	-	\$	69.60
Potomac Interceptor Rehabilitation	\$	14.09	\$	-	\$	-	\$	0.43			\$	3.46	\$		\$		\$	-	\$	_	\$	_	\$	_	\$	14.09
Potomac Yard Trunk Sewer Condition Assessment	\$		\$	-	\$	-	\$	-	\$	-	\$	0.40		-	\$	-	\$	-	\$	-	\$	-	\$	-	\$	0.40
Four Mile Run Pump Station Modifications	\$	0.76	\$	0.16	\$	0.60	\$	_	\$	_	\$	-	\$	-	\$	-	\$	-	\$	_	\$	_	\$	_	\$	0.60
Innovation District Pumping Station Start-up Support	\$	0.55	\$		\$		\$	_	\$		\$	_	\$	-	\$	-	\$	_	\$	_	\$	_	\$	_	\$	0.25
Pump Stations/Service Chambers Condition		0.00	Ť	0.00	-	0.20	+		Ť		_		_		-		_		Ť		Ť		_		_	0.20
Assessment	\$	0.15	\$	_	\$	_	\$	0.15	\$	_	\$	_	\$	_	\$	_	\$	_	\$	_	\$	_	\$	_	\$	0.15
COA 4 MGD WRRF Expansion Facility Plan	\$	2.00	\$		\$		\$	- 0.13	\$		\$		-	1.00	\$	_	\$	_	\$	_	\$		\$		\$	2.00
NMF Wet Well Study and Preliminary Design	\$	0.30	\$		\$		\$		\$		\$	-	\$	-	\$	0.10		0.20	-		\$		\$		\$	0.30
	\$	20.45		1.61		2.54	-	4.93		5.00		3.67		1.62		0.10		0.20		0.21		0.21		0.21		18.83
Arlington County Capital Contributions	\$						-								\$					0.21						
Capital Financing Fees		2.05	\$	0.25	\$	0.25	\$	0.25		0.25		0.15				0.15		0.15			-	0.15		0.15		1.80
Contingency on Alex-Only Funding	\$	2.35	\$	-	\$	0.51		0.07	-		\$	0.50	-		\$	0.37		0.04	_	0.02	-	0.02	-	0.02	_	2.35
Alex-only Capital Improvement Projects Subtotal	\$	117.93	\$	6.22	\$	8.18	\$	10.24	\$	8.86	\$	21.18	\$	29.26	\$	26.26	\$	6.59	\$	0.38	\$	0.38	\$	0.38	\$ :	111.7



Table 14.5.2. FY24 10-year Capital Improvement Program – Detailed Expenditures (continued)

Projects	Pro	ect Total	Pric	or Years	pposed 2024	stimated Y2025	timated Y2026	stimated Y2027	timated Y2028	Estima FY202		imated 2030	timated /2031	timated Y2032	mated 2033	10-year Total
Joint Capital Improvement Projects																
Holmes Run Trunk Sewer Rehabilitation	\$	12.30	\$	-	\$ -	\$ 0.50	\$ 0.90	\$ 0.90	\$ 4.80	\$ 5	.20	\$ -	\$ -	\$ -	\$ -	\$ 12.30
WRRF HVAC System Upgrade	\$	1.10	\$	-	\$ -	\$ -	\$ -	\$ 0.05	\$ 0.05	\$ 0	.50	\$ 0.50	\$ -	\$ -	\$ -	\$ 1.10
Campus-wide Electrical Upgrade Sub-Program	\$	14.99	\$	-	\$ -	\$ -	\$ 0.78	\$ 3.33	\$ 3.28	\$ 4	.30	\$ 2.65	\$ 0.65	\$ -	\$ -	\$ 14.99
Centrate Pretreatment Facility Improvements	\$	19.90	\$	-	\$ 0.50	\$ 5.20	\$ 7.00	\$ 6.00	\$ 0.20	\$ 0	.20	\$ 0.20	\$ 0.20	\$ 0.20	\$ 0.20	\$ 19.90
Centrifuge Upgrade Project	\$	15.11	\$	-	\$ 0.50	\$ 2.92	\$ -	\$ 2.92	\$ -	\$ 2	.92	\$ -	\$ 2.92	\$ -	\$ 2.92	\$ 15.11
Tertiary Upgrades	\$	37.22	\$	0.22	\$ 1.00	\$ 3.00	\$ 11.00	\$ 10.80	\$ 8.20	\$ 3	.00	\$ -	\$ -	\$ -	\$ -	\$ 37.00
Plant Effluent Water (W3) System Improvements	\$	4.14	\$	0.40	\$ 1.03	\$ 0.91	\$ 1.74	\$ -	\$ 0.03	\$	-	\$ -	\$ -	\$ 0.04	\$ -	\$ 3.74
HMI Upgrade	\$	4.26	\$	1.60	\$ 1.88	\$ 0.78	\$ -	\$ -	\$ -	\$	-	\$ -	\$ -	\$ -	\$ -	\$ 2.66
Information Technology Projects	\$	26.90	\$	6.00	\$ 7.00	\$ 2.40	\$ 2.45	\$ 2.15	\$ 1.15	\$ 1	.15	\$ 1.15	\$ 1.15	\$ 1.15	\$ 1.15	\$ 20.90
Main Campus Galleries Improvements	\$	1.30	\$	-	\$ -	\$ -	\$ -	\$ -	\$ 0.50	\$ 0	.50	\$ 0.30	\$ -	\$ -	\$ -	\$ 1.30
Preliminary/Primary System Upgrades	\$	81.65	\$	1.25	\$ 3.00	\$ 7.00	\$ 17.60	\$ 17.60	\$ 17.60	\$ 17	.60	\$ -	\$ -	\$ -	\$ -	\$ 80.40
Primary Settling Tank Rehabilitation	\$	5.38	\$	3.38	\$ 2.00	\$ -	\$ -	\$ -	\$ -	\$	-	\$ -	\$ -	\$ -	\$ -	\$ 2.00
Reclaimed Water System Upgrade	\$	2.11	\$	-	\$ 0.16	\$ 0.95	\$ 1.00	\$ -	\$ -	\$	-	\$ -	\$ -	\$ -	\$ -	\$ 2.11
Solids Process Upgrades	\$	115.11	\$	1.11	\$ 4.00	\$ 5.00	\$ 5.00	\$ 10.00	\$ 15.00	\$ 15	.00	\$ 15.00	\$ 15.00	\$ 15.00	\$ 15.00	\$ 114.00
Plantwide Sump/Drain System Updates	\$	4.20	\$	-	\$ 0.20	\$ 0.50	\$ 0.50	\$ 3.00	\$ -	\$	-	\$ -	\$ -	\$ -	\$ -	\$ 4.20
Plantwide Chemical System Updates	\$	1.50	\$	-	\$ 0.50	\$ 0.50	\$ 0.50	\$ -	\$ -	\$	-	\$ -	\$ -	\$ -	\$ -	\$ 1.50
Power Distribution Monitors	\$	0.42	\$	-	\$ 0.15	\$ 0.03	\$ 0.03	\$ 0.03	\$ 0.03	\$ 0	.03	\$ 0.03	\$ 0.03	\$ 0.03	\$ 0.03	\$ 0.42
Warehouse and Inventory Upgrade	\$	5.00	\$	-	\$ 1.50	\$ 2.00	\$ 1.50	\$ -	\$ -	\$	-	\$ -	\$ -	\$ -	\$ -	\$ 5.00
Secondary Settling Tanks Refurbishment	\$	4.00	\$	-	\$ 2.00	\$ 2.00	\$ -	\$ -	\$ -	\$	-	\$ -	\$ -	\$ -	\$ -	\$ 4.00
Security Services During Construction	\$	3.00	\$	1.35	\$ 0.55	\$ 0.55	\$ 0.55	\$ -	\$ -	\$	-	\$ -	\$ -	\$ -	\$ -	\$ 1.65
South Carlyle Partnership	\$	1.10	\$	-	\$ -	\$ -	\$ 0.20	\$ 0.30	\$ 0.30	\$ 0	.30	\$ -	\$ -	\$ -	\$ -	\$ 1.10
Environmental Center 5th Floor Build-out	\$	4.00	\$	-	\$ 1.00	\$ 2.00	\$ 1.00	\$ -	\$ -	\$	-	\$ -	\$ -	\$ -	\$ -	\$ 4.00
Environmental Center Lobby Upgrades	\$	0.50	\$	-	\$ -	\$ 0.50	\$ -	\$ -	\$ -	\$	-	\$ -	\$ -	\$ -	\$ -	\$ 0.50
Regulatory Analyses	\$	1.03	\$	-	\$ 0.18	\$ 0.40	\$ 0.10	\$ 0.05	\$ 0.05	\$ 0	.05	\$ 0.05	\$ 0.05	\$ 0.05	\$ 0.05	\$ 1.03
Resiliency Initiatives	\$	2.25	\$	-	\$ 0.24	\$ 0.49	\$ 0.15	\$ 0.45	\$ 0.33	\$ 0	.10	\$ 0.50	\$ -	\$ -	\$ -	\$ 2.25
Stormwater System Upgrades	\$	0.85	\$	-	\$ -	\$ 0.05	\$ 0.40	\$ 0.40	\$ -	\$	-	\$ -	\$ -	\$ -	\$ -	\$ 0.85
Contingency on Joint Funding	\$	42.56	\$	-	\$ 3.80	\$ 4.61	\$ 6.20	\$ 6.85	\$ 5.77	\$ 5	.68	\$ 2.55	\$ 2.51	\$ 2.15	\$ 2.44	\$ 42.56
Joint Capital Improvement Projects Subtotal	\$	411.87	\$	15.32	\$ 31.18	\$ 42.29	\$ 58.59	\$ 64.83	\$ 57.29	\$ 56	.53	\$ 22.93	\$ 22.51	\$ 18.62	\$ 21.79	\$ 396.56
General CIP Total	\$	529.81	\$	21.54	\$ 39.37	\$ 52.53	\$ 67.46	\$ 86.01	\$ 86.55	\$ 82	.79	\$ 29.52	\$ 22.89	\$ 19.00	\$ 22.17	\$ 508.27
RiverRenew Tunnel Project																
RiverRenew Tunnel Project - Alex Only	\$	235.19	\$	143.12	\$ 69.74	\$ 21.92	\$ 0.41	\$ -	\$ -	\$	-	\$ -	\$ -	\$ -	\$ -	\$ 92.07
RiverRenew Tunnel Project - Joint	\$	383.50	\$	214.60	\$ 92.54	\$ 64.08	\$ 10.33	\$ 1.95	\$ -	\$	-	\$ -	\$ -	\$ -	\$ -	\$ 168.90
RiverRenew Tunnel Project Total	\$	618.69	\$	357.71	\$ 162.28	\$ 86.00	\$ 10.74	\$ 1.95	\$ -	\$	-	\$ -	\$ -	\$ -	\$ -	\$ 260.98
ALEXRENEW CIP Total	\$ 1	1 228 47	\$	386.01	\$ 212.46	\$ 147.16	\$ 87.93	\$ 98.60	\$ 92.91	\$ 89	.91	\$ 34.79	\$ 28.17	\$ 24.17	\$ 27.38	\$ 842.46

	IRR: Campus Wide Projects (Alex Only)														
Managii	ng Departme	ent	Pr	oject Locati	on	Program	and Project	Category	Estin	nated Usefu	l Life	Lifetime Budget			
,	Various			Various							N/A Grant/Debt Funded?				
Expenditure	Prior Years*	FY 2024	FY 2025	FY 2026	FY 2027	FY 2028	FY 2029	FY 2030	FY 2031	FY 2032	FY 2033	10 Yr. Total			
Total	\$22,000	\$22,000	\$22,000	\$22,000	\$22,000	\$22,000	\$22,000	\$22,000	\$22,000	\$22,000	\$22,000	\$220,000			
Financing															
AlexRenew	\$22,000	\$22,000	\$22,000	\$22,000	\$22,000	\$22,000	\$22,000	\$22,000	\$22,000	\$22,000	\$22,000	\$220,000			
Fairfax		-		-	-	-	-	-	-	-	-	-			

# **Project Description and Justification**

**Purpose:** To improve, renew and/or replace Alexandria-only infrastructure, equipment, and systems.

**Background:** This subprogram covers Alexandria-only projects campus wide.

**Project Components:** TBD. May include the Environmental Center lobby including displays, aquarium, customer service area, and any information technology

(IT) projects designated as Alexandria-only.

**Procurement Method:** TBD, varies as appropriate

Benefits	Strategic Outcome Area
Improved reliability and operation of the EC and WRRF	Operational Excellence
Key Milestones for FY 2024	Impact on Operations or Community
<ul> <li>Replacement/repair of Alex-only infrastructure, equipment, and systems.</li> </ul>	Reduce future O&M costs and renew existing assets
External or Internal Adopted Plan or Recommendation	Changes from Prior Year CIP
None	• None

	IRR: Collection System Projects (Alex-Only)														
Managir	ng Departme	ent	Pr	oject Locati	on	Program	and Project	Category	Estin	nated Usefu	l Life	Lifetime Budget			
Operations	s & Maintena	ance		Various				,			N/A Grant/Debt Funded? Undetermined				
Expenditure	Prior Years*	FY 2024	FY 2025	FY 2026	FY 2027	FY 2028	FY 2029	FY 2030	FY 2031	FY 2032	FY 2033	10 Yr. Total			
Total	\$144,000	\$144,000	\$144,000	\$144,000	\$144,000	\$144,000	\$144,000	\$144,000	\$144,000	\$144,000	\$144,000	\$1,440,000			
Financing															
AlexRenew	\$144,000	\$144,000	\$144,000	\$144,000	\$144,000	\$144,000	\$144,000	\$144,000	\$144,000	\$144,000	\$144,000	\$1,440,000			
Fairfax	-	-		-	-	-	-	-	-	-	-	-			

# **Project Description and Justification**

Purpose: To improve, rehabilitate, and/or replace Alexandria-only collection system assets such as interceptors and trunk sewers.

Background: This subprogram covers all improvement, rehabilitation and replacement projects associated with the pump stations, service chambers, and outfalls

that are for City only use.

Project Components: TBD
Procurement Method: TBD

	Benefits	Strategic Outcome Area
•	Full redundancy and reliability of all assets	Operational Excellence
	Key Milestones for FY 2024	Impact on Operations or Community
•	N/A	Coordination with 0&M for all scheduled work
	External or Internal Adopted Plan or Recommendation	Changes from Prior Year CIP
•	N/A	None

IRR Campus-Wide Projects (Joint Use)												
Managing Department			Project Location			Program and Project Category			Estimated Useful Life			Lifetime Budget
						Improvement, Rehab., & Replacement (IRR)			4 years for Odor Media; 6 years for			N/A
Various			Main and West Campus		O Alex Only  O Joint Use			Cranes; 10 years for Vehicles; 10 years for NMF media; 15 years for odor scrubber and piping			Grant/Debt Funded?	
											No	
Expenditure	Prior Years*	FY 2024	FY 2025	FY 2026	FY 2027	FY 2028	FY 2029	FY 2030	FY 2031	FY 2032	FY 2033	10 Yr. Total
Total	\$1,178,756	\$2,400,000	\$2,400,000	\$3,000,000	\$5,530,000	\$734,516	\$737,361	\$740,235	\$743,137	\$746,068	\$768,450	\$17,799,767
Financing												
AlexRenew	\$471,502	\$960,000	\$960,000	\$1,200,000	\$2,212,000	\$293,806	\$294,944	\$296,094	\$297,255	\$298,427	\$307,380	\$7,119,907
Fairfax	\$707,254	\$1,440,000	\$1,440,000	\$1,800,000	\$3,318,000	\$440,710	\$442,417	\$444,141	\$445,882	\$447,641	\$461,070	\$10,679,860

# **Project Description and Justification**

**Purpose:** To improve, renew, and/or replace non-process infrastructure, equipment, and systems across campus.

Background: Non-process infrastructure, equipment, and systems (e.g., HVAC systems, vehicles etc.) are needed to support AlexRenew's mission. This subprogram

covers all IRR projects associated with non-process infrastructure, equipment, and systems across campus.

**Project Components:** TBD. May include: vehicles, HVAC systems, reclaimed water system, sump drain system, electrical equipment etc.

Procurement Method: TBD

Benefits	Strategic Outcome Area				
Improve reliability and efficiency of non-process infrastructure, equipment, and systems campus wide.	Operational Excellence				
Key Milestones for FY 2024	Impact on Operations or Community				
Replace vehicles     Repair irrigation system	Maintain reliability of non-process systems				
External or Internal Adopted Plan or Recommendation	Changes from Prior Year CIP				
None.	Budget modifications				

	IRR: West Campus Projects											
Managii	ng Departme	ent	Project Location			Program and Project Category			Estimated Useful Life			Lifetime Budget
Operations & Maintenance			Environmental Center			Improvement, Rehab., & Replacement (IRR)  O Alex Only  Joint Use			Various			N/A Grant/Debt Funded?
Expenditure	Prior Years*	FY 2024	FY 2025	FY 2026	FY 2027	FY 2028	FY 2029	FY 2030	FY 2031	FY 2032	FY 2033	10 Yr. Total
Total	\$0	\$1,000,000	\$750,000	\$750,000	\$750,000	\$750,000	\$750,000	\$750,000	\$750,000	\$750,000	\$750,000	\$7,750,000
Financing												
AlexRenew	\$0	\$510,000	\$382,500	\$382,500	\$382,500	\$382,500	\$382,500	\$382,500	\$382,500	\$382,500	\$382,500	\$3,952,500
Fairfax	\$0	\$490,000	\$367,500	\$367,500	\$367,500	\$367,500	\$367,500	\$367,500	\$367,500	\$367,500	\$367,500	\$3,797,500

Purpose: To maintain the full functionality of the Environmental Center (EC).

**Background:** This subprogram covers all improvement, rehabilitiation, and replacement projects associated with non-process facilities work at the EC.

**Project Components:** TBD. May include fountain, landscaping, bio-wall, lighting, garage, doors, roads, sidewalks etc.

**Procurement Method:** TBD, varies as appropriate.

Benefits	Strategic Outcome Area					
Maintain reliability and efficiency of EC infrastructure and equipment.	Operational Excellence					
Key Milestones for FY 2024	Impact on Operations or Community					
Fountain maintenance	Maintain operability of the EC.					
External or Internal Adopted Plan or Recommendation	Changes from Prior Year CIP					
None	New IRR category					

	IRR: Preliminary/Primary Infrastructure											
Managir	ng Departme	ent	Project Location			Program and Project Category			Estimated Useful Life			Lifetime Budget
Operations & Maintenance WRRF					Improvement, Rehab., & Replacement (IRR)  O Alex Only  O Joint Use			Varies			N/A Grant/Debt Funded?	
Expenditure	Prior Years*	FY 2024	FY 2025	FY 2026	FY 2027	FY 2028	FY 2029	FY 2030	FY 2031	FY 2032	FY 2033	10 Yr. Total
Total	\$80,000	\$85,648	\$86,504	\$87,370	\$34,948	\$35,297	\$36,000	\$36,007	\$36,367	\$36,731	\$37,098	\$511,970
Financing												
AlexRenew	\$32,000	\$34,259	\$34,602	\$34,602 \$34,948 \$13,979			\$14,400	\$14,403	\$14,547	\$14,692	\$14,839	\$204,788
Fairfax	\$48,000	\$51,389	\$51,902	\$52,422	\$20,969	\$21,178	\$21,600	\$21,604	\$21,820	\$22,038	\$22,259	\$307,182

**Purpose:** To improve, renew and/or replace components of the preliminary and primary treatment systems.

Background: AlexRenew's preliminary and primary systems are the first stages of treatment at the WRRF. This subprogram covers all IRR projects associated with

the preliminary and primary systems.

**Project Components:** TBD. May include, but is not limited to pumps, motors, screens, grit handling, settling tanks, and instrumentation.

Benefits	Strategic Outcome Area					
<ul> <li>Maintain reliability and performance of the preliminary/primary systems.</li> </ul>	Operational Excellence					
Key Milestones for FY 2024	Impact on Operations or Community					
Replacement or repair of process instruments.	<ul> <li>Maintains equipment availability and reliability</li> <li>Facilitates ease of operation</li> <li>Facilitates permit compliance</li> </ul>					
External or Internal Adopted Plan or Recommendation	Changes from Prior Year CIP					
None.	None.					

	IRR: Secondary Infrastructure											
Managing Department Project Location					Progra	m and Project C	ategory	Estin	nated Useful Life	е	Lifetime Budget	
Operations & Maintenance BRBs, NMF, SSTs						Improvement O Alex Only	, Rehab., & Repla	acement (IRR)		\$16,737,099  Grant/Debt Funded?		
							Joint Use					
Expenditure	Prior Years*	FY 2024	FY 2025	FY 2026	FY 2027	FY 2028	FY 2029	FY 2030	FY 2031	FY 2032	FY 2033	10 Yr. Total
Total	\$1,737,099	\$2,000,000	\$1,000,000	\$1,500,000	\$1,500,000	\$1,500,000	\$1,500,000	\$1,500,000	\$1,500,000	\$1,500,000	\$1,500,000	\$15,000,000
Financing												
AlexRenew	\$694,840	\$800,000	\$400,000 \$600,000 \$600,000			\$600,000	\$600,000	\$600,000	\$600,000	\$600,000	\$600,000	\$6,000,000
Fairfax	\$1,042,259	\$1,200,000	\$600,000	\$900,000	\$900,000	\$900,000	\$900,000	\$900,000	\$900,000	\$900,000	\$900,000	\$9,000,000

Purpose: To improve, renew and/or replace components of the secondary treatment system to ensure efficient and effective treatment.

Background: AlexRenew's secondary treatment infrastructure is comprised of several processes such as biological reactor basins (BRBs), a nutrient management facility (NMF), and secondary settling tanks (SSTs). This subprogram covers all IRR projects associated with the WRRF's secondary treatment systems.

Project Components: TBD. May include: BRB AUMA actuators, NMF actuators, BRB mixers, VFDs, motors, pumps, and/or instrumentation.

Benefits	Strategic Outcome Area
Maintain reliability and performance of the preliminary/primary systems.	Operational Excellence
Key Milestones for FY 2024	Impact on Operations or Community
Replace BRB mixers and instruments	Maintains equipment availability and reliability     Facilitates ease of operation     Facilitates permit compliance
External or Internal Adopted Plan or Recommendation	Changes from Prior Year CIP
Risk Review of Processes and Assets, Risk Review Assessment (BOA WA2-2019-3, Task 4)	Funding modifications

	IRR: Tertiary Infrastructure											
Managii	ng Departme	ent	Pr	oject Locati	on	Program and Project Category			Estimated Useful Life			Lifetime Budget
Operations & Maintenance				WRRF		Improvement, Rehab., & Replacement (IRR)  O Alex Only  O Joint Use			6 years for UV system parts Yearly for probes 10 years for >100 Hp motors 10 years for Inter. PS pumps 10 years for VFD replacements			\$12,087,080  Grant/Debt Funded?  No
Expenditure	Prior Years*	FY 2024	FY 2025	FY 2026	FY 2027	FY 2028	FY 2029	FY 2030	FY 2031	FY 2032	FY 2033	10 Yr. Total
Total	\$2,245,700	\$2,252,100	\$1,763,900	\$1,776,000	\$683,500	\$696,400	\$453,700	\$597,400	\$611,500	\$496,000	\$510,880	\$9,841,380
Financing												
AlexRenew	\$898,280	\$900,840	\$705,560	\$710,400 \$273,400		\$278,560	\$181,480	\$238,960	\$244,600	\$198,400	\$204,352	\$3,936,552
Fairfax	\$1,347,420	\$1,351,260	\$1,058,340	\$1,065,600	\$410,100	\$417,840	\$272,220	\$358,440	\$366,900	\$297,600	\$306,528	\$5,904,828

**Purpose:** To improve, renew and/or replace components of the WRRF's tertiary treatment process.

Background: AlexRenew's tertiary treatment infrastructure is comprised of several processes such as filters, tertiary setting tanks, and UV disinfection. This

subprogram covers all improvement, rehabilitation and replacement projects associated with the tertiary treatment facilities.

**Project Components:** TBD. May include: instruments, probes, motors, pumps, VFDs.

	Benefits	Strategic Outcome Area
•	Maintain reliability and performance of the tertiary systems.	Operational Excellence
	Key Milestones for FY 2024	Impact on Operations or Community
•	Evaluate and replace equipment of concern.	<ul> <li>Maintains equipment availability and reliability</li> <li>Facilitates ease of operation</li> <li>Facilitates permit compliance</li> </ul>
	External or Internal Adopted Plan or Recommendation	Changes from Prior Year CIP
• (BO	Risk Review of Processes and Assets, Risk Review Assessment A WA2- 2019-3, Task 4)	Budget modifications

	IRR: Solids Infrastructure											
Managi	ng Departme	ent	Project Location			Program and Project Category			Estin	Lifetime Budget		
Operations & Maintenance WRRF				Improvement, Rehab., & Replacement (IRR)  O Alex Only  Joint Use			Yearly for probes 2 years for screen presses 12 years for heat exchanger actuators 10 years for >100 hp motors			N/A Grant/Debt Funded?		
Expenditure	Prior Years*	FY 2024	FY 2025	FY 2026	FY 2027	FY 2028	FY 2029	FY 2030	FY 2031	FY 2032	FY 2033	10 Yr. Total
Total	\$1,000,000	\$1,000,000	\$1,000,000	\$1,000,000	\$1,000,000	\$1,000,000	\$1,000,000	\$1,000,000	\$1,000,000	\$1,000,000	\$1,000,000	\$10,000,000
Financing	Financing											
AlexRenew	\$400,000	\$400,000	\$400,000	\$400,000	\$400,000	\$400,000 \$400,000 \$400,000		\$400,000	\$400,000	\$400,000	\$4,000,000	
Fairfax	\$600,000	\$600,000	0 \$600,000 \$600,000 \$600,000 \$600,000 \$600,000 \$600,000 \$600,000							\$6,000,000		
	Project Description and Justification											

Purpose: To improve, renew and/or replace components of the solids treatment process.

Background: AlexRenew's solids treatment infrastructure is comprised of several processes such as mechanical thickening and dewatering, gravity thickening,

digestion etc. This subprogram covers all improvement, rehabilitation and replacement projects associated with the solids processing.

Project Components: TBD. May include: actuators, motors, screen presses, pumps, probes and instrumentation.

	Benefits	Strategic Outcome Area
•	Maintain reliability and performance of the solids systems.	Operational Excellence
	Key Milestones for FY 2024	Impact on Operations or Community
•	Digester repair and cleaning. Flare repairs.	<ul> <li>Maintains equipment availability and reliability</li> <li>Facilitates ease of operation</li> <li>Facilitates permit compliance</li> </ul>
	External or Internal Adopted Plan or Recommendation	Changes from Prior Year CIP
	isk Review of Processes and Assets, Risk Review Assessment (BOA 2 2019-3, Task 4)	None.

	IRR: Odor Control System											
Managi	ng Departme	ent	Pr	oject Locati	on	Program	and Project	Category	Estin	nated Usefu	l Life	Lifetime Budget
						WRF	F Improvem	ients			\$2,500,000 Grant/Debt	
Engineering			WRRF			O Alex Only				Funded?		
							Joint Use					
Expenditure	Prior Years*	FY 2024	FY 2025	FY 2026	FY 2027	FY 2028	FY 2029	FY 2030	FY 2031	FY 2032	FY 2033	10 Yr. Total
Total	\$0	\$0	\$0	\$0	\$500,000	\$1,000,000	\$1,000,000	\$0	\$0	\$0	\$0	\$2,500,000
Financing												
AlexRenew	\$0	\$0	\$0	\$0	\$200,000	\$400,000	\$400,000	\$0	\$0	\$0	\$0	\$1,000,000
Fairfax	\$0	\$0	\$0	\$0	\$300,000	\$600,000	\$600,000	\$0	\$0	\$0	\$0	\$1,500,000
	Project Description and Justification											

Purpose:

To improve, renew and/or replace the existing WRRF odor control system/system components.

Background:

AlexRenew maintains an odor control system to collect and treat process generated odors. This subprogram covers IRR work related to the odor control system. The current system is aging. A study is planned for FY2025 to assess the odor control system and identify improvements to ensure continued system performance. Recommended improvements are expected to be implemented in FY28-29 and will consider RiverRenew needs.

Project Components:

TBD. Study will analyze entire odor control system (confirm air loads/ventilation rates) and may include updating the dispersion modeling and recommendations to re-balance the entire system.

	Benefits	Strategic Outcome Area							
•	Maintains odor control system performance.	Public Engagement and Trust							
	Key Milestones for FY 2024	Impact on Operations or Community							
•	N/A	Maintainance of established odor levles/environment.							
	External or Internal Adopted Plan or Recommendation	Changes from Prior Year CIP							
•	N/A	Study start moved to FY27							

	IRR: Safety and Security (Joint Use)												
Managii	Managing Department			Project Location			Program and Project Category			Estimated Useful Life			
						WRF	RF Improvem	nents			\$3,460,000		
Human Resources			Various			O Alex O	○ Alex Only  ■ Joint Use			N/A			
Expenditure	Prior Years*	FY 2024	FY 2025	FY 2026	FY 2027	FY 2028	FY 2029	FY 2030	FY 2031	FY 2032	FY 2033	10 Yr. Total	
Total	\$0	\$1,050,000	\$1,030,000	\$1,030,000	\$50,000	\$50,000	\$50,000	\$50,000	\$50,000	\$50,000	\$50,000	\$3,460,000	
Financing													
AlexRenew	\$0	\$420,000	\$412,000 \$412,000 \$20,000			\$20,000	\$20,000	\$20,000	\$20,000	\$20,000	\$20,000	\$1,384,000	
Fairfax	\$0	\$630,000	\$618,000	\$618,000	\$30,000	\$30,000	\$30,000	\$30,000	\$30,000	\$30,000	\$30,000	\$2,076,000	

**Purpose:** To continously improve the overall safety and security of AlexRenew Employees, Vendors, Contractors, and visitors at the Plant.

Background: The AlexRenew safety committee conducts monthly inspections around the campus and provides recommendations to enhance safety and security.

This subprogram covers the implementation of measures essential to the overall safety and security of staff and visitors.

**Project Components:** TBD: May include engineering studies, fire panels, cameras.

Procurement Method: Varies as needed

Benefits	Strategic Outcome Area
<ul> <li>Enhanced safety and well-being of staff</li> <li>Fewer reportable injuries at worksite</li> <li>Lower workers compensation</li> <li>Site security to prevent theft, unauthorized access etc.</li> </ul>	Operational Excellence
Key Milestones for FY 2024	Impact on Operations or Community
<ul> <li>Fire Protection Assessment &amp; Upgrade</li> <li>Implement safety recommendations</li> </ul>	A safe and secure campus and staff
External or Internal Adopted Plan or Recommendation	Changes from Prior Year CIP
• N/A	• N/A

	IRR: Collection System Projects											
Managi	Project Location			Program	Program and Project Category			Estimated Useful Life				
Operations & Maintenance Various					Improvement, Rehab., & Replacement (IRR)  O Alex Only  O Joint Use			20-50 years			N/A Grant/Debt Funded?	
Expenditure	Prior Years*	FY 2024	FY 2025	FY 2026	FY 2027	FY 2028	FY 2029	FY 2030	FY 2031	FY 2032	FY 2033	10 Yr. Total
Total	\$15,000	\$15,000	\$15,000	\$15,000	\$15,000	\$15,000	\$15,000	\$15,000	\$15,000	\$15,000	\$15,000	\$150,000
Financing												
AlexRenew	\$6,000	\$6,000	\$6,000	\$6,000	\$6,000	\$6,000	\$6,000	\$6,000	\$6,000	\$6,000	\$6,000	\$60,000
Fairfax	\$9,000	\$9,000	\$9,000	\$9,000	\$9,000	\$9,000	\$9,000	\$9,000	\$9,000	\$9,000	\$9,000	\$90,000

**Purpose:** To improve, repair, and/or replace elements of the joint use collection system such as interceptors and trunk sewers.

**Background:** This subprogram covers all improvement, rehabilitation and replacement projects associated with the interceptors and trunk sewers.

Project Components: TBD
Procurement Method: TBD

	Benefits	Strategic Outcome Area
•	Full redundancy and reliability of all assets	Operational Excellence
	Key Milestones for FY 2024	Impact on Operations or Community
•	N/A	Coordination with O&M for all scheduled work
	External or Internal Adopted Plan or Recommendation	Changes from Prior Year CIP
•	N/A	None

	IRR: Building Exteriors												
Managir	ng Departme	ent	Project Location			Program	Program and Project Category			Estimated Useful Life			
Operations & Maintenance			WRRF			Improvement, Rehab., & Replacement (IRR)  O Alex Only  Joint Use			Various			N/A Grant/Debt Funded?	
Expenditure	Prior Years*	FY 2024	FY 2025	FY 2026	FY 2027	FY 2028	FY 2029	FY 2030	FY 2031	FY 2032	FY 2033	10 Yr. Total	
Total	\$0	\$500,000	\$100,000	\$100,000	\$100,000	\$100,000	\$100,000	\$100,000	\$100,000	\$100,000	\$100,000	\$1,400,000	
Financing	incing												
AlexRenew	\$0	\$200,000	\$40,000	\$40,000	\$40,000	\$40,000	\$40,000	\$40,000	\$40,000	\$40,000	\$40,000	\$560,000	
Fairfax	\$0	\$300,000	\$60,000	\$60,000	\$60,000	\$60,000	\$60,000	\$60,000	\$60,000	\$60,000	\$60,000	\$840,000	

Purpose: To maintain the full functionality and safety of campus exteriors.

Background: This subprogram covers all improvement, rehabilitiation, and replacement projects associated with building exteriors and exterior features that are

associated with non-process facilities.

**Project Components:** May include: brick facades, walls, roads, roll up gates, campus lighting, sidewalks, and exterior doors.

	Benefits	Strategic Outcome Area
•	Increased reliability and safety of exerior assets	Operational Excellence
	Key Milestones for FY 2024	Impact on Operations or Community
•	Repair or replace aged doors	Reduce future maintenance costs and renew existing assets
	External or Internal Adopted Plan or Recommendation	Changes from Prior Year CIP
•	None	New IRR Category

	IRR: Compliance Laboratory											
Managi	Managing Department			oject Locati	on	Program	and Project	Category	Estir	nated Usefu	l Life	Lifetime Budget
Laboratory			G2-Laboratory			Improvement, Rehab., & Replacement (IRR)  O Alex Only			5 -10 years			\$185,500 Grant/Debt Funded?
						Joint Use						No
Expenditure	Prior Years*	FY 2024	FY 2025	FY 2026	FY 2027	FY 2028	FY 2029	FY 2030	FY 2031	FY 2032	FY 2033	10 Yr. Total
Total	\$45,500	\$50,000	\$10,000	\$10,000	\$10,000	\$10,000	\$10,000	\$10,000	\$10,000	\$10,000	\$10,000	\$140,000
Financing	Inancing											
AlexRenew	Renew \$18,200 \$20,000 \$4,000 \$4,000 \$4,000			\$4,000	\$4,000	\$4,000	\$4,000	\$4,000	\$4,000	\$56,000		
Fairfax \$27,300 \$30,000 \$6,000 \$6,000 \$6,000							\$6,000	\$6,000	\$6,000	\$6,000	\$6,000	\$84,000
	Project Description and Justification											

**Purpose:** To improve, renew and/or replace compliance laboratory equipment and/or systems.

Background: AlexRenew's on-site laboratory collects and/or analyzes process samples to facilitate and document compliance with the existing WRRF permits. This

subprogram covers IRR projects associated with the laboratory systems and equipment.

Project Components: TBD. May include: pH meter, DO meter, balance, detectors for auto analyzer instruments, ion chromatography (IC), automatic titrator,

steam scrubber dishwasher, flask scrubber dishwasher, refrigerator, digital camera (for microscope), and uninterruptible power supply

(UPS).

**Procurement Method:** TBD, various.

Benefits	Strategic Outcome Area
Improves/maintains laboratory performance and efficiency.	Operational Excellence
Key Milestones for FY 2024	Impact on Operations or Community
Replacement of Dishwasher and Refrigerator	Facilitates WRRF permit compliance.
External or Internal Adopted Plan or Recommendation	Changes from Prior Year CIP
Planned equipment replacement.	Equipment replacement milestone moved from FY23 to FY24.

	IRR: Information Technology Projects											
Managir	Managing Department			Project Location			and Project	Category	Estin	nated Usefu	l Life	Lifetime Budget
							vement, Reh placement (I			\$3,300,000		
Information Technology			Various			O Alex Only				Grant/Debt Funded?		
							Joint Use					
Expenditure	Prior Years*	FY 2024	FY 2025	FY 2026	FY 2027	FY 2028	FY 2029	FY 2030	FY 2031	FY 2032	FY 2033	10 Yr. Total
Total	\$300,000	\$300,000	\$300,000	\$300,000	\$300,000	\$300,000	\$300,000	\$300,000	\$300,000	\$300,000	\$300,000	\$3,000,000
Financing	Financing											
AlexRenew	\$120,000	\$120,000	\$120,000 \$120,000 \$120,000		\$120,000	\$120,000	\$120,000	\$120,000	\$120,000	\$120,000	\$1,200,000	
Fairfax	\$180,000	\$180,000	\$180,000	\$180,000	\$180,000	\$180,000	\$180,000	\$180,000	\$180,000	\$180,000	\$180,000	\$1,800,000

Project Description and Justification

To fund ongoing lifecycle replacement and expansion of information technology assets

Background: AlexRenew's campus and facilities rely on IT infrastructure, which includes hardware and software, to facilitate their daily operations. IT assets require

continuous renewal as the technology continues evolve.

Project Components: Various, includes PLC hardware and programming

Procurement Method: TBD

Purpose:

	Benefits	Strategic Outcome Area
•	Maintain plant control system reliability	Operational Excellence
	Key Milestones for FY 2024	Impact on Operations or Community
•	Replace 1-2 aging/obsolete PLCs	Will require process outages for each PLC upgrade
	External or Internal Adopted Plan or Recommendation	Changes from Prior Year CIP
•	N/A	• N/A

	Billing and Customer Information System											
Managi	ng Departme	ent	Pr	oject Locati	on	Program	and Project	Category	Estir	nated Usefu	l Life	Lifetime Budget
	Finance		Various			Campus-wide  • Alex Only			5 years			\$2,340,000  Grant/Debt Funded?
						O Joint Use						No
Expenditure	Prior Years*	FY 2024	FY 2025	FY 2026	FY 2027	FY 2028	FY 2029	FY 2030	FY 2031	FY 2032	FY 2033	10 Yr. Total
Total	\$1,000,000	\$840,000	\$500,000	\$0	\$0	\$0	\$0	\$0	\$0	\$0	\$0	\$1,340,000
Financing	Financing											
AlexRenew	\$1,000,000	\$840,000	\$500,000	\$500,000 \$0 \$0			\$0	\$0	\$0	\$0	\$0	\$1,340,000
Fairfax							-	-	-	-	-	-
	Project Description and Justification											

**Purpose:** To implement a new billing and customer information system.

Background: AlexRenew is transitioning its billing and customer information system to replace the current the third party providing these services who is exiting the business and will no longer provide services after January 2024, upon contract expiration.

Project Components: This project includes a new Billing and Customer Information System, creating updated business processes for billing needs such as

managing meter reads and payment plans, enabling a new contact center solution, and designing in quality control measures for

accurate billing.

**Procurement Method:** The contract was procured via competitive procurement in FY2023.

	Benefits	Strategic Outcome Area
•	Secure, accurate billing Technology-forward, convenient payment options Enhanced customer communication	Public Engagement and Trust
	Key Milestones for FY 2024	Impact on Operations or Community
•	Complete transition to new system	Customers will be transitioned to a new billing/system
	External or Internal Adopted Plan or Recommendation	Changes from Prior Year CIP
• Ser	Recommendations based on Phase 1 Billing Transition Support vices Report dated November 29, 2021	None.

	Commonwealth Interceptor Capacity Upgrade Project											
Managing Department			Project Location			Program and Project Category			Estimated Useful Life			Lifetime Budget
Communications and External Programs						Intercepto	r/Trunk Sew	ers Rehab.		\$72,500,000 Grant/Debt		
			Commonwealth Avenue			Alex Only			20-30 years			Funded?
						O Joint Use						Undetermined
Expenditure	Prior Years*	FY 2024	FY 2025	FY 2026	FY 2027	FY 2028	FY 2029	FY 2030	FY 2031	FY 2032	FY 2033	10 Yr. Total
Total	\$2,900,000	\$3,200,000	\$3,900,000	\$2,500,000	\$12,000,000	\$20,000,000	\$22,000,000	\$6,000,000	\$0	\$0	\$0	\$69,600,000
Financing												
AlexRenew	\$2,900,000	\$3,200,000	\$3,900,000	\$2,500,000	\$12,000,000	\$20,000,000	\$22,000,000	\$6,000,000	\$0	\$0	\$0	\$69,600,000
Fairfax	-		-	-	-	-	-	-	-	-	-	

**Purpose:** To address excess infiltration and inflow into the Commonwealth Interceptor during periods of intense rain, by increasing the size of the Interceptor.

Background: The Commonwealth Interceptor has sufficient capacity to convey sanitary sewer flows to AlexRenew. However, during periods of intense rain, the Commonwealth's Separate Sanitary Sewer Area (owned by the City) is overwhelmed by excess infiltration and inflow.

**Project Components:** Design and construction of a larger Commonwealth Interceptor between Duke St. and Caton Ave.

Procurement Method: To be determined

Benefits	Strategic Outcome Area					
<ul> <li>Minimize potential for damage to the Commonwealth Interceptor.</li> <li>Minimize potential for human health impacts due to basement backups.</li> <li>Minimize potential for property damage due to basement backups.</li> </ul>	Watershed Stewardship					
Key Milestones for FY 2024	Impact on Operations or Community					
Complete 90% of design	Temporary impacts during construction to community and operations.					
External or Internal Adopted Plan or Recommendation	Changes from Prior Year CIP					
• None	New project for FY24					

	Potomac Interceptor Rehabilitation											
Managii	ng Departme	ent	Project Location			Program and Project Category			Estimated Useful Life			Lifetime Budget
Engineering				ast Alexandr nes Point Pa		Interceptor/Trunk Sewers Rehab.			20-30 years			\$14,093,900  Grant/Debt Funded?  Undetermined
Expenditure	Prior Years*	FY 2024	FY 2025	FY 2026	FY 2027	FY 2028	FY 2029	FY 2030	FY 2031	FY 2032	FY 2033	10 Yr. Total
Total	\$0	\$0	\$432,900	\$1,001,000	\$3,460,000	\$5,800,000	\$3,400,000	\$0	\$0	\$0	\$0	\$14,093,900
Financing												
AlexRenew	\$0	\$0	\$432,900	\$1,001,000	\$3,460,000	\$5,800,000	\$3,400,000	\$0	\$0	\$0	\$0	\$14,093,900
Fairfax	-	-		-	-	-		-	-	-	-	-

Purpose: To inspect, replace and/or rehabilitate the Potomac Interceptor (PI).

Background: Parts of the PI were CCTV inspected in 2015/2016. Several defects were found including pipe settlement in the area of Jones Point Park. Work

includes phased lining of the entire length, which is exhibiting exposed aggregate, and in some areas CCTV to reconfirm the needed repairs.

**Project Components:** CCTV, planning, design, and construction for issues identified in 2017 Report.

• Replace the 1,450 linear feet of 42-inch pipe within Jones Point Park (Permits required from National Park Service)

Rehabilitate all 26 manholes of Potomac Interceptor

• Clean and/or re-inspect the PI (City Permit required) segments.

Procurement Method: To be determined

Benefits	Strategic Outcome Area							
Improve reliability and longevity of the PI.	Operational Excellence							
Key Milestones for FY 2024	Impact on Operations or Community							
None	Temporary impacts during construction to community and operations.							
External or Internal Adopted Plan or Recommendation	Changes from Prior Year CIP							
2017 Greeley and Hansen Report, "Potomac Interceptor Condition Assessment Summary and Recommendations"	Project cost and schedule updated							

	Potomac Yard Trunk Sewer Condition Assessment											
Managii	ent	Project Location			Program	Program and Project Category			nated Usefu	l Life	Lifetime Budget	
Engineering East Alexandria			ia	Interceptor/Trunk Sewers Rehab.   Alex Only  Joint Use			20-30 years			\$400,000  Grant/Debt Funded?  Undetermined		
Expenditure	Prior Years*	FY 2024	FY 2025	FY 2026	FY 2027	FY 2028	FY 2029	FY 2030	FY 2031	FY 2032	FY 2033	10 Yr. Total
Total	\$0	\$0	\$0	\$0	\$400,000	\$0	\$0	\$0	\$0	\$0	\$0	\$400,000
Financing												
AlexRenew	\$0	\$0	\$0	\$0	\$400,000	\$0	\$0	\$0	\$0	\$0	\$0	\$400,000
Fairfax	-	-	-	-	-	-	-	-	-	-	-	
	Project Description and Justification											

To inspect and rehabilitate portions of the Potomac Yard Trunk Sewer (PYTS)

**Background:** The PYTS was constructed in 2002 and needs to be periodically cleaned, inspected, and rehabilitated.

**Project Components:** Condition assessment of the PYTS (including cleaning and inspection) and the implementation of any rehabilitation recommendations.

Procurement Method: To be determined

Purpose:

Benefits	Strategic Outcome Area					
Maximized asset life	Operational Excellence					
Key Milestones for FY 2024	Impact on Operations or Community					
• N/A	Temporary impacts during construction to community, including traffic, parking impacts.					
External or Internal Adopted Plan or Recommendation	Changes from Prior Year CIP					
• None	New project in FY24					

	Four Mile Run Pump Station Modifications											
Managir	Pr	oject Locati	on	Program	and Project	Category	Estin	Lifetime Budget				
Communications and External Programs Four Mile Run PS			Service Chambers & Pump Stations Upgrades  Alex Only  Joint Use			20-30 years			\$760,000  Grant/Debt Funded?  No			
Expenditure	Prior Years*	FY 2024	FY 2025	FY 2026	FY 2027	FY 2028	FY 2029	FY 2030	FY 2031	FY 2032	FY 2033	10 Yr. Total
Total	\$160,000	\$600,000	\$0	\$0	\$0	\$0	\$0	\$0	\$0	\$0	\$0	\$600,000
Financing												
AlexRenew	\$160,000	\$600,000	\$0	\$0	\$0	\$0	\$0	\$0	\$0	\$0	\$0	\$600,000
Fairfax	-	-	-	-	-	-	-	-	-	-	-	-

Project Description and Justification

To modify the existing pump station to address sanitary sewer overflows.

**Background:** The Four Mile Run Pumping Station continues to experience excess infiltration and inflow from the upstream sewer shed, leading to sanitary sewer overflows. Station modifications are needed to automate the "pump over" which sends flows in excess of 9.4MGD to the Potomac Yard Trunk Sewer.

Station modification is expected to start in FY23 and conclude in FY24.

**Project Components:** Piping and valve modifications, SCADA programming.

Procurement Method: Design-Bid-Build

Purpose:

	Benefits	Strategic Outcome Area						
•	Reduce manual operation of pump over.	Operational Excellence						
	Key Milestones for FY 2024	Impact on Operations or Community						
•	Complete construction	Temporary impacts during construction						
	External or Internal Adopted Plan or Recommendation	Changes from Prior Year CIP						
•	None	None						

	Innovation District Pumping Station Start-up Support											
Managir	ng Departme	ent	Pr	oject Locati	on	Program	and Project	Category	Estin	Lifetime Budget		
Communications and External Programs 3801 Potoma				01 Potomac	Ave	Service Chambers & Pump Stations Upgrades  Alex Only  Joint Use			20 years			\$550,000  Grant/Debt Funded?  No
Expenditure	Prior Years*	FY 2024	FY 2025	FY 2026	FY 2027	FY 2028	FY 2029	FY 2030	FY 2031	FY 2032	FY 2033	10 Yr. Total
Total	\$300,000	\$250,000	\$0	\$0	\$0	\$0	\$0	\$0	\$0	\$0	\$0	\$250,000
Financing												
AlexRenew	\$300,000	\$250,000	\$0	\$0	\$0	\$0	\$0	\$0	\$0	\$0	\$0	\$250,000
Fairfax	-	-	-	-	-	-	-	-	-	-	-	-

Purpose: To participate in the commissioning of the Innovation District Pumping Station (IDPS).

Background: The Innovation District Pumping Station is being built to serve new developments in the City brought on by the arrival of the Virginia Tech (VT) Campus.

AlexRenew has been collaborating with the City and the Developer on the pump station's design, sewer impacts and the related infrastructure

improvements. The pump station is anticipated to be completed in FY2024.

Project Components: Provide technical support during start-up and commissioning

**Procurement Method:** Part of existing consultant contract

5							
Benefits	Strategic Outcome Area						
Ensures that new IDPS is constructed, commissioned, and							
transitioned in accordance with the design specifications and	Watershed Stewardship						
AlexRenew's requirements.							
Key Milestones for FY 2024	Impact on Operations or Community						
To participate in/provide services related to start-up the new facility.	Supports the City's partnership with Virginia Tech						
External or Internal Adopted Plan or Recommendation	Changes from Prior Year CIP						
• N/A	None						

	Service Chamber and Pump Station Condition Assessment											
Managi	ent	Project Location			Program	Program and Project Category			Estimated Useful Life			
Communications and External Programs Various Locations			Service Chambers & Pump Stations Upgrades  O Alex Only  O Joint Use			20 years			\$150,000  Grant/Debt Funded?  Undetermined			
Expenditure	Prior Years*	FY 2024	FY 2025	FY 2026	FY 2027	FY 2028	FY 2029	FY 2030	FY 2031	FY 2032	FY 2033	10 Yr. Total
Total	\$0	\$0	\$150,000	\$0	\$0	\$0	\$0	\$0	\$0	\$0	\$0	\$150,000
Financing												
AlexRenew	\$0	\$0	\$60,000	\$0	\$0	\$0	\$0	\$0	\$0	\$0	\$0	\$60,000
Fairfax	\$0	\$0	\$90,000	\$0	\$0	\$0	\$0	\$0	\$0	\$0	\$0	\$90,000
					Project Desc	cription and	Justification					

Purpose: To perform a condition assessment of and implement any identified rehabilitation/replacement projects associated with service chamber or pump

station components.

Background: AlexRenew owns and operates 4 pump stations and 2 service chambers. A comprehensive review of the infrastructure is needed to assess these

assets. The assets need improvements as they age to ensure they can continue to provide the required level of service.

Project Components: Condition assessment. Costs for rehab/ replacement excluded

Down of the	Charles de Outromo Anno						
Benefits	Strategic Outcome Area						
Maximizes asset performance and life.	Operational Excellence						
Key Milestones for FY 2024	Impact on Operations or Community						
None	None						
External or Internal Adopted Plan or Recommendation	Changes from Prior Year CIP						
Greeley and Hansen August 2017 Pump Station and Service Chamber Condition Assessment Summary and Recommendations Report	New project						

	City of Alexandria 4 MGD WRRF Expansion Facility Plan											
Managing Department			Project Location			Program	Program and Project Category			Estimated Useful Life		
Engineering				WRRF		WRRF Improvements  • Alex Only  O Joint Use			40 years			\$2,000,000  Grant/Debt Funded?  Undetermined
Expenditure	Prior Years*	FY 2024	FY 2025	FY 2026	FY 2027	FY 2028	FY 2029	FY 2030	FY 2031	FY 2032	FY 2033	10 Yr. Total
Total	\$0	\$0	\$0	\$0	\$1,000,000	\$1,000,000	\$0	\$0	\$0	\$0	\$0	\$2,000,000
Financing												
AlexRenew	\$0	\$0	\$0	\$0	\$1,000,000	\$1,000,000	\$0	\$0	\$0	\$0	\$0	\$2,000,000
Fairfax	-	-	-	-	-	-		-		-	-	-

Purpose: To develop a facility plan for increasing the capacity of the WRRF by 4 million gallons per day (MGD) (from 54MGD to 58MGD) to accommodate future

City flows.

Background: The population of the City of Alexandria is expected to grow resulting in the generation of additional sewer flows that need treatment; 4MGD is the

 $\label{lem:city} \textbf{City's additional treatment need based on sewer flow projections.}$ 

**Project Components:** Facility plan only; design and construction excluded.

Benefits	Strategic Outcome Area						
<ul> <li>Supports the future provision of sewer treatment services needed to accommodate projected City growth.</li> </ul>	Operational Excellence						
Key Milestones for FY 2024	Impact on Operations or Community						
None	None						
External or Internal Adopted Plan or Recommendation	Changes from Prior Year CIP						
City of Alexandria Sanitary Sewer Master Plan (approved October 2021)	• None						

	NMF Wet Well Study and Preliminary Design											
Managii	ng Departme	ent	Project Location			Program	Program and Project Category			Estimated Useful Life		
						WRRF Improvements						\$300,000 Grant/Debt
En	Engineering			ilding 60 (NI	MF)	Alex Only			N/A			Funded?
							O Joint Use					
Expenditure	Prior Years*	FY 2024	FY 2025	FY 2026	FY 2027	FY 2028	FY 2029	FY 2030	FY 2031	FY 2032	FY 2033	10 Yr. Total
Total	\$0	\$0	\$0	\$0	\$0	\$0	\$100,000	\$200,000	\$0	\$0	\$0	\$300,000
Financing												
AlexRenew	\$0	\$0	\$0	\$0	\$0	\$0	\$100,000	\$200,000	\$0	\$0	\$0	\$300,000
Fairfax		-	-	-	-	-	-	-	-	-	-	-

Purpose:

To evaluate eliminating/re-purposing the Nutrient Management Facility (NMF) wet well and the reduction of NMF pump vibration and harmonics.

Background:

The NMF wet well was designed to function as part of the wet weather pumping station (WWPS) associated with the RiverRenew tunnel system. The WWPS's location changed and the NMF wet well may no longer be needed. In addition, undesirable pump harmonics have been observed in the NMF that need to be addressed. As the extent of the construction costs are unknown, the budget only reflects the costs for an engineering study and preliminary design.

**Project Components:** An engineering study and preliminary design

Benefits	Strategic Outcome Area				
<ul> <li>Maximizes asset use and life.</li> <li>Decreases future O&amp;M costs</li> </ul>	Operational Excellence				
Key Milestones for FY 2024	Impact on Operations or Community				
None	None				
External or Internal Adopted Plan or Recommendation	Changes from Prior Year CIP				
• None	Project start moved to FY29				

	Arlington County Capital Contributions											
Managiı	ng Departme	ent	Project Location			Program	Program and Project Category			Estimated Useful Life		
				Other						N/A		
Finance			Various			Alex Only			20 years			Grant/Debt Funded?
							O Joint Use					
Expenditure	Prior Years*	FY 2024	FY 2025	FY 2026	FY 2027	FY 2028	FY 2029	FY 2030	FY 2031	FY 2032	FY 2033	10 Yr. Total
Total	\$1,613,000	\$2,543,000	\$4,929,000	\$4,995,000	\$3,670,000	\$1,616,000	\$245,000	\$205,000	\$210,000	\$211,000	\$210,001	\$18,834,001
Financing												
AlexRenew	\$1,613,000	\$2,543,000	\$4,929,000	\$4,995,000	\$3,670,000	\$1,616,000	\$245,000	\$205,000	\$210,000	\$211,000	\$210,001	\$18,834,001
Fairfax	-	-		-	-	-	-	-	-	-	-	-

Purpose:

To fund portions of capital improvements at the Arlington County (County) Water Pollution Control Plant (WPCP).

Background:

The City of Alexandria maintains 3MGD in capacity rights for the County's WCPC. Per the service agreement with the County and City, AlexRenew makes annual contributions to the County on behalf of the city sewer users to Arlington to fund allocable portions of capital improvements at the Arlington wastewater and conveyance facilities. AlexRenew's capital contributions to the County are billed quarterly and the County manages procurement and execution of project work.

Project Components: Various.

Procurement Method: N/A

	Benefits	Strategic Outcome Area
•	Maintains reliability and availability of the Arlington WPCP.	Watershed Stewardship
	Key Milestones for FY 2024	Impact on Operations or Community
•	Continue contributions to capital funding.	Results in operational efficiencies for the Arlington WPCP
	External or Internal Adopted Plan or Recommendation	Changes from Prior Year CIP
•	N/A	None

	Capital Financing Fees											
Managii	Project Location			Program	Program and Project Category			Estimated Useful Life				
Finance				Various			Other  • Alex Only  O Joint Use			20 years		
Expenditure	Prior Years*	FY 2024	FY 2025	FY 2026	FY 2027	FY 2028	FY 2029	FY 2030	FY 2031	FY 2032	FY 2033	10 Yr. Total
Total	\$250,000	\$250,000	\$250,000	\$250,000	\$150,000	\$150,000	\$150,000	\$150,000	\$150,000	\$150,000	\$150,000	\$1,800,000
Financing												
AlexRenew	\$250,000	\$250,000	\$250,000	\$250,000	\$150,000	\$150,000	\$150,000	\$150,000	\$150,000	\$150,000	\$150,000	\$1,800,000
Fairfax	-	-	-	-	-	·	-			-	-	

Purpose:

To fund the capital budget to accommodate fees associated with the financing of the Capital program.

Background:

The financial advisory fees relate to structuring of debt to fund both the General CIP and RiverRenew program, legal fees such as Bond Counsel work to review legal documentation, rate consultant work to consider the impact of funding mechanism on rates, and application fees to potential grant or loan programs. To accommodate these fees, funds allocation in the capital budget is required. Certain ongoing fees are required during the RiverRenew construction period to maintain AlexRenew's \$321 million Water Infrastructure Finance and Innovation Act (WIFIA) Loan.

Project Components: Financial advisory fees, legal fees, rate consultant work, and loan application and servicing fees.

Procurement Method: Varies depending upon service received

Benefits	Strategic Outcome Area
Investing in capital finance fees helps ensure that capital financing	Effective Financial Stewardship
is executed in the most efficient manner	·
Key Milestones for FY 2024	Impact on Operations or Community
Maintain public rating	Efficient execution of Capital Financing helps to minimize rate impacts.
Maintain ongoing WIFIA portfolio management process	Efficient execution of capital rinancing neips to minimize rate impacts.
External or Internal Adopted Plan or Recommendation	Changes from Prior Year CIP
Per Board guidance on capital and debt planning	None

	Holmes Run Trunk Sewer Rehabilitation											
Managing Department			Project Location			Program	Program and Project Category			Estimated Useful Life		
Communications and External Programs			w	West Alexandria  O Alex Only  O Joint Use				vers Rehab. 20-30 years			\$12,300,000  Grant/Debt Funded?  Undetermined	
Expenditure	Prior Years*	FY 2024	FY 2025	FY 2026	FY 2027	FY 2028	FY 2029	FY 2030	FY 2031	FY 2032	FY 2033	10 Yr. Total
Total	\$0	\$0	\$500,000	\$900,000	\$900,000	\$4,800,000	\$5,200,000	\$0	\$0	\$0	\$0	\$12,300,000
Financing												
AlexRenew	\$0	\$0	\$200,000	\$360,000	\$360,000	\$1,920,000	\$2,080,000	\$0	\$0	\$0	\$0	\$4,920,000
Fairfax	\$0	\$0	\$300,000	\$540,000	\$540,000	\$2,880,000	\$3,120,000	\$0	\$0	\$0	\$0	\$7,380,000

Purpose: To inspect and rehabilitate portions of the Holmes Run Trunk Sewer (HRTS) to improve capacity and pipe conditions.

Background: A July 2015 report recommended lining a portion of the Upper HRTS to improve conveyance. A 2017 condition assessment recommended other

rehabilitation activities.

**Project Components:** Rehabilitate/line HRTS reaches 4, 5, 8, & 9 and reinspection select reaches.

Benefits	Strategic Outcome Area						
Improve reliability and longevity of the HRTS	Operational Excellence						
Key Milestones for FY 2024	Impact on Operations or Community						
• N/A	Temporary impacts during construction to community, including traffic, parking impacts.						
External or Internal Adopted Plan or Recommendation	Changes from Prior Year CIP						
<ul> <li>Wet Weather Management Evaluation Update (Task Order 16-2005), 2015</li> <li>Holmes Run Trunk Interceptor System Condition Assessment. (2017)</li> </ul>	Project start moved from FY2024 to FY2025						

	WRRF HVAC System Upgrade											
Managii	ent	Project Location			Program	and Project	Category	Estimated Useful Life			Lifetime Budget	
En	gineering		WRRF		WRRF Improvements  O Alex Only  O Joint Use			N/A			\$1,100,000  Grant/Debt Funded?	
Expenditure	Prior Years*	FY 2024	FY 2025	FY 2026	FY 2027	FY 2028	FY 2029	FY 2030	FY 2031	FY 2032	FY 2033	10 Yr. Total
Total	\$0	\$0	\$0	\$0	\$50,000	\$50,000	\$500,000	\$500,000	\$0	\$0	\$0	\$1,100,000
Financing												
AlexRenew	\$0	\$0	\$0	\$0	\$20,000	\$20,000	\$200,000	\$200,000	\$0	\$0	\$0	\$440,000
Fairfax	\$0	\$0	\$0	\$0	\$30,000	\$30,000	\$300,000	\$300,000	\$0	\$0	\$0	\$660,000
	Project Description and Justification											

**Purpose:** To evaluate and upgrade the HVAC systems across the AlexRenew campus.

Background: Some of the HVAC systems are reaching the end of their useful life and others may benefit from optimization. A study is needed to evaluate the condition and performance of various HVAC systems across the campus. An upgrade is required to consolidate/upgrade and optimize the HVAC

controls.

**Project Components:** TBD. May include: replacement or modification of HVAC systems to include field devices, controls, and computer software.

	Benefits	Strategic Outcome Area
•	Increased performance and reliability of campus HVAC systems	Operational Excellence
	Key Milestones for FY 2024	Impact on Operations or Community
•	N/A	Temporary impacts during implementation of improvements/upgrades
	External or Internal Adopted Plan or Recommendation	Changes from Prior Year CIP
•	TBD	None

	Campus-wide Electrical Upgrade Sub-program												
Managing Department Project Location					Program	and Project	Category	Estin	Lifetime Budget				
						WRF	RF Improvem	nents		\$14,992,000			
Engineering WRRF					O Alex O	nly			Grant/Debt Funded?				
						Joint Use						No	
Expenditure	Prior Years*	FY 2024	FY 2025	FY 2026	FY 2027	FY 2028	FY 2029	FY 2030	FY 2031	FY 2032	FY 2033	10 Yr. Total	
Total	\$0	\$0	\$0	\$781,000	\$3,334,000	\$3,278,000	\$4,301,000	\$2,652,000	\$646,000	\$0	\$0	\$14,992,000	
Financing													
AlexRenew	\$0	\$0	\$0	\$312,400	\$1,333,600	\$1,311,200	\$1,720,400	\$1,060,800	\$258,400	\$0	\$0	\$5,996,800	
Fairfax	\$0	\$0	\$0	\$468,600	\$2,000,400	\$1,966,800	\$2,580,600	\$1,591,200	\$387,600	\$0	\$0	\$8,995,200	

**Purpose:** To upgrade the electrical systems to support the safety and reliability of the WRRF's electrical grid and related infrastructure.

**Background:** As electrical equipment ages and nears the end of its useful life equipment performance may decline or become unreliable.

Project Components: TBD. May include the assessment of the existing electrical system and/or components thereof and the identification, design, and

implementation of upgrades such as switchgear replacements.

	Benefits	Strategic Outcome Area
•	To support plant reliability and safety	Operational Excellence
•	To reduce plant energy consumption	Operational Excellence
	Key Milestones for FY 2024	Impact on Operations or Community
•	None	Temporary impacts during upgrade implementation
	External or Internal Adopted Plan or Recommendation	Changes from Prior Year CIP
•	None	None.

			C	entrate F	Pretreatn	nent Fac	ility Imp	rovemen	ts			
Managi	ng Departme	ent	Project Location			Program	and Project	Category	Estin	Lifetime Budget		
						WRF	RF Improvem	nents				\$19,900,000
Operation	s & Mainten	ance	WRRF			O Alex Only			N/A			Grant/Debt Funded?
							<b>●</b> Joint Use					
Expenditure	Prior Years*	FY 2024	FY 2025	FY 2026	FY 2027	FY 2028	FY 2029	FY 2030	FY 2031	FY 2032	FY 2033	10 Yr. Total
Total	\$0	\$500,000	\$5,200,000	\$7,000,000	\$6,000,000	\$200,000	\$200,000	\$200,000	\$200,000	\$200,000	\$200,000	\$19,900,000
Financing												
AlexRenew	\$0	\$200,000	\$2,080,000	\$2,800,000	\$2,400,000	\$80,000	\$80,000	\$80,000	\$80,000	\$80,000	\$80,000	\$7,960,000
Fairfax	\$0	\$300,000	\$3,120,000	\$4,200,000	\$3,600,000	\$120,000	\$120,000	\$120,000	\$120,000	\$120,000	\$120,000	\$11,940,000
					Project Desc	ription and	Justification	1				

**Purpose:** To improve the centrate pretreatment process.

Background: The centrate pretreatment facility uses the DEMON process to reduce the nitrogen content of the dewatered centrate before it returned to the BRBs.

Process improvements are needed to increase system efficiency and performance.

**Project Components:** TBD. May include replacement of system components such as the cyclone feed pumps and the centrate transfer piping.

Benefits	Strategic Outcome Area
<ul> <li>Increase reliability of the system/reduced system downtime and maintenance.</li> </ul>	Operational Excellence
Key Milestones for FY 2024	Impact on Operations or Community
Implement process improvements.	Temporary impacts during implementation of improvements/upgrades
External or Internal Adopted Plan or Recommendation	Changes from Prior Year CIP
<ul> <li>Centrate Pre-Treatment Recycle Pumps Performance Deterioration TM (CH2M, May 2016)</li> <li>Summary of Centrate Pre-Treatment Blower Failure Investigation,</li> <li>Evaluation and Recommendations TM (CH2M, February 2017)</li> </ul>	Project start moved to FY 2024

	Centrifuge Upgrade Project												
Managii	ng Departme	ent	Project Location			Program	Program and Project Category			Estimated Useful Life			
						WRF	RF Improvem	nents				\$15,110,000	
En	gineering		WRRF			O Alex Only			N/A			Grant/Debt Funded?	
						Joint Use						No	
Expenditure	Prior Years*	FY 2024	FY 2025	FY 2026	FY 2027	FY 2028	FY 2029	FY 2030	FY 2031	FY 2032	FY 2033	10 Yr. Total	
Total	\$0	\$500,000	\$2,922,000	\$0	\$2,922,000	\$0	\$2,922,000	\$0	\$2,922,000	\$0	\$2,922,000	\$15,110,000	
Financing													
AlexRenew	\$0	\$200,000	\$1,168,800	\$0	\$1,168,800	\$0	\$1,168,800	\$0	\$1,168,800	\$0	\$1,168,800	\$6,044,000	
Fairfax	\$0	\$300,000	\$1,753,200	\$0	\$1,753,200	\$0	\$1,753,200	\$0	\$1,753,200	\$0	\$1,753,200	\$9,066,000	
					Project Desc	ription and	Justification	1					

Purpose: To replace the existing dewatering and thickening centrifuges.

**Background:** Four thickening centrifuges (two duty, two standby) are used to thicken waste activated sludge (WAS) and three dewatering centrifuges (two duty, one standby) are used to dewater digested sludge. Both systems are part of the WRRF's solids handling process and were placed into service in 2003.

Components of both systems are expected to reach the end of their useful lives in the next few years and replacement is needed.

**Project Components:** May include centrifuges and associated appurtenances.

i i o di i o i i o i i o i i o i i o i i o i i o i o i o i o i o i o i o i o i o i o i o i o i o i o i o i o i	
Benefits	Strategic Outcome Area
Maintains solids process performance.	Operational Excellence
Key Milestones for FY 2024	Impact on Operations or Community
Centrifuge drive replacement.	Temporary impacts during implementation of upgrades
External or Internal Adopted Plan or Recommendation	Changes from Prior Year CIP
Planned equipment replacement.	Change in timing of rehabilitation

	Tertiary Upgrades												
Managi	Managing Department				Project Location			Category	Estir	Lifetime Budget			
En	gineering		Buildings G/3, G/4, G/5, G/6			WRRF Improvements  O Alex Only  Soint Use				\$37,223,000  Grant/Debt Funded?			
Expenditure	Prior Years*	FY 2024	FY 2025	FY 2026	FY 2027	FY 2028	FY 2029	FY 2030	FY 2031	FY 2032	FY 2033	10 Yr. Total	
Total	\$223,000	\$1,000,000	\$3,000,000	\$11,000,000	\$10,800,000	\$8,200,000	\$3,000,000	\$0	\$0	\$0	\$0	\$37,000,000	
Financing													
AlexRenew	\$89,200	\$400,000	\$1,200,000	\$4,400,000	\$4,320,000	\$3,280,000	\$1,200,000	\$0	\$0	\$0	\$0	\$14,800,000	
Fairfax	\$133,800	\$600,000	\$1,800,000	\$6,600,000	\$6,480,000	\$4,920,000	\$1,800,000	\$0	\$0	\$0	\$0	\$22,200,000	
		Project Description and Justification											

Purpose:

To maintain efficient and effective tertiary treatment.

Background:

The tertiary treatment systems at the WRRF are aging and in need of repair and/or modification to ensure efficient and effective operation. A condition assessment of tertiary filters 1-12 has been completed and additional assessments of filters 13-22 and the tertiary settling tanks (TSTs) are needed. Any identified deficiencies, or recommended system improvements, need to be addressed to ensure efficient system operation.

**Project Components:** Design and construction of tertiary system improvements.

Benefits	Strategic Outcome Area
Improved tertiary system performance and reliability	Operational Excellence
Key Milestones for FY 2024	Impact on Operations or Community
Assessment and design of tertiary system improvements	Temporary impacts to staff during construction
External or Internal Adopted Plan or Recommendation	Changes from Prior Year CIP
Condition Assessment and Proposed Repair Plan Technical     Memorandum: AlexRenew Effluent Filters and Primary Settling     Tank Effluent Channel (BOA 20-001B-01, Task 3)	Expanded the components of the tertiary system to be included in the assessment/upgrades.

	Plant Effluent Water (W3) Systems Improvements											
Managir	ng Departme	ent	Pr	oject Locatio	on	Program and Project Category			Estin	Lifetime Budget		
En	Engineering			Building F		WRRF Improvements  O Alex Only  O Joint Use			10 years			\$4,142,747  Grant/Debt Funded?
Expenditure	Prior Years*	FY 2024	FY 2025	FY 2026	FY 2027	FY 2028	FY 2029	FY 2030	FY 2031	FY 2032	FY 2033	10 Yr. Total
Total	\$400,000	\$1,027,425	\$906,255	\$1,736,438	\$0	\$31,907	\$0	\$0	\$0	\$40,722	\$0	\$3,742,747
Financing												
AlexRenew	\$160,000	\$410,970	\$362,502	\$694,575	\$0	\$12,763	\$0	\$0	\$0	\$16,289	\$0	\$1,497,099
Fairfax	\$240,000	\$616,455	\$543,753	\$1,041,863	\$0	\$19,144	\$0	\$0	\$0	\$24,433	\$0	\$2,245,648

**Purpose:** To upgrade components of the plant water (W3) system.

Background: An evaluation of the W3 system was previously performed and identified recommended improvements to increase system efficiency. These

recommendations include: operational changes, additional studies, and system upgrades.

Project Components: Pressure monitoring equipment, booster pump enhancements, automated valves & switches, SCADA-integrated flow meters, testing of

**Project Description and Justification** 

meters and pumps, isolation valves, future condition assessments, and pump system upgrades.

Procurement Method: TBD

Benefits
Operational Excellence

Key Milestones for FY 2024
Impact on Operations or Community
Install new meters and equipment
Conduct Performance Testing for W3 Pumps

External or Internal Adopted Plan or Recommendation

W3/RW System Performance Evaluation - Existing & Planned Demands Through 2025 (BOA 20-001-D\_05)

Strategic Outcome Area

Operational Excellence

Impact on Operations or Community

Temporary impacts to staff during construction

Changes from Prior Year CIP

None

	HMI Upgrade											
Managir	ng Departme	ent	Pr	oject Locati	on	Program and Project Category			Estin	Lifetime Budget		
						WRF	RF Improvem	nents		\$4,256,434		
Informat	ion Technolo	ogy	Various			O Alex O	nly			Grant/Debt Funded?		
						Joint Use						No
Expenditure	Prior Years*	FY 2024	FY 2025	FY 2026	FY 2027	FY 2028	FY 2029	FY 2030	FY 2031	FY 2032	FY 2033	10 Yr. Total
Total	\$1,600,000	\$1,875,130	\$781,304	\$0	\$0	\$0	\$0	\$0	\$0	\$0	\$0	\$2,656,434
Financing												
AlexRenew	\$640,000	\$750,052	\$312,522	\$0	\$0	\$0	\$0	\$0	\$0	\$0	\$0	\$1,062,574
Fairfax	\$960,000	\$1,125,078	\$468,783	\$0	\$0	\$0	\$0	\$0	\$0	\$0	\$0	\$1,593,861

Purpose: To upgrade and modify the Human Machine Interface (HMI) applications associated with the WRRF's supervisory control and data acquisition (SCADA)

system.

**Background:** The current HMI application is obsolete. The HMI screens and PLC code need to be upgraded to meet current industry standards.

**Project Components:** Replacement of WinCC with Factory Talk View SE.

**Procurement Method:** Existing contract.

Benefits	Strategic Outcome Area
<ul> <li>HMI that meets current industry standards and be</li> <li>Improved user experience, system stability, and for</li> </ul>	()nerational Excellence
Key Milestones for FY 2024	Impact on Operations or Community
<ul> <li>Modify the HMI associated with the PLCs upgrade part of the PLC Upgrade/Replacement Project</li> </ul>	Temporary impacts during implementation of upgrades
External or Internal Adopted Plan or Recomme	ndation Changes from Prior Year CIP
2016 SCADA Master Plan	Extension of project schedule

	Information Technology Projects												
Managir	ng Departme	ent	Pr	oject Locati	on	Program and Project Category			Estin	Lifetime Budget			
Informat	Various			WRF	RF Improvem	nents		\$26,900,000  Grant/Debt Funded?					
	illioniation roomiology						Joint Use			5 years			
Expenditure	Prior Years*	FY 2024	FY 2025	FY 2026	FY 2027	FY 2028	FY 2029	FY 2030	FY 2031	FY 2032	FY 2033	10 Yr. Total	
Total	\$6,000,000	\$7,000,000	\$2,400,000	\$2,450,000	\$2,150,000	\$1,150,000	\$1,150,000	\$1,150,000	\$1,150,000	\$1,150,000	\$1,150,000	\$20,900,000	
Financing													
AlexRenew	\$2,400,000	\$2,800,000	\$960,000	\$980,000	\$860,000	\$460,000	\$460,000	\$460,000	\$460,000	\$460,000	\$460,000	\$8,360,000	
Fairfax	\$3,600,000	\$4,200,000	\$1,440,000	\$1,470,000	\$1,290,000	\$690,000	\$690,000	\$690,000	\$690,000	\$690,000	\$690,000	\$12,540,000	

Project Description and Justification

To fund ongoing lifecycle replacement and expansion of information technology assets.

Background: AlexRenew's infrastructure assets are approaching end of life and will no longer be supported by vendor.

Project Components: TBD. May include: Cybersecurity enhancements, application upgrades like CMMS, LIMS, HVAC, SCADA. Hardware upgrades of switches,

routers, access points, servers, and general infrastructure. Telecom and communication upgrades like VOIP, Call Managers. Battery and

UPS replacements along with workstations and end user devices. Storage including primary and backup datacenters.

Procurement Method: Various existing contracts

Purpose:

Benefits	Strategic Outcome Area				
Increased cybersecurity     Upgrades to supported versions of hardware and software	Operational Excellence				
Key Milestones for FY 2024	Impact on Operations or Community				
Enhance cybersecurity through upgrading datacenters and network     Upgrade applications	Increased stability of environment     Increased network security     Increased productivity				
External or Internal Adopted Plan or Recommendation	Changes from Prior Year CIP				
• N/A	Continuous efforts to support project upgrades				

	Main Campus Galleries Improvements											
Managing Department			Project Location			Program and Project Category			Estimated Useful Life			Lifetime Budget
Engineering			WRRF			WRRF Improvements  O Alex Only  O Joint Use			10 years			\$1,300,000  Grant/Debt Funded?
Expenditure	Prior Years*	FY 2024	FY 2025	FY 2026	FY 2027	FY 2028	FY 2029	FY 2030	FY 2031	FY 2032	FY 2033	10 Yr. Total
Total	\$0	\$0	\$0	\$0	\$0	\$500,000	\$500,000	\$300,000	\$0	\$0	\$0	\$1,300,000
Financing												
AlexRenew	\$0	\$0	\$0	\$0	\$0	\$200,000	\$200,000	\$120,000	\$0	\$0	\$0	\$520,000
Fairfax	\$0	\$0	\$0	\$0	\$0	\$300,000	\$300,000	\$180,000	\$0	\$0	\$0	\$780,000
	Project Description and Justification											

Purpose: To improve AlexRenew's WRRF galleries.

Background: AlexRenew's WRRF houses a series of underground, walkable, pipe galleries. Some of these were constructed as early as the 1950s and house mechanical and electrical utilities and piping. This project involves carrying out the recommended rehabilitation tasks previously identified during the

creation of the gallery map.

Project Components: TBD
Procurement Method: TBD

Benefits	Strategic Outcome Area					
To maintain/improve existing assets.	Operational Excellence					
Key Milestones for FY 2024	Impact on Operations or Community					
None	Reduce future maintenance costs and renew existing assets					
External or Internal Adopted Plan or Recommendation	Changes from Prior Year CIP					
• TBD	Project start moved to FY28.					

	Preliminary/Primary System Upgrades											
Managing Department			Project Location			Program and Project Category			Estimated Useful Life			Lifetime Budget
Engineering				Building A Building K		WRF  O Alex Or  O Joint U	•	nents		20 years		\$81,650,000  Grant/Debt Funded?
Expenditure	Prior Years*	FY 2024	FY 2025	FY 2026	FY 2027	FY 2028	FY 2029	FY 2030	FY 2031	FY 2032	FY 2033	10 Yr. Total
Total	\$1,250,000	\$3,000,000	\$7,000,000	\$17,600,000	\$17,600,000	\$17,600,000	\$17,600,000	\$0	\$0	\$0	\$0	\$80,400,000
Financing												
AlexRenew	\$500,000	\$1,200,000	\$2,800,000	\$7,040,000	\$7,040,000	\$7,040,000	\$7,040,000	\$0	\$0	\$0	\$0	\$32,160,000
Fairfax	\$750,000	\$1,800,000	\$4,200,000	\$10,560,000	\$10,560,000	\$10,560,000	\$10,560,000	\$0	\$0	\$0	\$0	\$48,240,000
	Project Description and Justification											

**Purpose:** To upgrade the WRRF's aging Preliminary and Primary Treatment Systems.

Background: Many of the system components of the Preliminary and Primary Treatment Systems are reaching the end of their useful life. The Preliminary/Primary

System Upgrade (PPSU) study identified needed upgrades. The project is expected to be designed and constructed in phases.

**Project Components:** Design of Phase 1 recommendations

**Procurement Method:** Existing contract for design and ITB for construction

	Benefits	Strategic Outcome Area					
•	Improved reliability and resiliency of preliminary/primary systems	Operational Excellence					
	Key Milestones for FY 2024	Impact on Operations or Community					
•	Complete phase I design	Temporary impacts during construction of upgrades					
	External or Internal Adopted Plan or Recommendation	Changes from Prior Year CIP					
•	None	• N/A					

	Primary Settling Tank Rehabilitation											
Managi	ng Departme	ent	Project Location			Program and Project Category			Estimated Useful Life			Lifetime Budget
Engineering			Primary Settling Tanks 1 through 8			WRRF Improvements  O Alex Only			20 years			\$5,380,000  Grant/Debt Funded?
Expenditure	Prior Years*	FY 2024	FY 2025 FY 2026 FY 2027		Joint Use  FY 2028		FY 2030	FY 2031 FY 2032 FY 2033			No 10 Yr. Total	
Total	\$3,380,000	\$2,000,000	\$0	\$0	\$0	\$0	\$0	\$0	\$0	\$0	\$0	\$2,000,000
Financing												
AlexRenew	\$1,352,000	\$800,000	\$0	\$0 \$0 \$0		\$0	\$0	\$0	\$0	\$0	\$0	\$800,000
Fairfax	\$2,028,000	\$1,200,000	\$0	\$0	\$0	\$0	\$0	\$0	\$0	\$0	\$0	\$1,200,000
	Project Description and Justification											

**Purpose:** To replace chain and flight equipment in the Primary Settling Tanks.

Background: There are eight (8) Primary Settling Tanks (PST). The existing chain and flights in six (6) of these tanks are nearing the end of their useful life. This

equipment is critical to the removal of solids/scum from the PSTs.

Project Components: New drive chain, new longitudinal & cross collector mechanisms, new drive units, new sprocket motion monitoring system, new control

stations for PST 5-8, and other miscellaneous parts replacements. Project also includes necessary electrical and structural modifications,

engineering support, SCADA integration, and associated startup, certification, training, etc.

**Procurement Method:** Existing contract for design, ITB for construction

Benefits	Strategic Outcome Area
Improve the overall performance, reliability, and efficiency of the PSTs	Operational Excellence
Key Milestones for FY 2024	Impact on Operations or Community
Complete equipment installation	Maintain performance of the treatment process
External or Internal Adopted Plan or Recommendation	Changes from Prior Year CIP
• N/A	None

	Reclaimed Water System Upgrade											
Managing Department			Project Location			Program and Project Category			Estimated Useful Life			Lifetime Budget
Strategy and Policy Building F				WRRF Improvements  O Alex Only  Joint Use			TBD			\$2,109,474  Grant/Debt Funded?  No		
Expenditure	Prior Years*	FY 2024	FY 2025	FY 2026	FY 2027	FY 2028	FY 2029	FY 2030	FY 2031	FY 2032	FY 2033	10 Yr. Total
Total	\$0	\$158,760	\$951,568	\$999,146	\$0	\$0	\$0	\$0	\$0	\$0	\$0	\$2,109,474
Financing												
AlexRenew	\$0	\$63,504	\$380,627	\$380,627 \$399,658 \$0		\$0	\$0	\$0	\$0	\$0	\$0	\$843,790
Fairfax	\$0	\$95,256	\$570,941	\$599,488	\$0	\$0	\$0	\$0	\$0	\$0	\$0	\$1,265,684

**Purpose:** To asses and upgrade the reclaimed water system.

Background: AlexRenew's existing reclaimed water system is designed to treat a maximum of 2.0 MGD. It was placed into service in 2015 and needs to be

upgraded to meet future demands as well as ensure proper system performance. A system evaluation is in progress.

**Project Components:** TBD. May include design of: Pumps, motors, drives, upgraded UV and booster systems, instrumentation, and related improvements.

	Benefits	Strategic Outcome Area
•	Maintained system performance and reliability Increased system capacity	Operational Excellence
	Key Milestones for FY 2024	Impact on Operations or Community
•	Complete design of system upgrades	Temporary impacts during implementation of upgrades
	External or Internal Adopted Plan or Recommendation	Changes from Prior Year CIP
•	W3/RW System Performance Evaluation - Future Demands and Strategy Through 2031 (BOA 20-001-D_05)	• None

	Solids Process Upgrades											
Managir	ng Departme	ent	Pr	oject Locati	on	Program	and Project	Category	Estin	nated Usefu	Lifetime Budget	
						WRF	RF Improvem	nents				\$115,100,000
Engineering				WRRF		O Alex Only				N/A	Grant/Debt Funded?	
						<b>●</b> Joint Use						No
Expenditure	Prior Years*	FY 2024	FY 2025	FY 2026	FY 2027	FY 2028	FY 2029	FY 2030	FY 2031	FY 2032	FY 2033	10 Yr. Total
Total	\$1,100,000	\$4,000,000	\$5,000,000	\$5,000,000	\$10,000,000	\$15,000,000	\$15,000,000	\$15,000,000	\$15,000,000	\$15,000,000	\$15,000,000	\$114,000,000
Financing												
AlexRenew	\$440,000	\$1,600,000	\$2,000,000	\$2,000,000	\$4,000,000	\$6,000,000	\$6,000,000	\$6,000,000	\$6,000,000	\$6,000,000	\$6,000,000	\$45,600,000
Fairfax	\$660,000	\$2,400,000	\$3,000,000	\$3,000,000	\$6,000,000	\$9,000,000	\$9,000,000	\$9,000,000	\$9,000,000	\$9,000,000	\$9,000,000	\$68,400,000

Purpose: To improve solids handling at AlexRenew's WRRF.

Background: The WRRF's solids processes are currently being evaluated as part of a Solids Master Plan (SMP). The SMP will take a holistic look at the existing solids

processing system, including its performance and ability to meet current and future process needs. SMP recommendations will be made to improve solids handling, disposal and volume reduction options in the context of sustainability and regulatory drivers, available technologies, and best practices.

Short and long term solids improvement projects shall be implemented based on the results of the SMP recommendations.

Project Components: TBD
Procurement Method: TBD

Benefits	Strategic Outcome Area				
Ensure the longevity and performance of the WRRF biosolids system.	Operational Excellence				
Key Milestones for FY 2024	Impact on Operations or Community				
Complete the SMP and begin implementation of short term improvements	Temporary impacts during implementation of recommendations.				
External or Internal Adopted Plan or Recommendation	Changes from Prior Year CIP				
• TBD	Solids management projects consolidated into one program				

	Plantwide Sump/Drain System Updates											
Managir	ng Departme	ent	Pr	oject Locati	on	Program and Project Category			Estin	Lifetime Budget		
Engineering			WRRF			WRRF Improvements  O Alex Only  O Joint Use				\$4,200,000  Grant/Debt Funded?  No		
Expenditure	Prior Years*	FY 2024	FY 2025	FY 2026	FY 2027	FY 2028	FY 2029	FY 2030	FY 2031	FY 2032	FY 2033	10 Yr. Total
Total	\$0	\$200,000	\$500,000	\$500,000	\$3,000,000	\$0	\$0	\$0	\$0	\$0	\$0	\$4,200,000
Financing												
AlexRenew	\$0	\$80,000	\$200,000	\$200,000 \$200,000 \$1,200,000			\$0	\$0	\$0	\$0	\$0	\$1,680,000
Fairfax	\$0	\$120,000	\$300,000	\$300,000	\$1,800,000	\$0	\$0	\$0	\$0	\$0	\$0	\$2,520,000

**Purpose:** To evaluate the condition and performance of the WRRF's aging drain systems.

Background: A collection of sumps, trenches, and pipes exist to remove fluids from various areas of the WRRF. This project will assess the ability of the existing

drainage systems to operate efficiently and reliably and will implement system modifications as needed.

**Project Components:** Drain system assessment and modification.

Procurement Method: TBD

Benefits	Strategic Outcome Area
Improve the overall reliability and performance of the WRRF drainage network.	Operational Excellence
Key Milestones for FY 2024	Impact on Operations or Community
Complete condition assessment	Assessment work will need to be coordinated with O&M
Complete condition assessment	Temporary impacts during implementation of any recommendations
External or Internal Adopted Plan or Recommendation	Changes from Prior Year CIP
• N/A	New project in FY24

	Plantwide Chemical System Updates											
Managii	ng Departme	ent	Pr	oject Locati	on	Program	and Project	Category	Estin	Lifetime Budget		
						WRF	RF Improvem	nents		\$1,500,000		
Engineering			Ale	exRenew-WR	RF	O Alex Only				Grant/Debt Funded?		
						Joint Use						No
Expenditure	Prior Years*	FY 2024	FY 2025	FY 2026	FY 2027	FY 2028	FY 2029	FY 2030	FY 2031	FY 2032	FY 2033	10 Yr. Total
Total	\$0	\$500,000	\$500,000	\$500,000	\$0	\$0	\$0	\$0	\$0	\$0	\$0	\$1,500,000
Financing												
AlexRenew	\$0	\$200,000	\$200,000	\$200,000 \$200,000 \$0			\$0	\$0	\$0	\$0	\$0	\$600,000
Fairfax	\$0	\$300,000	\$300,000	\$300,000	\$0	\$0	\$0	\$0	\$0	\$0	\$0	\$900,000

To evaluate the condition and performance of the WRRF's aging chemical systems.

Background: Chemicals are widely used throughout treatment processes. The project will assess the abilty of the existing chemical systems to efficiently and reliably meet WRRF process needs and will implement system modifications as needed.

**Project Description and Justification** 

**Project Components:** Chemical system assessment and modification.

Procurement Method: To be determined

Purpose:

Benefits	Strategic Outcome Area
Improve the overall reliability and performance of the WRRF's chemical systems.	Operational Excellence
Key Milestones for FY 2024	Impact on Operations or Community
Complete the chemical system study	Temporary impacts to staff during construction
External or Internal Adopted Plan or Recommendation	Changes from Prior Year CIP
• N/A	New project for FY 2024

				Р	ower Dis	tribution	Monito	rs				
Managi	ng Departme	ent	Pr	oject Locati	on	Program	and Project	Category	Estir	nated Usefu	ıl Life	Lifetime Budget
						WRF	F Improven	nents		\$420,000		
En	gineering			WRRF		O Alex Only				10 years		Grant/Debt Funded?
						Joint U	se					No
Expenditure	Prior Years*	FY 2024	FY 2025	FY 2026	FY 2027	FY 2028	FY 2029	FY 2030	FY 2031	FY 2032	FY 2033	10 Yr. Total
Total	\$0	\$150,000	\$30,000	\$30,000	\$30,000	\$30,000	\$30,000	\$30,000	\$30,000	\$30,000	\$30,000	\$420,000
Financing												
AlexRenew	Renew \$0 \$60,000 \$12,000 \$12,000 \$12,000							\$12,000	\$12,000	\$12,000	\$12,000	\$168,000
Fairfax \$0 \$90,000 \$18,000 \$18,000 \$18,000							\$18,000	\$18,000	\$18,000	\$18,000	\$18,000	\$252,000
	Project Desc	cription and Justification vity and to network replacement of DH+ with Ethernet.										
Purpose: Background: Project Componerocurement Me	AlexRenew' unit system additional r	s SCADA sys s throughou nonitors ma Phased app	stem is equi it the plant. y be needec proach: prog	pped with e The current I in some ar ramming ar	lectrical pow	ver monitors bution moni r monitor au www.modules,	designed to tors are obs	o provide rea olete and re rmine the n	Il-time and I ly on proprious umber and I	nistorical ele etary commi location of a	unication te	sumption data for chnology and onitors needed. nents, and
		Benefit	ts					Stra	ategic Outc	ome Area		
make	ce the systen operational c ce understar	changes.			used to	Operation	onal Excelle	nce				
	Key Milestones for FY 2024							Impact or	Operation	s or Commu	inity	
needs for sus	<ul> <li>Develop a plan for phased power monitor updates based on data needs for sustainability and O&amp;M</li> <li>Conduct proof of concept conditioning</li> </ul>						A series of c		be necessar	y to transitio	on every dev	rice onto the
Extern	al or Interna	I Adopted P	lan or Reco	mmendatio	n	Changes from Prior Year CIP						
SCADA	Master Plar	1				• N	one					

	Warehouse and Inventory Upgrades											
Managi	ng Departme	ent	Project Location			Program	and Project	Category	Estir	Lifetime Budget		
En	gineering		WRRF			Improvement, Rehab., & Replacement (IRR)  O Alex Only  Soint Use				\$5,000,000  Grant/Debt Funded?  No		
Expenditure	Prior Years*	FY 2024	FY 2025	FY 2026	FY 2027	FY 2028	FY 2029	FY 2030	FY 2031	FY 2032	FY 2033	10 Yr. Total
Total	\$0	\$1,500,000	\$2,000,000	\$1,500,000	\$0	\$0	\$0	\$0	\$0	\$0	\$0	\$5,000,000
Financing												
AlexRenew	\$0	\$600,000	\$800,000	\$800,000 \$600,000 \$0			\$0	\$0	\$0	\$0	\$0	\$2,000,000
Fairfax	airfax \$0 \$900,000 \$1,200,000 \$900,000 \$0					\$0 \$0 \$0			\$0	\$0	\$0	\$3,000,000
	Project Description and Justification											

**Purpose:** To create a centralized warehouse.

Background: AlexRenew currently maintains a "just-in time" facility in Building G that houses small, often used and replaced parts and equipment. Supply chain

issues in recent years have highlighted the need purchase and store critical, but less frequently replaced equipment and parts with lengthy lead times. More storage space is needed to facilitate this. In addition, large critical parts and assets are housed in a variety of WRRF locations around the facility.

In addition to more storage space, AlexRenew desires to bring as much inventory as possible into one central location.

Project Components: Warehouse feasibility study

Procurement Method: Engineering BOA and future competitively bid contracts as appropriate

_ #i	
Benefits	Strategic Outcome Area
Improved inventory control and security     Facilities WRRF reliability	Effective Financial Stewardship
Key Milestones for FY 2024	Impact on Operations or Community
Continued Study of Building F warehouse feasibility	Improved parts access and storage
External or Internal Adopted Plan or Recommendation	Changes from Prior Year CIP
• TBD	• N/A

	Secondary Settling Tanks Refurbishment											
Managii	ng Departme	ent	Pr	oject Locati	on	Program	and Project	Category	Estin	Lifetime Budget		
						WRF	RF Improvem	nents		\$4,000,000		
Operations & Maintenance			Secondary Settling Tanks 1 through 6			O Alex Only				Grant/Debt Funded?		
						Joint Use						No
Expenditure	Prior Years*	FY 2024	FY 2025	FY 2026	FY 2027	FY 2028	FY 2029	FY 2030	FY 2031	FY 2032	FY 2033	10 Yr. Total
Total	\$0	\$2,000,000	\$2,000,000	\$0	\$0	\$0	\$0	\$0	\$0	\$0	\$0	\$4,000,000
Financing												
AlexRenew	\$0	\$800,000	\$800,000	\$800,000 \$0 \$0			\$0	\$0	\$0	\$0	\$0	\$1,600,000
Fairfax	\$0	\$1,200,000	\$1,200,000	\$0	\$0	\$0	\$0	\$0	\$0	\$0	\$0	\$2,400,000

**Purpose:** To replace the chain and flight equipment in the secondary settling tanks (SSTs).

Background: There are six (6) secondary settling tanks consisting of four (4) cells each. The existing chain and flights in these tanks are nearing the end of their

useful life. This equipment is critical to the removal of sediment/scum from the SSTs.

**Project Components:** Chains, flight and associated appurtenances.

Procurement Method: TBD

Benefits	Strategic Outcome Area
Improve the overall performance, reliability, and efficiency of the SSTs	Operational Excellence
Key Milestones for FY 2024	Impact on Operations or Community
Replacement of existing equipment	Maintain performance of the treatment process
External or Internal Adopted Plan or Recommendation	Changes from Prior Year CIP
None.	None.

	Security Services During Construction												
Managi	ng Departme	ent	Project Location			Program	and Project	Category	Estir	Lifetime Budget			
							RF Improvem	ents		\$3,400,000 Grant/Debt			
	Safety		WRRF			O Alex Only			5 years			Funded?	
							Joint Use						
Expenditure	Prior Years*	FY 2024	FY 2025	FY 2026	FY 2027	FY 2028	FY 2029	FY 2030	FY 2031	FY 2032	FY 2033	10 Yr. Total	
Total	\$1,350,000	\$550,000	\$550,000	\$550,000	\$0	\$0	\$0	\$0	\$0	\$0	\$0	\$1,650,000	
Financing	Inancing												
lexRenew \$540,000 \$220,000 \$220,000 \$220,000				\$0	\$0	\$0	\$0	\$0	\$0	\$0	\$660,000		
Fairfax	airfax \$810,000 \$330,000 \$330,000 \$0						\$0 \$0 \$0			\$0	\$0	\$990,000	
	Project Description and Justification												

To maintain security measures during the ongoing RiverRenew Tunnel Project.

**Background:** Additional security is necessary during the ongoing RiverRenew Tunnel project to provide a safe, secure and reliable work environment for AlexRenew.

Project Components: Security services
Procurement Method: Existing contract

Purpose:

Benefits	Strategic Outcome Area
Maintenance of safety and security during the ongoing RiverRenew	
Tunnel Project	Public Engagement and Trust
A safe and reliable work environment for all employees	
Key Milestones for FY 2024	Impact on Operations or Community
Maintain efficient security services during the start of tunnel boring	Enhances safety and security for staff, contractors, and the surrounding
activities at the WRRF.	community
External or Internal Adopted Plan or Recommendation	Changes from Prior Year CIP
None.	None.

	Environmental Center 5th Floor Build-out											
Managiı	ng Departme	ent	Project Location			Program and Project Category			Estin	Lifetime Budget		
Communications and External Programs			Environmental Center			Other  O Alex Only  Joint Use				\$4,000,000  Grant/Debt Funded?  Undetermined		
Expenditure	Prior Years*	FY 2024	FY 2025	FY 2026	FY 2027	FY 2028	FY 2029	FY 2030	FY 2031	FY 2032	FY 2033	10 Yr. Total
Total	\$0	\$1,000,000	\$2,000,000	\$1,000,000	\$0	\$0	\$0	\$0	\$0	\$0	\$0	\$4,000,000
Financing												
AlexRenew	\$0	\$510,000	\$1,020,000	1,020,000 \$510,000 \$0			\$0	\$0	\$0	\$0	\$0	\$2,040,000
Fairfax	\$0	\$490,000	\$980,000	\$490,000	\$0	\$0	\$0	\$0	\$0	\$0	\$0	\$1,960,000

**Purpose:** To complete the build out of the 5th floor of the Environmental Center (EC).

Background: When the EC was built, the 5th floor was not built out to provide flexibility for future needs. With expansion and growth of the AlexRenew team, there

is need to complete and furnish the 5th floor.

Project Components: Design and construction

Procurement Method: TBD

	Benefits	Strategic Outcome Area							
•	Optimize use of existing infrastructure and space	Public Engagement and Trust							
	Key Milestones for FY 2024	Impact on Operations or Community							
•	Design of the 5th floor space	Increased usage of facilities and building space							
	External or Internal Adopted Plan or Recommendation	Changes from Prior Year CIP							
•	TBD	Budget modifications.							

South Carlyle Partnership												
Managir	Project Location			Program	Program and Project Category			Estimated Useful Life				
							Other			\$1,100,000		
Communications and External Programs			Environmental Center and Carlyle Plaza			O Alex O	nly		40 years			Grant/Debt Funded?
							Joint Use					
Expenditure	Prior Years*	FY 2024	FY 2025	FY 2026	FY 2027	FY 2028	FY 2029	FY 2030	FY 2031	FY 2032	FY 2033	10 Yr. Total
Total	\$0	\$0	\$0	\$200,000	\$300,000	\$300,000	\$300,000	\$0	\$0	\$0	\$0	\$1,100,000
Financing												
AlexRenew	\$0	\$0	\$0	\$0 \$80,000 \$120,000			\$120,000	\$0	\$0	\$0	\$0	\$440,000
Fairfax	\$0	\$0	\$0	\$120,000	\$180,000	\$180,000	\$180,000	\$0	\$0	\$0	\$0	\$660,000

Purpose: To provide engineering and/or construction services related to physically connecting the planned Carlyle Plaza II development to the AlexRenew

**Environmental Center (EC).** 

Background: The AlexRenew EC was designed to connect to the future Carlyle Plaza II development (north of Limerick St). Carlyle Plaza II will provide additional

public park space and supports the Eisenhower East Small Area Plan for connecting open spaces. The Carlyle Plaza II site is currently in use by the RiverRenew Tunnel Project and the Carlyle Plaza II development will begin following completion of the Tunnel Project. The proposed design includes a

park that connects Carlyle Plaza II to the green roof above the EC's garage.

Project Components: TBD
Procurement Method: TBD

Benefits	Strategic Outcome Area								
Facilitates proper coordination of physical connections to AlexRenew infrastructure.	Watershed Stewardship								
Key Milestones for FY 2024	Impact on Operations or Community								
None	Supports the City's Eisenhower East Small Area Plan for connecting open spaces								
External or Internal Adopted Plan or Recommendation	Changes from Prior Year CIP								
• TBD	Budget modifications.								

	Environmental Center Lobby Upgrades												
Managi	ng Departme	ent	Project Location			Program	Program and Project Category			Estimated Useful Life			
Communications	Envii	onmental C	enter	Other  O Alex Only  Joint Use			10 years			\$500,000  Grant/Debt Funded?			
Expenditure	Prior Years*	FY 2024	FY 2025	FY 2026	FY 2027	FY 2028	FY 2029	FY 2030	FY 2031	FY 2032	FY 2033	10 Yr. Total	
Total	\$0	\$0	\$500,000	\$0	\$0	\$0	\$0	\$0	\$0	\$0	\$0	\$500,000	
Financing													
AlexRenew	\$0	\$0	\$255,000	\$255,000 \$0 \$0			\$0	\$0	\$0	\$0	\$0	\$255,000	
Fairfax	\$0	\$0	\$245,000	\$0	\$0	\$0	\$0	\$0	\$0	\$0	\$0	\$245,000	
					Project Desc	cription and	Justification						

**Purpose:** To update the educational exhibits in the Environmental Center Lobby to include RiverRenew.

Background: The Environmental Center's educational exhibits in the lobby have been a highly used space at educating visitors about the important work AlexRenew does. Updating these static exhibits provides more educational opportunities for community members.

**Project Components:** Design, permitting, and installation of exhibits

Procurement Method: TBD

Benefits	Strategic Outcome Area							
Expands educational exhibits for community members to engage with AlexRenew's mission	Public Engagement and Trust							
Key Milestones for FY 2024	Impact on Operations or Community							
None	Increased value to community and usage of facilities.							
External or Internal Adopted Plan or Recommendation	Changes from Prior Year CIP							
• TBD	Moved start to after RiverRenew is largely complete							

	Regulatory Analyses												
Managii	ng Departme	ent	Project Location			Program and Project Category			Estin	Lifetime Budget			
Strate	gy and Policy	у	Various			Other  O Alex Only				\$1,025,000  Grant/Debt Funded?			
						Joint Use						<click select="" to=""></click>	
Expenditure	Prior Years*	FY 2024	FY 2025	FY 2026	FY 2027	FY 2028	FY 2029	FY 2030	FY 2031	FY 2032	FY 2033	10 Yr. Total	
Total	\$0	\$175,000	\$400,000	\$100,000	\$50,000	\$50,000	\$50,000	\$50,000	\$50,000	\$50,000	\$50,000	\$1,025,000	
Financing	Financing												
AlexRenew	\$0	\$70,000	\$160,000	\$40,000	\$20,000	\$20,000	\$20,000	\$20,000	\$20,000	\$20,000	\$20,000	\$410,000	
Fairfax	\$0	\$105,000	\$240,000	\$60,000	\$30,000	\$30,000	\$30,000	\$30,000	\$30,000	\$30,000	\$30,000	\$615,000	

Purpose: To perform/support research related to regulatory drivers such as emerging contaminants.

Background: As new contaminants of concern are discovered, regulations often evolve to address them. Research is needed identify and to stay on top of

regulatory drivers as well as to develop/test ways to respond to them.

Project Components: TBD. May include: Organizational Readiness Assessment, Laboratory Feasibility Analysis, Process/Engineering Analysis, UV Disinfection

Testing, EPA/State Regulations, Treatment Technology Review, and/or Human Capital Analysis.

Procurement Method: TBD

Benefits	Strategic Outcome Area
Improve organizational readiness to meet changing regulations.	Operational Excellence
Key Milestones for FY 2024	Impact on Operations or Community
Define research objectives	Improved ability to meet evolving regulations
External or Internal Adopted Plan or Recommendation	Changes from Prior Year CIP
• TBD	New Project

	Resiliency Initiatives													
Managir	ng Departme	ent	Project Location			Program	Program and Project Category			Estimated Useful Life				
Strate	gy and Polic	y	WRRF			WRRF Improvements  O Alex Only				\$2,247,000  Grant/Debt Funded?				
						Joint U	se					Undetermined		
Expenditure	Prior Years*	FY 2024	FY 2025	FY 2026	FY 2027	FY 2028	FY 2029	FY 2030	FY 2031	FY 2032	FY 2033	10 Yr. Total		
Total	\$0	\$243,000	\$489,000	\$150,000	\$445,000	\$325,000	\$95,000	\$500,000	\$0	\$0	\$0	\$2,247,000		
Financing	Financing Programme Progra													
AlexRenew	\$0	\$97,200	\$195,600	\$60,000	\$178,000	\$130,000	\$38,000	\$200,000	\$0	\$0	\$0	\$898,800		
Fairfax	\$0	\$145,800	\$293,400	\$90,000	\$267,000	\$195,000	\$57,000	\$300,000	\$0	\$0	\$0	\$1,348,200		

Purpose: To reduce energy consumption and greenhouse gas emissions to meet sustainability goals

Background: AlexRenew is working to reduce energy usage by 25% by 2025 and reduce greenhouse gas emissions by 50% by 2050 over the 2005 baseline period.

To successfully achieve these goals, AlexRenew will focus on projects to increase energy efficiency, generate renewable energy, reduce emissions

from operations, and bolster administrative processes supporting these projects.

Project Components: TBD
Procurement Method: TBD

Benefits	Strategic Outcome Area
<ul> <li>Progress renewable energy use and GHG reduction goals</li> <li>Increases resilience, reliability, and operability of AlexRenew facilities</li> </ul>	Watershed Stewardship
Key Milestones for FY 2024	Impact on Operations or Community
All-hazards vulnerability assessment	Supports AlexRenew's sustainability initiatives and commitment to
	environmental stewardship
External or Internal Adopted Plan or Recommendation	Changes from Prior Year CIP
City of Alexandria Environmental Action Plan 2040	
DOE Better Plants Challenge	None.
DOE Better Buildings Challenge	HOILC.
AlexRenew Building Energy Analysis (CH2M, 2016)	

	Stormwater System Upgrades												
Managi	ng Departme	ent	Project Location			Program	and Project	Category	Estir	Lifetime Budget			
						WRF	WRRF Improvements						
En	gineering		WRRF			O Alex Only				Grant/Debt Funded?			
							Joint Use						
Expenditure	Prior Years*	FY 2024	FY 2025	FY 2026	FY 2027	FY 2028	FY 2029	FY 2030	FY 2031	FY 2032	FY 2033	10 Yr. Total	
Total	\$0	\$0	\$50,000	\$400,000	\$400,000	\$0	\$0	\$0	\$0	\$0	\$0	\$850,000	
Financing													
AlexRenew	\$0	\$0	\$20,000 \$160,000 \$160,000			\$0	\$0	\$0	\$0	\$0	\$0	\$340,000	
Fairfax	\$0	\$0	\$30,000	\$240,000	\$240,000	\$0	\$0	\$0	\$0	\$0	\$0	\$510,000	
					Project Desc	cription and	Justification	1					

Purpose:

To implement stormwater best management practices (BMPs) in accordance with water quality and quantity needs.

Background:

The AlexRenew WRRF storm sewer system is subdivided into seven drainage areas that discharge directly to Hooffs Run, to the Virginia Department of Transportation (VDOT) sewer system, and to the City of Alexandria Municipal Separate Storm Sewer System (MS4). Given the expectations of more frequent and severe precipitation events, AlexRenew will continue to invest in sound stormwater management on its sites. This project involves an updated study and design to accommodate infrastructure changes since the original study of 2016 and the cost of construction and maintenance of stormwater BMPs.

Project Components: TBD. May include and assessment study, design and construction of stormwater BMP's, and regular maintenance/cleaning

Procurement Method: TBD

Benefits	Strategic Outcome Area
Alternative treatment facilities to support AlexRenew's sustainability initiatives and commitment to environmental stewardship	Watershed Stewardship
Key Milestones for FY 2024	Impact on Operations or Community
None.	<ul> <li>Potential to increase O&amp;M costs to annual cost of approximately 5% of construction costs</li> <li>Results in reduction of pollutant loading of permitted stormwater conveyed</li> </ul>
External or Internal Adopted Plan or Recommendation	Changes from Prior Year CIP
Stormwater Improvement Analysis Report for Alexandria Renew Enterprises (URS Corp, 2016)	Budget modifications

	RiverRenew Tunnel Project - Alex Only											
Managi	ng Departme	ent	Project Location			Program	Program and Project Category			nated Usefu	Lifetime Budget	
							RiverRenew	,			\$235,190,000	
Communications and External Programs			AlexRenew and Multiple Locations in Alexandria			Alex O	nly			100 years	Grant/Debt Funded?	
						O Joint U	O Joint Use				Yes	
Expenditure	Prior Years*	FY 2024	FY 2025	FY 2026	FY 2027	FY 2028	FY 2029	FY 2030	FY 2031	FY 2032	FY 2033	10 Yr. Total
Total	\$143,120,000	\$69,740,000	\$21,920,000	\$410,000		\$0	\$0	\$0	\$0	\$0	\$0	\$92,070,000
Financing												
AlexRenew	\$143,120,000	\$69,740,000	\$21,920,000 \$410,000 \$0			\$0	\$0	\$0	\$0	\$0	\$0	\$92,070,000
Fairfax		-		-		-	-	-	-	-	-	-
					Project Des	orintian and	Luctificatio					,

**Purpose:** To bring Alexandria's four existing combined sewer outfalls into compliance by July 1, 2025.

Background: In response to a 2017 Virginia law requiring Alexandria's four existing combined sewer outfalls be brought into compliance by July 1, 2025,

AlexRenew is constructing the RiverRenew Tunnel Project. The project will capture and convey combined sewage to AlexRenew for treatment.

Project Components: The RiverRenew Tunnel Project includes:

• Waterfront Tunnel: 2-mile long, 12'-0" diameter segmentally lined tunnel.

• Hooffs Run Interceptor: 2,700-foot long, 6'-0" open-cut sewer.

Four diversion chambers to direct combined sewer flows to the Waterfront Tunnel and Hooffs Run Interceptor.

• Four shafts ranging from 35-feet to 65-feet in diameter.

Tunnel Dewatering and Wet Weather Pumping Station: 20-mgd tunnel dewatering and 180-mgd wet weather pumping station, including

#### Procurement Method: Fixed-price design-build

r ixed-price design-build					
Benefits	Strategic Outcome Area				
Significant reduction of CSOs to local waterways     Site restoration includes community amenities in two locations	Watershed Stewardship				
Key Milestones for FY 2024	Impact on Operations or Community				
Continue waterfront tunnel mining.	Coordination with O&M and the community during construction.				
Installation of the Hoofs Run Interceptor.	<ul> <li>O&amp;M will operate and maintain pumping station once system is operational.</li> </ul>				
External or Internal Adopted Plan or Recommendation	Changes from Prior Year CIP				
Long Term Control Plan Update, Approved 2018	Budget modifications.				

RiverRenew Tunnel Project - Joint												
Managing Department			Project Location		Program and Project Category			Estimated Useful Life			Lifetime Budget	
Communications and External Programs		AlexRenew and Multiple Locations in Alexandria		RiverRenew			100 years			\$383,632,455		
				O Alex Only						Grant/Debt Funded?		
				Joint Use						Yes		
Expenditure	Prior Years*	FY 2024	FY 2025	FY 2026	FY 2027	FY 2028	FY 2029	FY 2030	FY 2031	FY 2032	FY 2033	10 Yr. Total
Total	\$214,728,958	\$92,540,094	\$64,083,403	\$10,330,000	\$1,950,000	\$0	\$0	\$0	\$0	\$0	\$0	\$168,903,497
Financing												
AlexRenew	\$193,141,438	\$78,333,477	\$54,095,127	\$8,414,568	\$780,000	\$0	\$0	\$0	\$0	\$0	\$0	\$141,623,172
Fairfax	\$21,587,520	\$14,206,617	\$9,988,276	\$1,915,428	\$1,170,000	\$0	\$0	\$0	\$0	\$0	\$0	\$27,280,321
Project Description and Justification												

Purpose: To bring Alexandria's four existing combined sewer outfalls into compliance by July 1, 2025.

In response to a 2017 Virginia law requiring Alexandria's four existing combined sewer outfalls be brought into compliance by July 1, 2025, Background:

AlexRenew is constructing the RiverRenew Tunnel Project. The project will capture and convey combined sewage to AlexRenew for treatment.

Project Components: The RiverRenew Tunnel Project includes:

• Waterfront Tunnel: 2-mile long, 12'-0" diameter segmentally lined tunnel.

• Hooffs Run Interceptor: 2,700-foot long, 6'-0" open-cut sewer.

Four diversion chambers to direct combined sewer flows to the Waterfront Tunnel and Hooffs Run Interceptor.

• Four shafts ranging from 35-feet to 65-feet in diameter.

Tunnel Dewatering and Wet Weather Pumping Station: 20-mgd tunnel dewatering and 180-mgd wet weather pumping station, including

#### Procurement Method: Fixed-price design-build

. 3					
Benefits	Strategic Outcome Area				
<ul> <li>Significant reduction of CSOs to local waterways</li> <li>Site restoration includes community amenities in two locations</li> </ul>	Watershed Stewardship				
Key Milestones for FY 2024	Impact on Operations or Community				
Continue waterfront tunnel mining.	Coordination with O&M and the community during construction.				
Installation of the Hoofs Run Interceptor.	<ul> <li>O&amp;M will operate and maintain pumping station once system is operational.</li> </ul>				
External or Internal Adopted Plan or Recommendation	Changes from Prior Year CIP				
Long Term Control Plan Update, Approved 2018	Budget modifications.				



THIS PAGE LEFT INTENTIONALLY BLANK.



#### **Section 15** Indenture and Financial Policy Compliance

The schedule below demonstrates AlexRenew's financial profile according to the budget projections, as measured by its two major financial metrics – cash reserves and debt service coverage.

As it relates to liquidity, AlexRenew's Indenture requires it to maintain at least 60 days cash on hand in the Operating Fund and an additional 60 days cash on hand in the General Reserve sub-fund, for a total cash reserve requirement of at least 120 days of operating expenses. As it relates to debt service coverage, AlexRenew's Indenture requires that net revenues cover annual debt service payments by 1.1x while the Financial Policies require a more stringent 1.5x. In both cases, the adopted FY24 budget forecasts compliance with these policies and indicate a healthy financial profile.

Table 15.1. Summary of Compliance with the Master Indenture of Trust and Financial Policy

Indenture and Financial Policy Compliance	Adopted	Proposed	Estimated	Estimated	Estimated	Estimated
indenture and Financial Folicy Compliance	FY2023	FY2024	FY2025	FY2026	FY2027	FY2028
Cash Reserve Requirement						
Operating Fund						
60 Days Current Year Budgeted Expenses	5,004,327	5,428,536	6,057,341	6,239,061	6,363,843	6,491,120
Projected Ending Balance	5,004,327	5,880,913	6,783,497	7,712,859	8,660,609	9,627,114
Excess (Deficiency)	-	452,377	726,156	1,473,798	2,296,767	3,135,994
General Reserve sub-Fund						
60 Days Current Year Budgeted Expenses	5,004,327	5,428,536	6,057,341	6,239,061	6,363,843	6,491,120
Projected Ending Balance	5,004,327	5,428,536	6,057,341	6,239,061	6,363,843	6,491,120
Excess (Deficiency)	-	-	-	-	-	-
Total Cash Reserve Requirement - 120 Days	10,008,655	10,857,073	12,114,683	12,478,124	12,727,686	12,982,240
Debt Service Coverage (DSC) Requirement						
Wastewater Treatment Charges	\$ 50,922,485	\$ 53.672.299	\$ 56,420,321	\$ 59,224,411	\$ 62,138,252	\$ 64,779,128
Fairfax County Operating Expense Charge	11,694,706	12,796,021	13,180,088	13,575,680	13,825,488	14,079,640
Interest Income	115,000	115,000	115,000	115,000	115,000	115,000
Gross Revenue Available for Debt Service	\$ 62,732,191	\$ 66,583,320	\$ 69,715,409	\$ 72,915,091	\$ 76,078,740	\$ 78,973,768
Operating Expenses	\$ (30.442.988)	\$ (33,023,593)	\$ (34,014,301)	\$ (35,034,730)	\$ (35,735,424)	\$ (36,450,133)
Net Revenues Available for Debt Service	\$ 31,789,203	\$ 33,059,727	\$ 35,201,108	\$ 37,380,361	\$ 39,843,315	\$ 42,023,635
Total Annual Debt Service	\$ 14,739,509	\$ 16,448,494	\$ 19,126,687	\$ 21,347,774	\$ 21,815,453	\$ 22,223,401
All-in Debt Service Coverage	2.16x	<u>2.02x</u>	<u>1.85x</u>	<u>1.76x</u>	<u>1.83x</u>	<u>1.90x</u>
Financial Policy Target	1.50x	1.50x	1.50x	1.50x	1.50x	1.50x
Indenture Target	1.10x	1.10x	1.10x	1.10x	1.10x	1.10x



THIS PAGE LEFT INTENTIONALLY BLANK.



### **Appendix A - Financial Policies**



THIS PAGE LEFT INTENTIONALLY BLANK.



#### Alexandria Sanitation Authority Financial Policies Adopted August 17, 2010 Affirmed April 19, 2022

The Alexandria Sanitation Authority (ASA or Authority) is a special purpose governmental unit created by the City Council of Alexandria, Virginia (City Council) in 1952 for the purpose of constructing, operating and maintaining a wastewater treatment system (System) for the City of Alexandria, Virginia (City). ASA is governed and administered by a Board of Directors (Board) with five members who serve staggered terms and are appointed by the City Council. The General Manager oversees ASA's operations and plans for the construction, maintenance, repair and financing of the System. ASA operates as an enterprise fund, has no taxing power and receives no financial assistance from the City.

ASA recognizes that one of the keys to sound financial management is the development of a formal financial policy. This view is confirmed by bond rating agencies, investors and the Government Finance Officers Association. Establishing formal financial policies is also a common practice among comparable water and wastewater authorities throughout the Commonwealth and the United States.

The financial policy is designed to help protect ASA's financial resources by:

- 1. Promoting sound financial management;
- 2. Guiding ASA and its managers in policy and debt issuance decisions;
- 3. Establishing appropriate levels of operating cash reserves;
- 4. Developing a system to efficiently finance necessary capital improvements;
- 5. Ensuring the legal and prudent use of ASA's debt issuance authority;
- 6. Providing a framework for ASA to achieve a strong credit rating, and
- 7. Maintaining reasonable and well justified levels of rates and fees in accordance with the financial policy.

In general, these financial policies are more restrictive and require higher standards than the legal requirements contained in the Master Indenture of Trust (Bond Indenture), which is the agreement between ASA and debt holders. These financial policies will be reviewed periodically and updated as appropriate.

The following are the financial policies that will guide ASA's financial management, capital planning and debt financing.

#### 1. Debt Service Coverage

a. For FY2011 through and including FY2013, ASA will adopt budgets that it projects will enable ASA to maintain annual debt service coverage (Coverage) of 1.40 times Net Revenues, as defined in the Bond Indenture, on all senior and parity debt. Beginning in FY2014 and thereafter, ASA will maintain Coverage of at least 1.50 times on all senior and parity debt.

#### 2. Reserves

- a. An important metric of ASA's financial flexibility is its liquidity as measured by available cash and reserves. These reserve policies identify amounts available for known risks and obligations and set minimum funding goals that may be used in emergency or other unexpected situations as they arise. The reserves represent an earmarking for budgetary and financial policy purposes. These reserves are in addition to existing legal reserves required by the Master Indenture of Trust (Bond Indenture) and any funds earmarked for capital improvements.
- b. ASA will maintain a balance equal to at least 120 days of the current years budgeted amount for operating and maintenance expenses. As required by the Bond Indenture, one sixth of the current year's budgeted amount for operating expenses (60 days) will be held in the Operating Fund. The remainder of the reserves will be held in the General Reserve Fund, a subfund of the General Fund. In the event the General Reserve Fund is used to provide funding for unanticipated expenses or otherwise drops below the policy level, the



General Manager will submit a plan in writing to the Board that will restore the General Reserve Fund to the policy level over a period not to exceed four years.

- c. All other funds will be funded as required by the Bond Indenture, with a summary as follows:
  - Senior Debt Service Fund: An amount that will cause the balance on deposit to be i. sufficient to pay the principal and interest on the respective payment dates.
  - ii. Improvement, Renewal and Replacement Fund (IRR): An amount equal to the Alexandria portion (40%) of the annual calculation of the required contribution to the IRR Fund.
  - General Fund: Any remaining amounts after the required deposits. iii.
  - Debt Service Reserve Fund: For senior debt, an amount equal to the Debt Service Reserve Fund Requirement as defined in the Bond Indenture. There is no Debt Service Reserve Fund Requirement for ASA's parity debt.
- d. When necessary and prudent, ASA may create additional accounts within the Fund for specific purposes. These accounts could include accounts for capital projects, risk management and revenue stabilization, among others.

#### 3. Budgetary Principles

- a. Annual Operating Budget Proposals
  - Per Section 9.3 of the Bond Indenture, ASA is required to adopt a budget for the System for the ensuing fiscal year before the beginning of each fiscal year. The annual budget is required to be prepared in such a manner as to show in reasonable detail the estimated revenues, operating expenses, IRR amounts, debt service amounts, other costs and expenses and the amount of Net Revenues available to meet the Revenue Covenant per the Bond Indenture.
  - ii. In conjunction with the budget requirements in the Bond Indenture, the Board will strive to adopt an operating budget that:
    - 1. Is structurally balanced whereby current budgetary revenues are sufficient to meet current budgetary expenses (those that are ongoing in nature);
    - 2. Has fees and user charges at levels intended to support the direct and indirect cost of the activity:
    - 3. Sets fees and user charges with the intent to provide the lowest reasonable fees and user charges over time, not necessarily the lowest fees and user charges right now.
    - 4. Is at a level necessary to ensure the adequate maintenance and operations of the wastewater system;
    - 5. Includes amounts necessary to maintain the required reserve balances as defined in these policies:
    - 6. Enables ASA to meet the debt service coverage policy defined herein; and
    - 7. Funds at least 15 percent of its capital improvement program in cash.
    - iii. Capital Improvement Program (CIP)
      - 1. Each year ASA will adopt a ten-year CIP that identifies projects to be undertaken over next ten years to meet projected needs for infrastructure renewal. expansion, and replacing old or new facilities.
      - 2. The term of any debt financing will not exceed the aggregate useful lives of the related projects.
      - 3. The CIP will identify anticipated capital improvement costs and associated operating costs.
- b. Long-Range Financial Forecast
  - Beginning with the planning for the FY2012 budget and in each fiscal year thereafter, the General Manager will submit to the Board at least a three year financial forecast of anticipated revenues and expenses.

#### 4. Debt Management

a. ASA may issue long-term debt per the guidelines in this financial policy. Long-term borrowing will not be used to finance current operations. Long-term debt will be structured such that the term of financial obligations will not exceed the aggregate expected useful



- lives of the assets financed.
- b. Short-term borrowing may be utilized for the temporary funding of operational cash flow deficits or interim construction requirements.
- c. Permitted Debt by Type: ASA may issue the debt instruments described below. The most appropriate instrument for a proposed sale of debt shall Be determined by financing needs and expected market conditions at the time of sale.
  - ii. Lease Financing ASA may use lease financing for equipment if (i) it can be demonstrated that this is the most cost effective or appropriate way to secure financing, or (ii) on projects that do not warrant entry into the bond market.
  - iii. Bond Anticipation Notes (BANs) which include Commercial Paper, are typically an interim means of financing and, by their very nature, expose ASA to interest rate risk upon renewal. BANS may be used to (i) to finance projects until such time as the project or projects can be incorporated into a long-term bond sale, (ii) during times of high interest rates and when the expectation is that interest rates will stabilize in the future or trending downward, (iii) when market conditions are such that a BAN may be more readily received in the market than long-term debt, or (iv) on an interim basis during the construction period for a project until such time as the project is placed into service.
  - iv. Long-Term Revenue Bonds ASA may issue long-term revenue bonds to fund capital projects. These bonds may be issued by ASA in a number of ways, including, but not limited to, those listed below. ASA will evaluate multiple methods for issuing long-term revenue bonds and use the method that is most advantageous to ASA.
    - 1. ASA may issue the bonds through a public sale under its own name in the capital markets.
    - 2. ASA may issue the bonds through a private placement under its own name.
    - 3. ASA may issue the bonds to the Virginia Resources Authority (VRA) under one of VRA's loan programs.
  - v. Revenue Anticipation Notes (RANs) may be issued to meet ASA's operational cash flow needs.
  - vi. Lines of Credit may be considered as an alternative to other short-term borrowing options.
- d. Guidelines on Debt Issuance
  - i. Bond Indenture ASA will abide by the covenants contained in the Bond Indenture. ASA considers these covenants to be minimum requirements, and generally expects to exceed the requirements of each covenant.
  - ii. Authorization Prior to the issuance of debt, the Board will pass a resolution authorizing the financing arrangements and setting appropriate limits and parameters for the anticipated financing in accordance with applicable laws.
  - iii. Lowest Cost Financing ASA intends to pursue the lowest cost of financing within the parameters of these financial policies, the Bond Indenture and ASA's enabling legislation.
  - iv. Method of Issuance Prior to each debt issuance, ASA will evaluate the available methods of issuance and pursue the method of issuance that is most advantageous to ASA, whether a stand-alone issue by ASA or use of a third party financing approach such as Revolving Fund Loans or pooled borrowing programs available through the Virginia Resources Authority (VRA). Some considerations for evaluating the method of issuance, particularly when determining whether to issue debt through VRA or under ASA's name, include:
    - 1. Financing Cost. This analysis should evaluate the overall cost of the financing, including borrowing rates, upfront fees (such as the cost of obtaining a credit rating), whether a Debt Service Reserve Fund is required, ongoing costs and any other costs of the financing.
    - 2. Permitted Uses of Funds. Some project costs are not eligible to be funded through certain financing programs. For example, land purchase costs are not eligible to be funded through the Department of Environmental Quality's Revolving Loan Fund program that ASA has used in the past.



- 3. Structural Flexibility. When selecting a financing program, ASA will consider the flexibility of debt features available under each program. For example, ASA will consider how flexible repayment features, call provisions, and borrowing terms are under each program.
- v. Project Costs Prior to Debt Issue If project costs are incurred prior to the issuance of debt, the Board will pass a resolution documenting its intent to be reimbursed from bond proceeds as appropriate.
- vi. Variable Rate Debt (VRD) VRD carries inherent interest rate risk. Such securities historically have interest rates lower than long-term fixed rate—securities and offer the potential for lower debt service costs over the term of the bond issue. ASA will consider using VRD when it: (i) Improves matching of assets and liabilities, (ii) potentially lowers debt service costs, (iii) adds flexibility to ASA's capital structure, or (iv) diversifies ASA's investor base.
  - Debt service on VRD will be budgeted at a conservative rate based on historical fluctuations in interest activity and current market assumptions. Before issuing VRD, ASA will determine how potential spikes in the debt service will be funded and consider the impact of various interest rate scenarios on its financial position and on various debt ratios.
  - 2. ASA will not issue VRD in excess of 20 percent of its total debt portfolio. This limitation does not apply to other VRD which ASA has endeavored to offset with an operating investment portfolio intended to act as an economic hedge to interest rate fluctuations associated with the VRD. This limitation also excludes any VRD that may be hedged through an appropriate derivative agreement, if such technique is approved by the ASA Board.

#### e. Method of Sale

i. ASA will select a method of sale (competitive, negotiated, or private placement) it believes is the most appropriate in light of financial, market, transaction-specific and ASA-related conditions.

#### f. Term of Debt

i. ASA will not issue debt with a term or final maturity longer than the aggregate useful lives of the projects being financed. ASA does not expect to issue debt with a final maturity more than 40 years from the date of issuance. Factors to be considered when determining the final maturity of debt include: the average life of the assets being financed, relative level of interest rates, and the year-to-year differential in interest rates.

#### g. Debt Structure

- i. Interest Rate Structure ASA may use both variable and fixed rate debt in accordance with limitations set forth in this policy.
- ii. Maturity Structure ASA's long-term debt may include serial and term bonds. Other maturity structures may also be considered when demonstrated to be advantageous to ASA.
- iii. Coupon Structure Fixed rate debt may include par, discount, premium and capital appreciation bonds.
- iv. Redemption Features In order to preserve flexibility and refinancing opportunities, ASA debt shall generally be issued with call provisions. ASA may consider call provisions that are shorter than traditional and/or non-callable debt when warranted by market conditions and opportunities. For each transaction, various call option scenarios will be evaluated so that the most beneficial can be utilized.
- v. Credit Enhancement ASA may use bond insurance and/or line and letters of credit for credit enhancement when it is economically advantageous to do so.
- vi. Debt Service Reserve Fund ASA will fund a Debt Service Reserve Fund (DSRF) if required by the Bond Indenture.
- vii. Capitalized Interest By definition, capitalization of interest increases the amount of debt that is issued. ASA will capitalize interest for a period not longer than 12 months after the project being financed is expected to be placed in service.
- viii. Refinancing of Debt ASA will refinance debt from time to time to achieve debt



service savings as market opportunities arise. Since federal regulations limit a tax-exempt issue to one advance refunding (a refinancing more than 90 days prior to a bond's call date), ASA will ensure that the advance refunding results in a significant present value savings. A proposed refinancing must achieve a minimum cumulative, net present value savings of 3 percent of the amount refinanced. An exception to this minimum refinancing savings policy will be if the refinancing is being done for debt restructuring purposes and the Board determines that it is in the best interests of ASA to complete the refinancing without achieving the refinancing savings policy. In addition, ASA will consider the efficiency of a proposed refinancing transaction. The efficiency evaluation will consider the value realized by ASA when exercising its option to redeem its bonds early calculated under a variety of different interest rate environments, versus the savings garnered. In general, ASA will consider refinancing bonds when the aggregate efficiency is equal to or greater than 70 percent.

ix. In any refinancing transaction, ASA maintains a bias to not extend maturities.

#### h. Escrow Structuring

- i. ASA will utilize the least costly securities available in structuring refinancing escrows. Unless state and local government securities (SLGS) are used, a certificate will be provided by a third party agent stating that the securities were procured through an arms-length, competitive bid process (in the case of open market securities), and that the price paid for the securities was reasonable within federal guidelines.
- ii. Under no circumstances will an underwriter, agent or financial advisor or ASA affiliates or affiliated accounts of an underwriter or financial advisor to ASA sell escrow securities to ASA from its own account.
- i. Hiring of Professionals All members of the financial advisory team including underwriter, financial advisor, bond counsel, and other professionals will be selected in a manner consistent with ASA's procurement policy for professional services.
  - i. Underwriter Selection
    - 1. Senior Manager Selection ASA will select a senior manager for any proposed negotiated sale. The selection criteria will include but not be limited to the following:
      - a. The firm's ability and experience in managing transactions similar to that contemplated by ASA.
      - b. Prior knowledge and experience with ASA.
      - c. The firm's ability and willingness to risk capital and demonstration of the firm's capital availability and underwriting of unsold balances.
      - d. Quality and experience of personnel assigned to ASA's engagement.
      - e. Financing plan presented.
      - f. Cost including underwriting fees and anticipated pricing.
    - 2. Co-Manager Selection Co-manager may be selected on the same bases as the senior manager with the exception of underwriting fees, which are determined by the senior manager. In addition to their qualifications, co-managers appointed to specific transactions will be a function of transaction size and the necessity to ensure maximum distribution of ASA's bonds.
    - 3. Underwriter's Counsel In any negotiated sale of ASA debt in which legal counsel is required to represent the underwriter, the appointment will be made by the Senior Manager with final approval from ASA.
    - 4. Underwriter's Discount ASA will evaluate the proposed underwriter's discount against comparable issues in the market. If there are multiple underwriters in the transaction, ASA will determine the allocation of underwriting liability and management fees. The allocation of fees will be determined prior to the sale date. A cap on management fees, expenses and underwriter's counsel fee will be established and communicated to all parties by ASA. The senior manager shall submit an itemized list of expenses.
    - 5. Evaluation of Underwriter Performance ASA will evaluate each bond sale after completion to assess the following: costs of issuance including underwriters' compensation, pricing of the bonds in terms of the overall interest cost and on



- a maturity-by-maturity basis, and the distribution of bonds.
- 6. Syndicate Policies For each negotiated transaction, ASA will establish syndicate policies that will describe the priority of orders and designation policies governing the upcoming sale.

ASA shall require the senior manager to:

- a. Fairly allocate bonds to other managers and selling group.
- b. Comply with the Municipal Securities Rulemaking Board's (MRSB) regulations governing the priority of orders and allocations.
- c. Within 10 working days after the sale date, submit to ASA a detail of orders, allocations and other relevant information pertaining to ASA's sale.

#### ii. Consultants

- 1. Financial Advisor ASA will select a financial advisor to assist in its debt issuance and debt administration processes. Selection of the ASA's financial advisor will be based on, but not limited to, the following criteria:
  - a. Experience in providing consulting services to entities
  - b. similar to ASA.
  - c. Knowledge and experience in structuring and
  - d. analyzing bond issues.
  - e. Experience and reputation of assigned personnel.
  - f. Fees and expenses.
- 2. Bond Counsel ASA will include a written opinion by legal counsel affirming that ASA is authorized to issue the proposed debt, that ASA has met all legal requirements necessary for issuance, and a determination of the proposed debt's federal income tax status. The approving opinion and other documents relating to the issuance of debt will be prepared by counsel with extensive experience in public finance and tax issues. The Bond Counsel will be selected by ASA.
- 3. Conflicts of Interest ASA requires that its consultants and advisors provide objective advice and analysis, maintain the confidentiality of ASA financial plans, and be free from any conflict of interest that has not been fully disclosed to, and waived by, ASA. In no case will ASA's financial advisor be permitted to underwrite any portion of ASA's bond issues, whether sold competitively or negotiated.
- 4. Disclosure by Financing Team Members All financing team members will be required to provide full and complete disclosure, relative to agreements with other financing team members and outside parties. The extent of disclosure may vary depending on the nature of the transaction. However, in general terms, no agreements will be permitted which could compromise the firm's ability to provide independent advice which is solely in ASA's best interests or which could reasonably be perceived as a conflict of interest.

#### i. Communication and Disclosure

i. Continuing Disclosure – ASA recognizes that accurate and complete disclosure is imperative. ASA will comply with all state and federal disclosure obligations and will meet its disclosure requirements in a timely and thorough manner.

#### k. Arbitrage Compliance

i. ASA will maintain a system of record keeping and reporting in order to comply with the Arbitrage Rebate Compliance Requirements of the Internal Revenue Code of 1986, as amended.

#### 5. Derivatives

- a. Derivatives such as interest rate swaps and options are financial tools that can help ASA meet important financial objectives, however they introduce multiple risks which must be understood and managed. Properly used, these instruments may increase ASA's financial flexibility, provide opportunities for interest rate savings or enhanced investment yields, and help ASA manage its balance sheet through matching of assets and liabilities.
- b. ASA will not enter into any financial derivative or swap until the following have occurred:



- i. The Board has adopted a comprehensive derivatives/swaps policy outlining the following related to the use of derivatives/swaps:
  - 1. Approach and Objectives
    - a. Specific objectives for utilizing swaps
    - b. Prohibited swap features
  - 2. Legal Authority
  - 3. Permitted Instruments
  - 4. Procedure for Submission and Execution
  - 5. Swap Analysis and Participant Requirements
    - a. Swap risks
    - b. Counterparty risk assessment
    - c. Benefit expectation
  - 6. Legal and Contractual Requirements
    - a. Legal terms of swaps
    - b. Notional amount
    - c. Final maturity
    - d. Termination provisions
    - e. Collateral
  - 7. Ongoing Management
  - 8. Ongoing Reporting Requirements
  - 9. Acceptable Collateral
- ii. The Board has approved the execution of the specific financial derivative or swap transaction.



#### **Definitions**

**Bond Anticipation Note (BANs)**: Notes which are paid from the proceeds of the issuance of long-term bonds. Typically issued for capital projects.

**Call Provisions**: The terms of the bond giving the issuer the right to redeem all or a portion of a bond prior to its stated date of maturity at a specific price, usually at or above par.

**Capital Improvement Program (CIP):** Plan for major non-recurring facility, infrastructure, or acquisition expenditures that expand or improve the system and/or community assets. Projects included in the CIP include physical escriptions, implementation schedules, year of expenditure cost and funding source estimates, and an indication of priorities and community benefits.

**Capitalized Interest:** A portion of the proceeds of a bond issue which is set aside to pay interest on the same bond issue for a specific period of time. Interest is commonly capitalized for the construction period of the project.

**Commercial Paper:** Short-term, unsecured promissory notes issued by corporations to finance receivables for a maturity specified by the purchaser that ranges from three days to 270 days. Notes are generally sold at a discount, and carry credit ratings issued by an NRSRO.

**Competitive Sale:** A sale/auction of securities by an issuer in which underwriters or syndicates of underwriters submit sealed bids to purchase the securities. Contrast to a negotiated sale.

**Continuing Disclosure**: The principle that accurate and complete information material to the transaction which potential investors would be likely to consider material in making investment decisions with respect to the securities be made available on an ongoing basis.

**Credit Enhancement**: Credit support purchased by the issuer to raise the credit rating of a debt issue. The most common credit enhancements consist of bond insurance, direct or standby letters of credit, and lines of credit.

**Debt Service Reserve Fund:** The fund in which moneys are placed which may be used to pay debt service if pledged revenues are insufficient to satisfy the debt service requirements.

**Derivatives**: A financial product whose value is derived from some underlying asset value.

**Designation Policies**: Outline how an investor's order is filled when a maturity is oversubscribed when there is an underwriting syndicate. The senior managing underwriter and issuer decide how the bonds will be allocated among the syndicate. There are three primary classifications of orders which form the designation policy: Group Net Orders; Net Designated orders and Member orders.

**Escrow:** A fund established to hold moneys pledged and to be used to pay debt service on an outstanding issue.

**Expenses**: Compensates senior managers for out-of-pocket expenses including: underwriters counsel; DTC charges, travel, syndicate expenses, dealer fees, overtime expenses, communication expenses, computer time and postage.

**Letters of Credit**: A bank credit facility wherein the bank agrees to lend a specified amount of funds for a limited term.

**LIBOR**: The London InterBank Offered Rate is the rate on U.S. dollar denominated deposits with maturities from 1 day to 12 months transacted between banks in London.LIBOR is the benchmark swap floating index in the taxable or corporate swap market.



Liquidity: The ability of ease with which an asset can be converted into cash without a substantial loss of value.

**Management Fee:** The fixed percentage of the gross spread which is paid to the managing underwriter for the structuring phase of a transaction.

Maturity: The date upon which the principal or stated value of an investment becomes due and payable.

**Members**: Underwriters in a syndicate other than the senior underwriter. Nationally Recognized Statistical Rating Organization (NRSRO): A credit rating agency which issues credit ratings that the U.S. Securities and Exchange Commission (the "SEC") permits other financial firms to use for certain regulatory purposes. Examples include Moody's Investor Service, Standard & Poor's and Fitch Ratings.

**Negotiated Sale**: A method of sale in which the issuer chooses an underwriter to negotiate terms pursuant to which such underwriter will purchase and market the bonds.

**Original Issue Discount:** The amount by which the original par amount of an issue exceeds its public offering price at the time it is originally offered to an investor.

Portfolio: Collection of securities held by an investor.

Present Value: The current value of a future cash flow.

**Private Placement:** The original placement of an issue with one or more investors versus being publicly offered or sold.

**Revenue Bonds:** Bonds secured by a specific revenue pledge of rates, rents or fees. Securities and Exchange Commission ("SEC"): Agency created by Congress to protect investors in securities transactions by administering securities legislation.

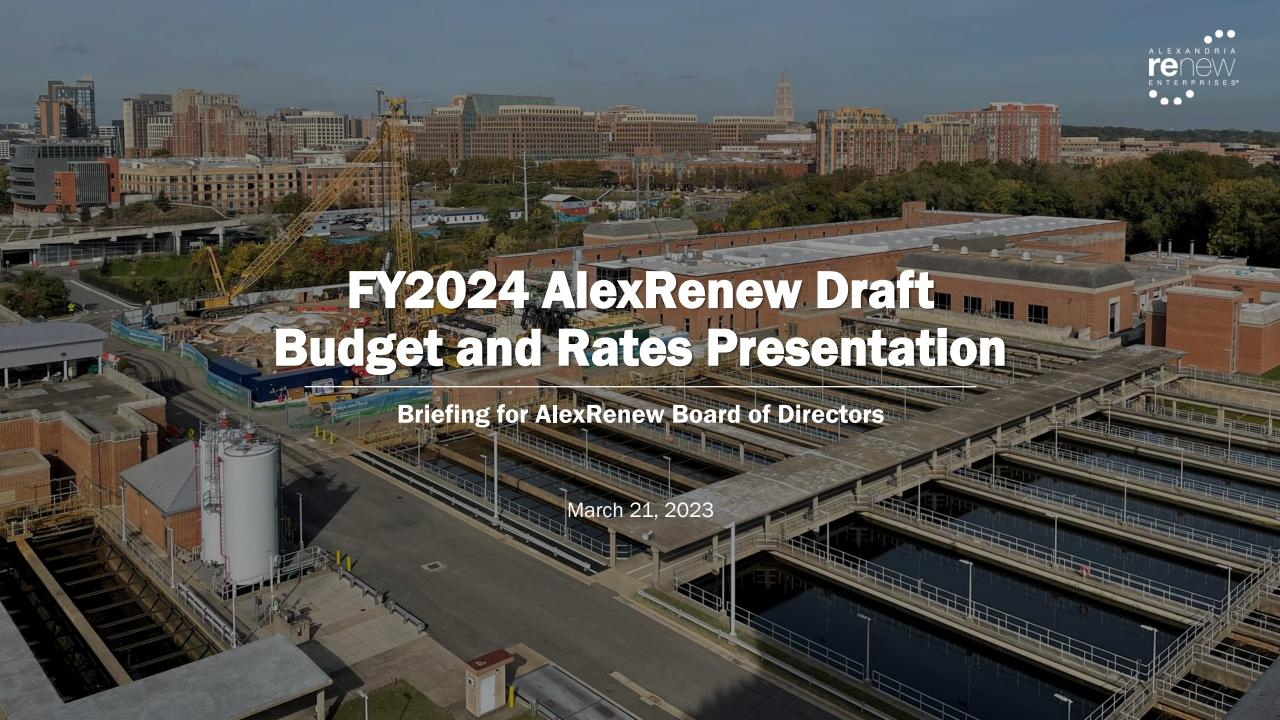
**Selling Groups:** The group of securities dealers who participate in an offering not as underwriters but rather who receive securities less the selling concession from the managing underwriter for distribution at the public offering price.

**SIFMA:** The Securities Industry and Financial Markets Association is a high grade market index of 7-day variable rate demand notes that is produced by Municipal Market Data. SIFMA is the benchmark swap floating index in the tax-exempt swap market.

**Syndicate Policies**: The contractual obligations placed on the underwriting group relating to distribution, price limitations and market transactions.

**Underwriter**: A dealer that purchases new issues of municipal securities from the Issuer and resells them to investors.

**Underwriter's Discount**: The difference between the price at which bonds are bought by the Underwriter from the Issuer and the price at which they are offered to investors, representing the compensation earned by the Underwriter for placing the bonds with investors.



## Presentation outline

- Background
- Highlights of Proposed FY2024 Budget and FY2024 and FY2025 Rate Recommendation
- Proposed FY2024 Budget
- 10-year Capital Improvement Program
- Proposed FY2024 and FY2025 Rate Recommendation
- Financial Assistance Programs
- Next Steps for Budget and Rate Process
- Questions and Discussion



## Background

## AlexRenew's 2040 Vision is to effectively partner with watershed stakeholders to:

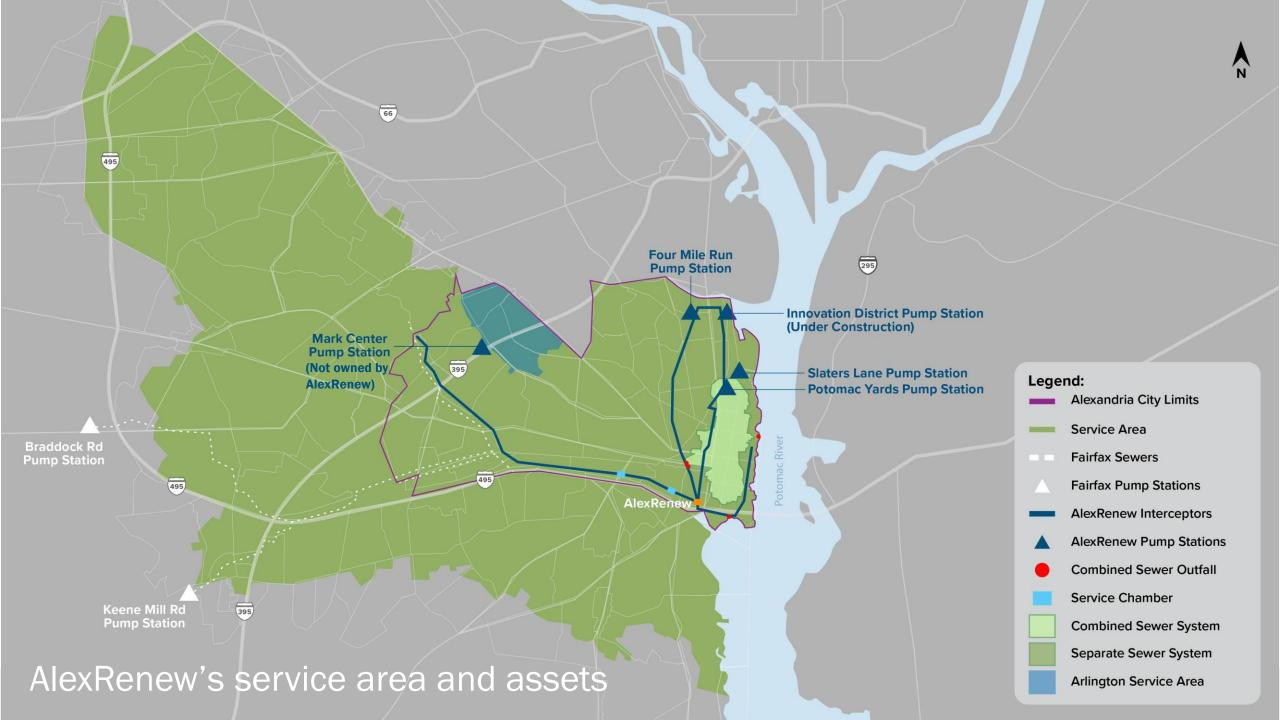
Enable local citizens the opportunity to embrace the best use of water resources and **establish a personal connection** with local waterways.

Create a **healthy environment** and improve our quality of life through the exceptional reclamation of used water resources.

Sustainably manage water as a single resource through the entire water cycle.

Maximize use of multiple financial options to continue our **fiscal stability**.





# AlexRenew's fiscal principles guide the budget and rate setting process to maintain a strong fiscal position and stable adjustments to our customers



Operate a fiscally stable and sustainable utility



Fully recover costs via rates



Provide transparent and timely reporting



Allow payment flexibility to assist those facing financial hardship, while maintaining equitable revenues



Comply with
Master
Indenture of
Trust and Loan
Documents



Comply with adopted Financial Policies



## AlexRenew has sound financial policies guiding its future



## **Debt Service Coverage**

- · Based on Master Indenture of Trust
- Current minimum target set at 1.5×



### Minimum Reserves

• 120 days of operating expenses



## PayGo

Fund a minimum of 15 percent of 10-year
 Capital Improvement Program from cash



## Budget

 Submit 10-year Capital Improvement Program and minimum of 3-year budget

AlexRenew Financial Policy was developed in 2010 and last endorsed by the AlexRenew Board in 2021



# Our Board Compensation Policy forms the basis for our compensation to be fair and equitable to all employees



Commits to maintain comparability to other jurisdictions



Targets between 90110% of respective
salary range for each
employee salary



Commits to conduct a market study every two years to benchmark positions

	FY2019	FY2020	FY2021	FY2022	FY2023	FY2024
Average Merit Adjustments	2.6%	1%	0%	2.5%	4.6%	4.2%
Average Market Rate Adjustments	0%	_	0%	-	7.5%	-



## AlexRenew employee benefits program

### Medical

- United Healthcare
- High Deductible Plan with a Health Savings Account
- Fully-insured
- Cost share is approximately 85% for all tiers of coverage
- Embedded deductible

### **Dental**

- Delta Dental
- Cost share is 85% for all tiers of coverage

### Vision

- United Healthcare
- Cost share is 100% for all tiers of coverage

### **Annual Benefits Cost**

FY2021

FY2022

\$2.2M

\$2.4M

FY2023

FY2024

\$2.8M

\$3.2M budgeted

### **Life and Disability**

- 1.5x salary max \$250,000 benefit
- Cost share is 100% for short and long-term disability premiums

### **Retirement (VRS 457)**

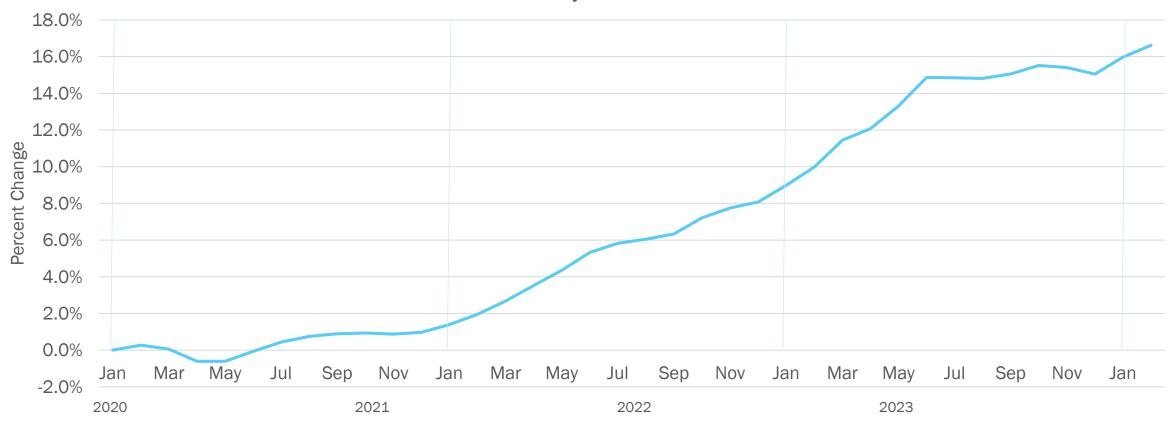
- VRS employer contribution changes each even fiscal year
- FY2023 is rate to 8.19%
- 457b AlexRenew match is 1.0 –
   2.5% based on employee
   contribution up to 4.0%



# Highlights of Proposed FY2024 Budget and FY2024 and FY2025 Rate Recommendation

## Unprecedented inflation has impacted our region over the last two years

# Percent Change in Consumer Price Index for Washington-Arlington-Alexandria January 2020 - 2023



Source: U.S. Bureau of Labor Statistics



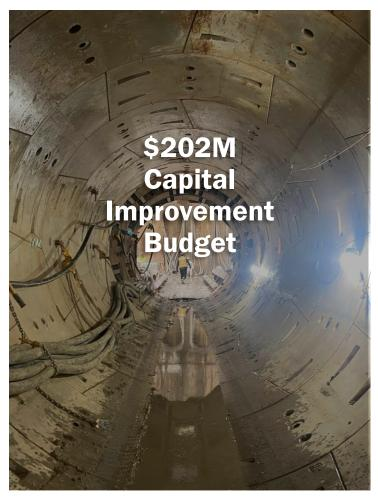
## AlexRenew's FY2024 budget overview



Operation of utility and routine maintenance to efficiently and effectively achieve our mission



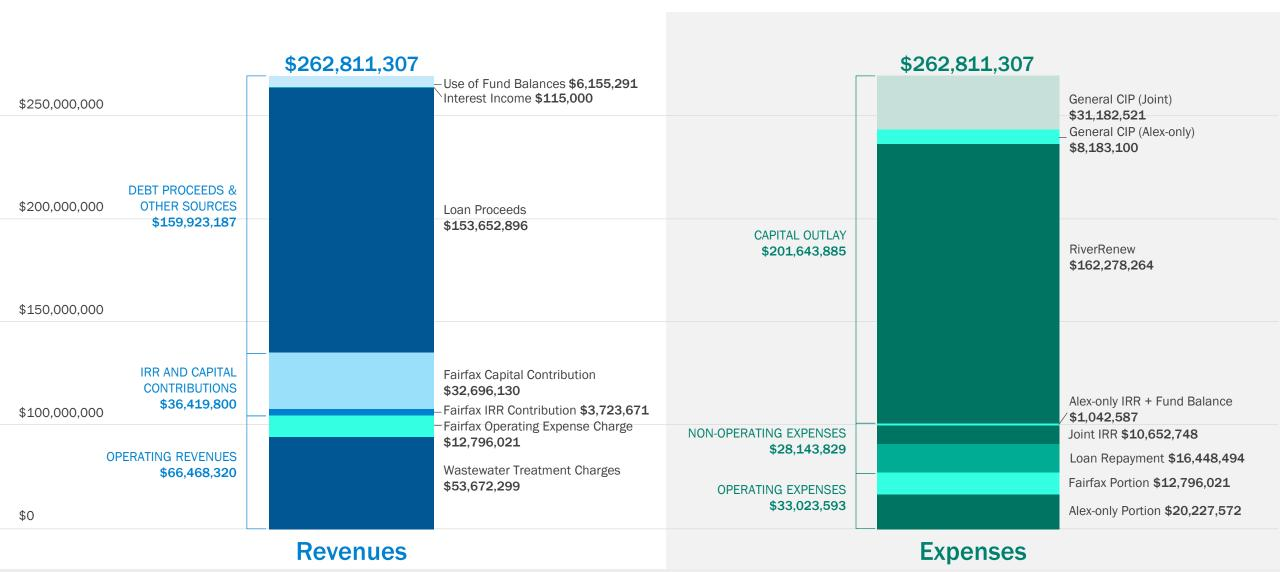
Projects that improve, renew, or replace existing assets for unit processes, facilities, business support, and infrastructure



Major non-recurring projects that add to or replace existing unit processes, facilities, business support, and infrastructure

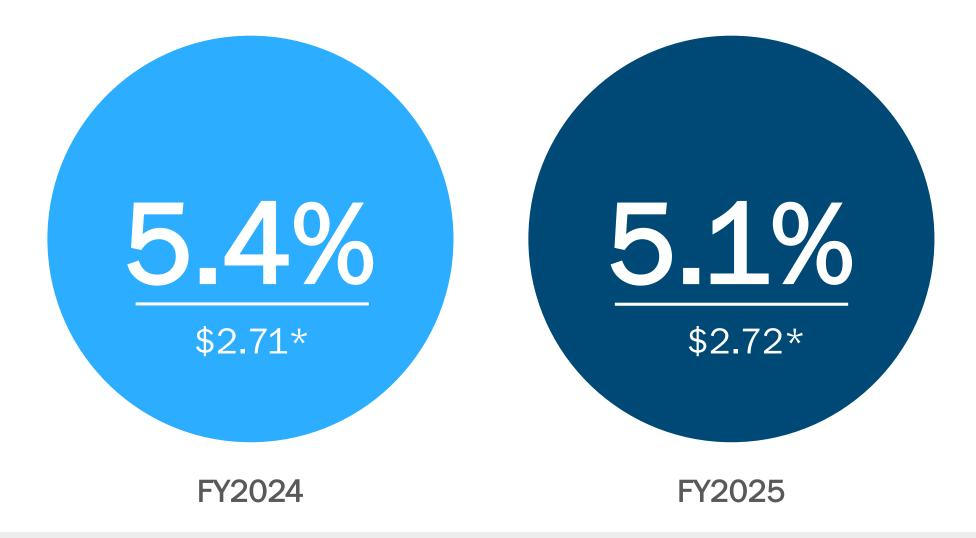


# FY2024 AlexRenew budget summary





# To help fund RiverRenew, the staff is proposing a 5.4% rate increase in FY2024 and a 5.1% rate increase in FY2025





# Proposed FY2024 Budget

# **Revenues** are primarily driven by debt to support RiverRenew peak spending

Revenues	FY2023	FY2024	FY2024 Revenue Drivers
Operating Revenues	\$62.6M	\$66.4M	✓ Rate adjustment increase and Fairfax contributions
Fairfax IR&R and Capital Contributions	\$34.1M	\$36.4M	✓ Supports RiverRenew peak spending
Debt Proceeds and Other Sources	\$124.6M	\$159.9M	✓ Supports RiverRenew peak spending
Total	\$221.4M	\$262.8M	



# **Operating Budget** increases are proposed to support our personnel and address inflationary impacts for chemicals and utilities

Operating Budget	FY2023	FY2024	%Var	FY24 Operating Budget Increase Drivers
Personnel	\$13.9M*	\$16.1M	16.1%	Increased primarily due to merit and market adjustments
Utilities	\$3.6M	\$4.2M	18.5%	Largely driven by electricity due to increase in fuel surcharge rates
Chemicals	\$2.5M	\$3.3M	32.6%	Chemical cost increases driven by inflation and supply chain challenges
Operation Maintenance	\$1.1M	\$1.1M	0.6%	Remains largely the same as prior year's budget
Arlington Sewage Disposal	\$1.4M	\$1.5M	12.4%	Increase due a higher operating budget from Arlington
Sludge Disposal	\$1.1M	\$1.3M	16.1%	Sludge disposal increases driven by inflation
General, Admin, Customer Service and Other	\$6.7M	\$5.4M	-21.8%	<ul> <li>Overhaul of the Customer Billing and Collection Systems, streamlining Legal, Engineering &amp; Planning and General Support costs</li> </ul>
Total	\$30.4M	\$33.0M	8.5%	



## Major FY2024 AlexRenew capital projects

**RiverRenew Tunnel Project** 

FY2024 Phase: Construction FY2024 Spend: \$162.3 M\*



**Preliminary/Primary** 

**System Upgrades Project** 

**Solids Process Upgrades Master Plan** 

FY2024 Phase: Planning

FY2024 Spend: \$4M\*

Commonwealth **Interceptor Upgrade Project** 

Hands to Keep Our

FY2024 Phase: Design FY2024 Spend: \$3.2M\* **Secondary Settling Tank Refurbishment Project** 

FY2024 Phase: Construction

FY2024 Spend: \$2M\*



**Upgrades** FY2024 Phase: Various

FY2024 Spend: \$7M\*



# 10-year Capital Improvement Program

# 10-year CIP Timeline

### **Tertiary Upgrades**

Current Phase: Design Construction Start: FY2026

Total Capital: \$37M



#### **Potomac Interceptor** Rehabilitation

Current Phase: Not started Construction Start: FY2028

Total Capital: \$14M



#### **Solids Process Upgrades**

**Current Phase: Planning** Construction Start: FY2029

Total Capital: \$115M

FY24 FY25

FY26 FY27 FY28

**FY29** 

FY30

FY31

FY32

FY33



### RiverRenew Program (Underway)

Current Phase: Construction Construction Start: FY2021

Total Capital: \$615M



### **Commonwealth Interceptor Upgrade Project**

Current Phase: Design Construction Start: FY2027

Total Capital: \$73M



### **Holmes Run Trunk Sewer** Rehabilitation

Current Phase: Not started Construction Start: FY2028

Total Capital: \$12M

### **Preliminary/Primary System Upgrades Project**

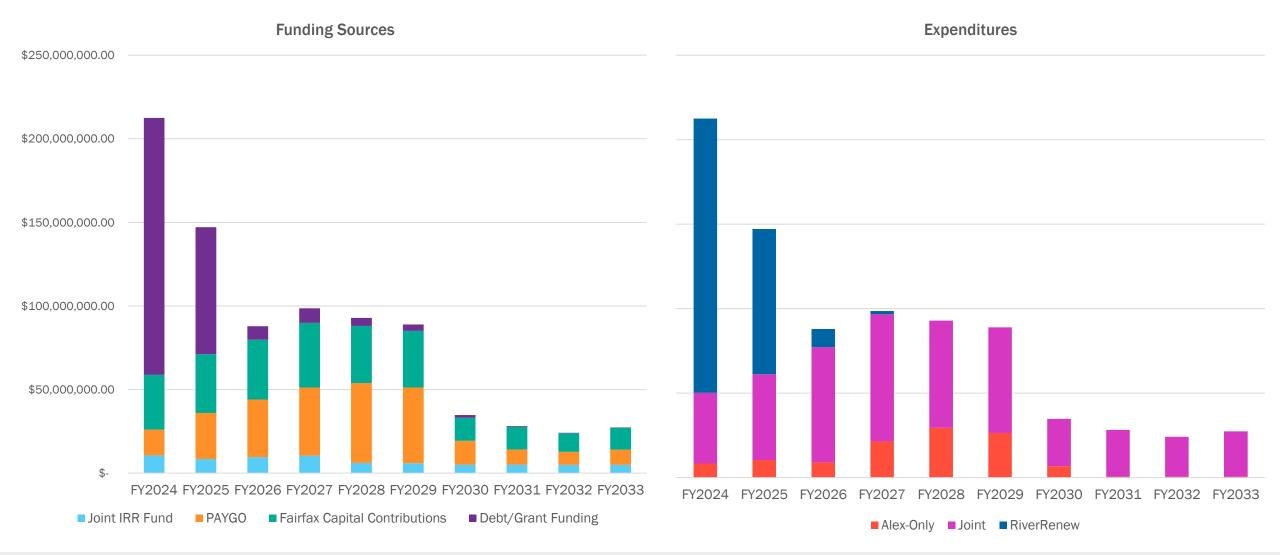
Current Phase: Design

Construction Start: FY2025

Total Capital: \$90M

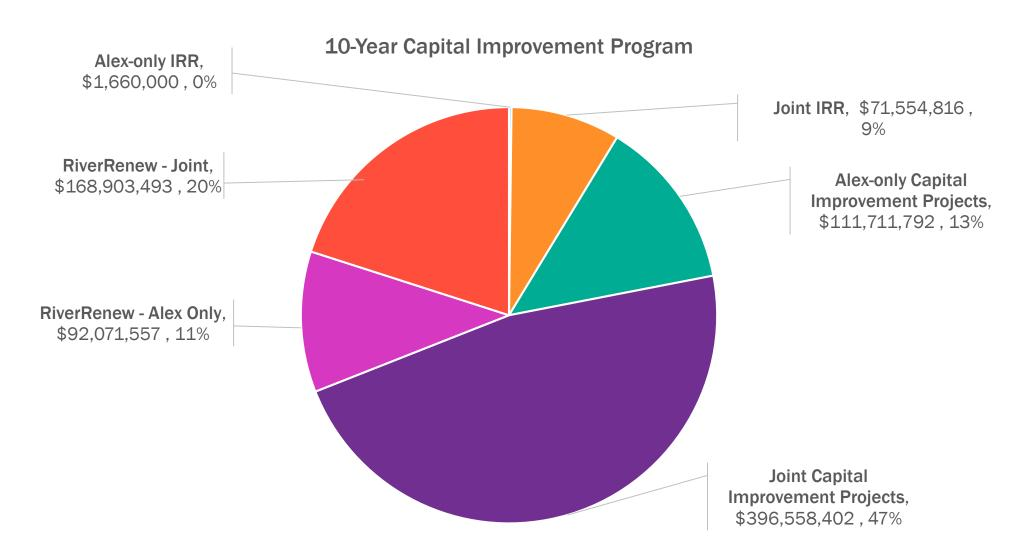
Note: Construction start dates are estimated and subject to change. 20

# Projected 10-year Capital Funding Sources vs Expenditures



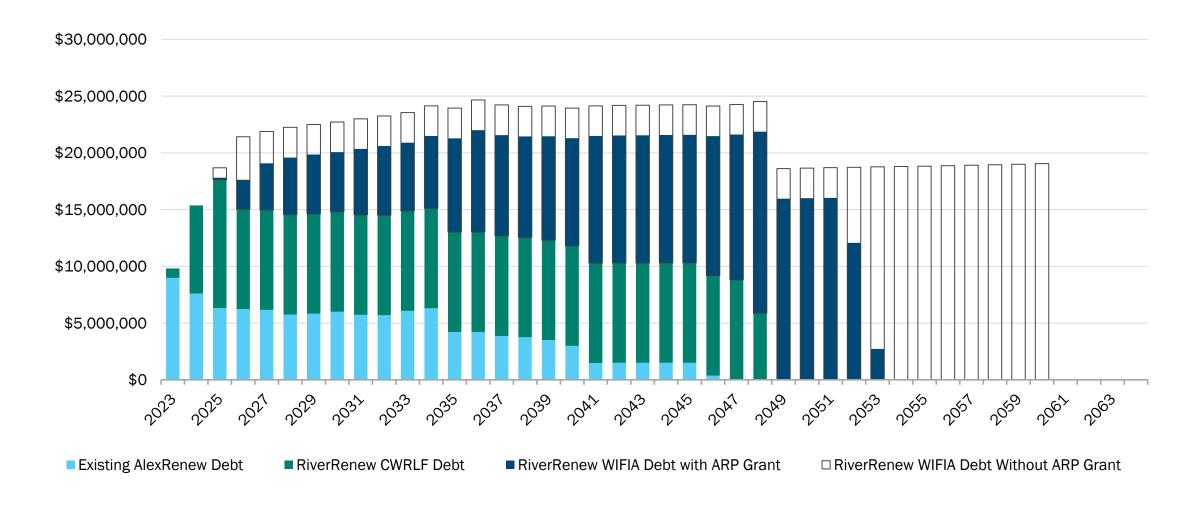


# Summary of Total 10-year Capital Expenditures





# The significant debt service AlexRenew is incurring to implement RiverRenew will be reduced through application of the \$90M ARP grant





# Proposed FY2024 and FY2025 Rate Adjustment Recommendation

# Staff recommends adopting a rate adjustment for the next two fiscal years

Adopted Two- Year Rate Adjustment	Fiscal Year	Beginning on:	Maximum Rate Adjustment	
	2024	July 1, 2023	<b>5.4</b> %	
	2025	July 1, 2024	<b>5.1</b> %	

### **Benefits of a Two Year-Year Rate Adjustment:**



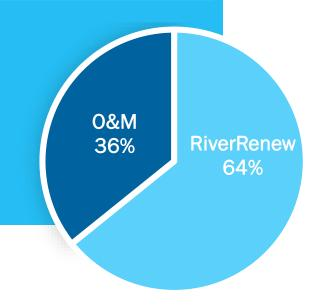
**Promotes revenue predictability and stability** 



Allows for adjustment of rates as conditions evolve



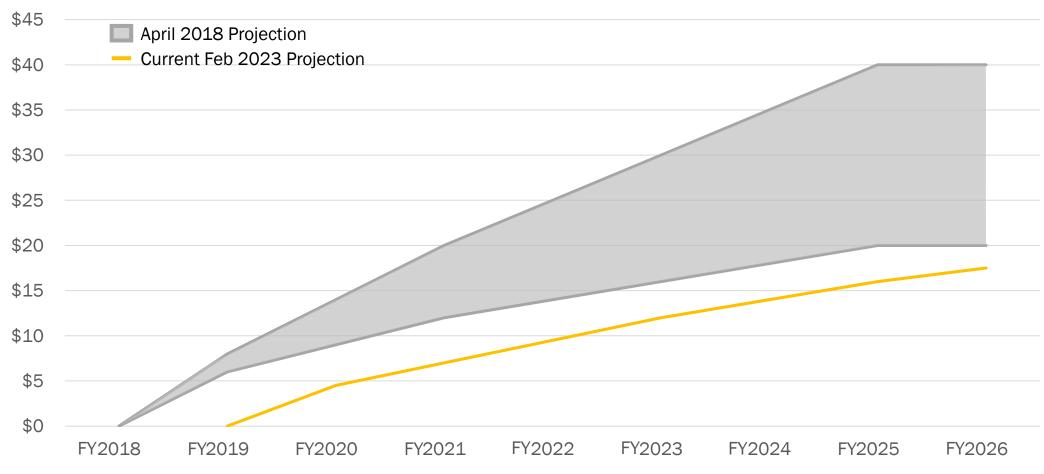
**Provides certainty for CIP funding (RiverRenew spending peaks)** 





# Current RiverRenew Fee Projections on Lower End of Original Projections

### **Incremental Bill Impacts from RiverRenew**

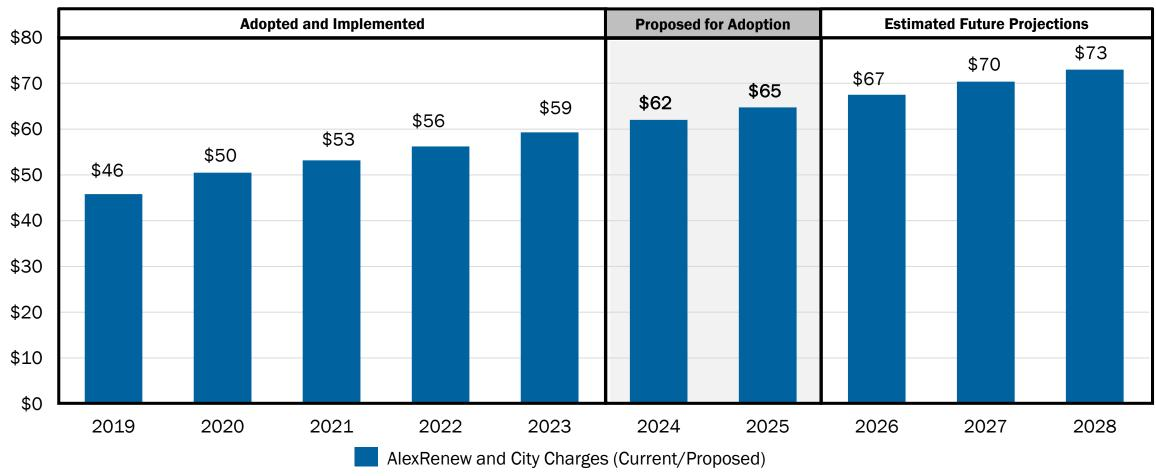


NOTE: Based on 4,000 gallons consumption, excluding City charge



## FY2024-25 Rate Recommendation and Estimated Future Projections

### Monthly Wastewater and City Sewer Residential Bill at 4,000 Gallons (1)



<sup>&</sup>lt;sup>1</sup> Based on 4,000 gallons consumption, including estimated City charge as of January 2023



# FY2024-25 Rate Adjustment Chart

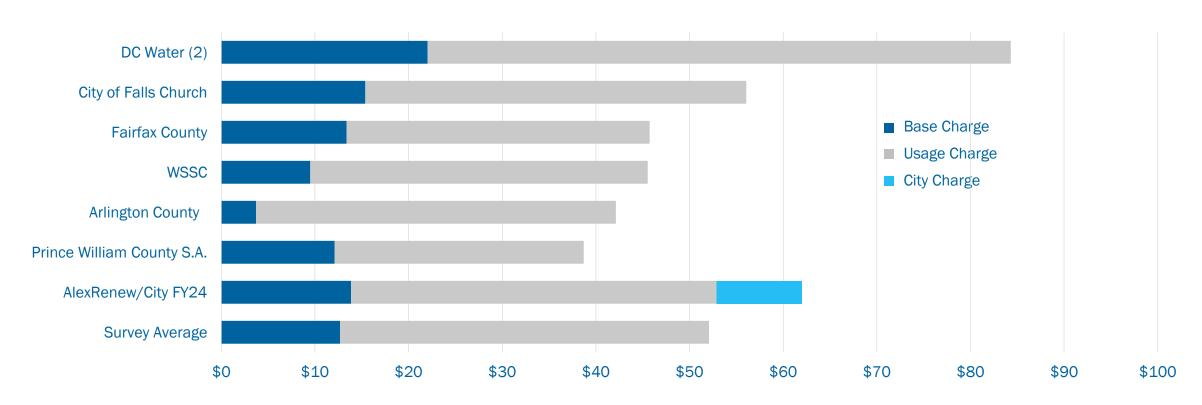
Meter Size	Existing	FY2024	FY2025
Base - Residential	\$13.14	\$13.85	\$14.57
Base - Commercial			
5/8"	\$39.42	\$41.55	\$43.68
3/4"	\$39.42	\$41.55	\$43.68
1"	\$98.55	\$103.87	\$109.19
1-1/2"	\$197.10	\$207.74	\$218.38
2"	\$315.36	\$332.39	\$349.41
3"	\$591.30	\$623.23	\$655.14
4"	\$985.50	\$1,038.72	\$1,091.90
6"	\$1,971.00	\$2,077.43	\$2,183.80
8"	\$3,153.60	\$3,323.89	\$3,494.08
Flow	\$9.26	\$9.76	\$10.26
AlexRenew Monthly Residential Bill, 4,000 gallons <sup>1</sup>	\$50.18	\$52.89	\$55.61
Change in \$	\$3.08	\$2.71	\$2.72
Change by %	6.5%	5.4%	5.1%

<sup>&</sup>lt;sup>1</sup> Excludes City charge



## AlexRenew rates compared to regional wastewater rates





#### Notes:

- (1) Based on 4,000 gallons monthly usage
- (2) DC Water is the only other local combined sewer community besides AlexRenew



# AlexRenew rates compared to other combined sewer community rates





#### Notes:

(1) Based on 4,000 gallons monthly usage



# **Financial Assistance Programs**

## Overview of assistance programs to support AlexRenew customers

### **Payment Plans**

- Extended, flexible payment plans to help customers with past-due bills
- Started in 2016
- Currently administered through a partnership with Promise

### **LIHWAP**

- Low-Income Household Water Assistance Program
- Federally funded program
- Assists with water and wastewater bills
- Available Oct. 2022 through Sept. 1, 2023 or until funds are depleted
- Partnering with Promise for distribution

### WaterFund

- Funded through customer contributions, donations, and/or fundraising activities
- Endorsed by the AlexRenew Board in 2015
- Previously administered through United Way from 2016-2020
- To move forward, AlexRenew needs to partner with a 501(c)(3) or create one
- AlexRenew will absorb administrative costs of the program



# Next Steps for Budget and Rate Process

# Community Engagement Strategy for Rate Adjustment





**Press Release** 





### **Community Meetings**

**Council-Board Workgroup** RiverRenew Stakeholder **Advisory Group** 



### **Paid Advertising**

**Digital Ads Print Ads** 



### **Digital**

AlexRenew.com RiverRenew.com **Social Media** 



# Next Steps for FY2024 AlexRenew budget and rate adjustment

Item	Feb	Mar	Apr	May	Jun	Jul
Board Meeting	Feb 21. Rate History and Principles Presentation	Mar 21. FY2024 Preliminary Budget and Rate Proposal Presentation	Apr 18. Adopt Draft Budget and Approve Resolution for Public Hearing		Jun 20. Approve FY2024 Budget and Rate Proposal	
Finance & Audit Committee Meeting		<b>Mar 27.</b> Review Preliminary Budget and Rate Proposal		Tentative meeting in May		
Public Notice			<b>Apr 20 or 27.</b> Alexandria Gazette	May 4. Alexandria Gazette (if 1st posting Apr 27)		
Draft Budget and Rate Hearing				Sat., May 20 9 a.m12 p.m.		
Rate Adjustment						<b>Jul 1.</b> Implement Rate Adjustment



# **Questions and Discussion**



To learn more, visit www.alexrenew.com