#### Agenda



Alexandria Renew Enterprises Board of Directors Meeting Tuesday, June 15, 2021@ 6:00 p.m. VIRTUAL

No. Item Presenter Action Required

Due to Covid-19 pandemic emergency, the June 15, 2021 Alexandria Renew Enterprises Board of Directors meeting is being held electronically pursuant to Virginia Code Section 2.2.3708.2(A)(3), the Continuity of Government ordinance adopted by the City Council on June 20, 2020 and/or Section 4.0.00(g) in HB29 and HB30 to undertake essential business.

The Board of Directors and staff are participating from remote locations through a videoconference call on Zoom:

Links: https://zoom.us/webinar/register/WN\_cML84oz-T5quDUNOMvnslg

Topic: Regular Board of Directors Meeting Register in advance for this webinar:

After registering, you will receive a confirmation email containing information about joining the webinar.

Submission of written statements is encouraged. Written statements may be emailed to the Board Secretary at <a href="mailto:lorna.huff@alexrenew.com">lorna.huff@alexrenew.com</a>.

Public comment will also be received at this meeting. If you wish to speak during public comment, please email or call the Board Secretary at (703) 721-3500 ext. 2260 in advance so you can be added to the speakers list. A recording of the meeting will be posted on the alexrenew.com website after the meeting.

1	Call To Order (6:00 p.m.)	Chairman	
2.	Approval of Agenda (6:02 p.m.)	Chairman	Approval
3.	Explanation of Required Procedures for an Electronic Meeting (6:05 p.m.)	Mr. Rak	Information
4.	Public Comment Period (6:17 p.m.)	Chairman	
5.	Consent Calendar (6:20 p.m.)  A. Minutes (Meeting held May 18, 2021) (Tab 1)  B. Minutes (Public Hearing held May 22, 2021 (Tab 1)	Chairman	Approval
6.	Unfinished Business (6:21 p.m.)  A. Review and Approve FY22 -FY23 Rate Adjustment - (Alex only) (Tab 2)  B. Review and Approve FY22 Operating and Capital Budget (Joint use) (Tab 3)	Chairman	Approval
7.	New Business (6:30 p.m.)  A. Approval of RiverRenew Owner's Advisor Fifth Year Scope of Services and Budget for Amendment No. 7 (July 1, 2021 – June 30, 2022) (Tab 4)	Chairman	Approval
8.	AlexRenew Monthly Outcomes Update (6:40 p.m.) (Tab 5)	Ms. Pallansch	Information
9.	Adjourn (6:45 p.m.)	Chairman	

Times shown in parentheses are approximate and serve as guidelines

If you need an interpreter, translator, materials in alternate formats or other accommodations to access this service, activity or program, please call (703) 721-3500 ext. 2260 at least three business days prior to the meeting.

The next Board of Directors meeting is scheduled for Tuesday, July 20, 2021@ 6:00 p.m. and serves as the Annual Meeting for Election of Officers

#### Public Hearing - Virtual

#### "Celebrating Over 60 Years of Continuous Environmental Excellence"

Alexandria Renew Enterprises 9:30 a.m., Saturday, May 22, 2021

On Saturday, May 22, 2021, the Alexandria Renew Enterprises Board of Directors held a virtual Public Hearing with the following present:

Members: Mr. John Hill, Chairman

Mr. James Beall, Vice Chairman,

Mr. William Dickinson, Secretary-Treasurer

Mr. Bruce Johnson, Member

Absent: Ms. Adriana Caldarelli, Member

Staff: Ms. Karen Pallansch, Chief Executive Officer

Ms. Liliana Maldonado, Chief Environmental Performance Officer

Ms. Christine McIntyre, Chief Financial Officer

Ms. Allison Deines, Director of Research & Strategy Engagement

Ms. Lorna Huff, Secretary to the Board

Counsel: Mr. Jonathan Rak, General Counsel, McGuireWoods LLP

Fairfax County

Representative: Mr. Shahram Mohsenin, Deputy Director of Wastewater Planning Division

City Representative: Ms. Erin Bevis-Carver T&ES/Sanitary Sewer Infrastructure Division

Consultants: Mr. Rob Ori, Principal, Raftelis

Mr. Thierry Boveri, Senior Manager, Raftelis

Mr. Justin Carl, Brown & Caldwell, Owner's Advisor

Call to Order

The Chairman called the hearing to order at 9:30 a.m.

#### **Explanation of Virtual Meeting Processes**

The Chairman recognized Mr. Rak who provided an extended explanation of procedures for a public hearing.

Mr. Rak reported the purpose of this hearing is to receive comments on AlexRenew's proposed FY2022 budget and proposed FY2022 and FY2023 rate increase. This meeting is usually held at the offices of Alexandria Renew; however, due to the Covid-19 pandemic, is being held electronically through the Zoom platform to provide alternative means to the public of providing comments to the Board.

Board of Directors Page **2** of **3** 5/22/2021

The public hearing on rates is required by State code. AlexRenew's budget hearing, while not required, is a long-standing practice.

Due to the Covid-19 pandemic emergency, the May 22, 2021 Public Hearing of the Alexandria Renew Enterprises Board of Directors is being held electronically pursuant to Virginia Code Section 2.2-3708.2(A)(3), the Continuity of Government Ordinance adopted by the City Council on June 20, 2020 and/or Section 4-0.00(g) in HB29 and HB30 to undertake essential business. All of the members of the Board and staff are participating from remote locations through a video conference call on Zoom. Public notice of the meeting includes the link for web access and phone numbers for dial-in access. In accordance with the applicable law, this meeting is being recorded and the recording will be posted on the Alexandria Renew website following the meeting.

In compliance with the special procedures for electronic meetings, only items necessary to continue operations of Alexandria Renew and the discharge of its lawful purposes, duties, and responsibilities will be discussed during today's meeting. All votes during this meeting will require a roll call.

Please let me know if you have any questions about the procedures for this meeting. There were no members of the public wishing to speak.

The Chairman recognized the CEO who reported that AlexRenew staff would give a presentation (attached) that provides an overview of AlexRenew's budget and rate process. She recognized Ms. McIntyre, AlexRenew's CFO. Ms. McIntyre reported on the City of Alexandria's One Water System and the entities that comprise it: the City of Alexandria, Virginia American Water (VAW) and Alexandria Renew Enterprises.

She further reviewed AlexRenew's service area and its interceptors and newly acquired CSO system. She reported on AlexRenew's service agreements and expanded mission with the addition of the CSO's. She reviewed the RiverRenew program at a glance and related projects.

She reviewed AlexRenew's financial principles and policies and reported on how they affect our budget. She noted that the rates are structured to fully fund AlexRenew's wastewater treatment services.

Major drivers of AlexRenew's budget are operating expenses and the Capital Program which includes RiverRenew as well as other projects.

AlexRenew's proposed budget for FY2022 is \$227,977,027 and represents a 97% increase in the total budget year over year primarily driven by the increased capital spending for the RiverRenew program.

AlexRenew is proposing a rate adjustment of 6.9% and 6.5% over the Fiscal Years 2022 and 2023, respectively. The next two years represent peak spending for the RiverRenew project. Adopting rate increases over two years provides certainty about program funding with the flexibility to make adjustments should circumstances change over the next fiscal years.

AlexRenew rates are comparable to local agencies of the same size and scope with and without CSO programs.

Board of Directors Page **3** of **3** 5/22/2021

Ms. McIntyre had no further comments and recognized the CEO. Ms. Pallansch had no further comments and informed the Chairman he could open the Public Hearing.

The Chairman thanked the CEO and Ms. McIntyre for their presentation and opened the public hearing for comments on AlexRenew's budget or rate adjustment.

The Board Secretary noted there were no written comments or telephone comments submitted for the day's public hearing. There were no members of the public in attendance wishing to speak.

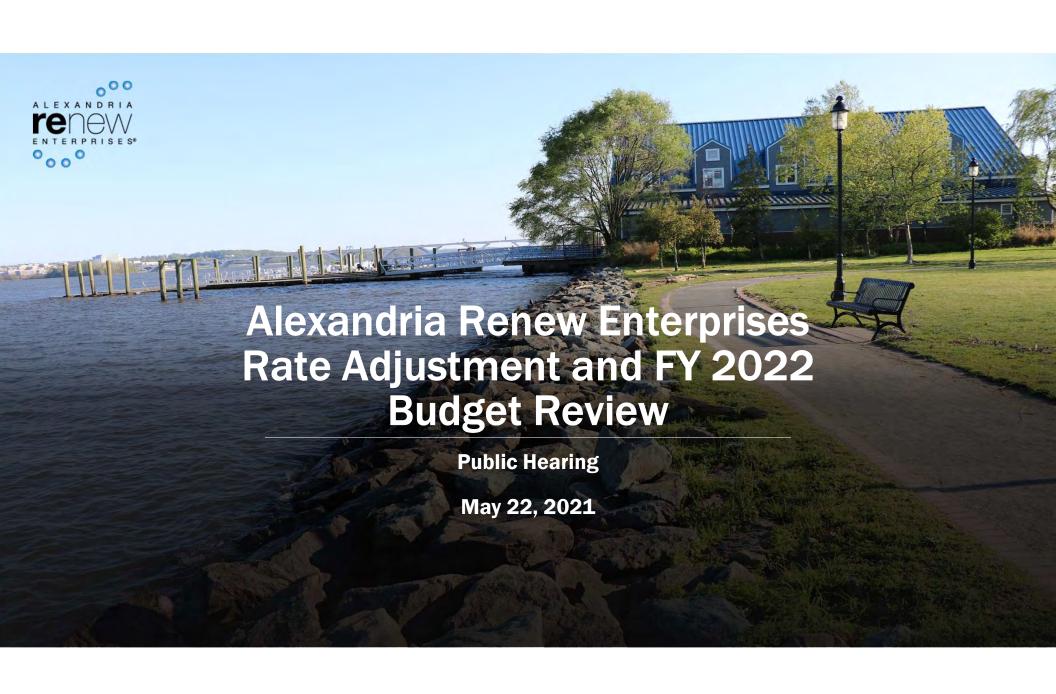
The Chairman closed the public hearing and thanked the Board and staff for their work on this project. He noted that members will vote on budget and rates on Tuesday, June 15, at 6:00 p.m. There were no additional questions or comments, the Chairman requested a motion to adjourn.

Mr. Johnson moved and Mr. Beall seconded. All members in attendance voted aye.

The meeting adjourned at 10:14 a.m.

Secretary-Treasurer

Attachment

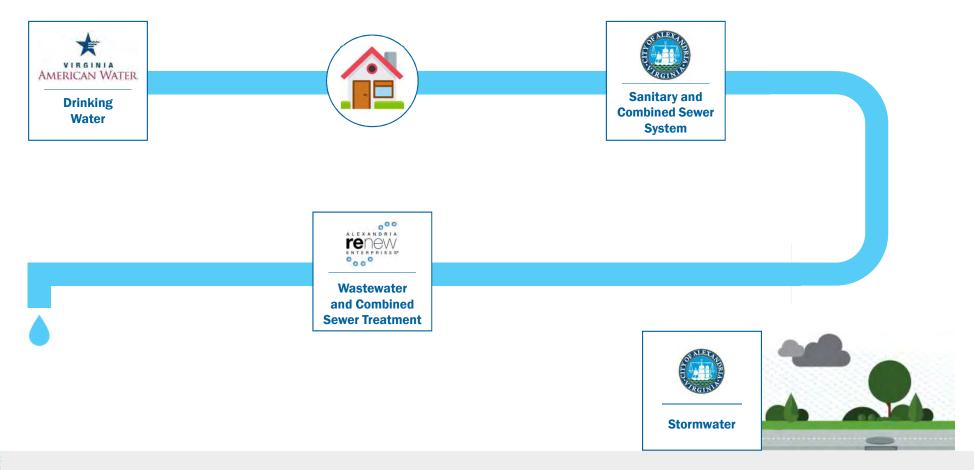


# **Presentation Outline**

- How Water Works in Alexandria
- AlexRenew Operating Profile
- AlexRenew Capital Improvement Program
- Fiscal Year 2022 Proposed Operating and Capital Budget
- Fiscal Years 2022-2023 Rate Adjustment Proposal
- Public Comment Period



# **How Water Works in the City of Alexandria**



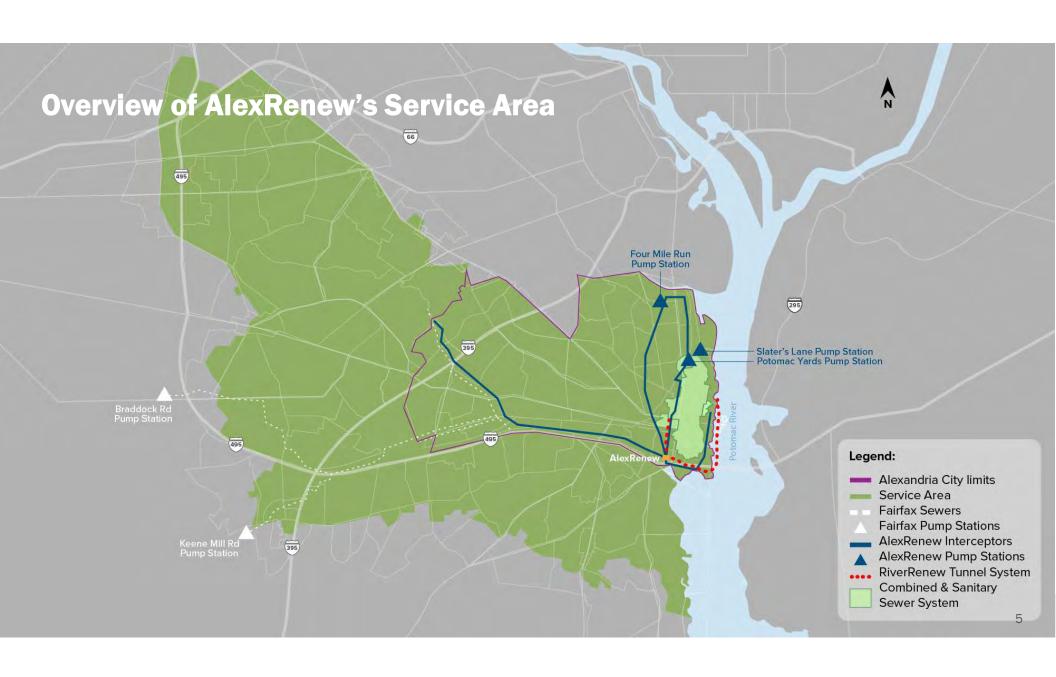


# **AlexRenew is Alexandria's Wastewater Authority**

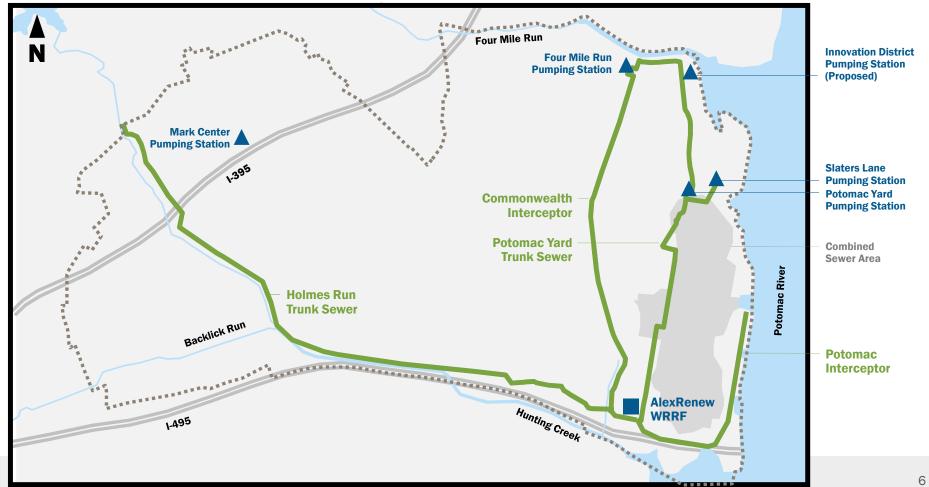
- Political subdivision of the Commonwealth
- Created and governed by Virginia Water and Waste Authorities Act
- Chartered in 1952 by Alexandria City Council
- Led by a 5-member citizen board
- Treats an average of 38 MGD of wastewater to near drinking water standards at Water Resources Recovery Facility (WRRF)
- Serves more than 300,000 customers in Alexandria and Fairfax County







# Nearly \$1 billion In System Assets Including Interceptors, Pump Stations and Water Resource Recovery Facility



# **AlexRenew Has Three Service Agreements That Impact Its Budget**

- City of Alexandria customers pay AlexRenew via wastewater rates
- Fairfax County pays AlexRenew for wholesale wastewater treatment services
- AlexRenew pays Arlington County to provide wastewater service small portion of the City where wastewater flows to Arlington's plant

Counterparty	Original Date	Last Amendment	Capacity Rights
Fairfax County	1973	1998	32.4 MGD
City of Alexandria	1954	2018	21.6 MGD
Arlington County	1977	1994	3.0 MGD

- Operating expenses are shared between AlexRenew and Fairfax county proportionate to actual flows to the plant
- Capital costs are shared based on service agreement and project-specific MOUs





- 2017 General Assembly Bill SB 828 (Stuart)
- Required City of Alexandria to plan, design, and construct a solution to bring four existing combined sewer outfalls into Federal and State compliance
- Construction must be complete by July 1, 2025
- On July 2, 2018, the City of Alexandria transferred the four existing outfalls and RiverRenew ownership to AlexRenew



## **RiverRenew At-a-Glance**

## **Projects:**



**Tunnel Project** 



**Building J Facilities Relocation** and **Decommissioning Project** 



**108 to 116 Million Gallons per Day Project** 



**Site Security and Access Project** 

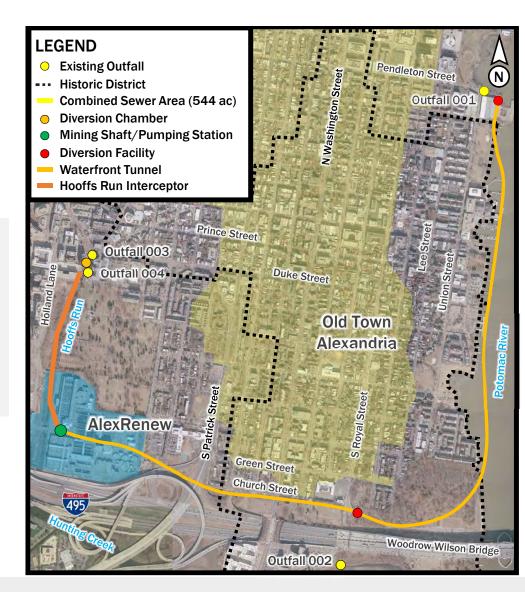
@ AlexRenew



Capital Cost of \$615 million



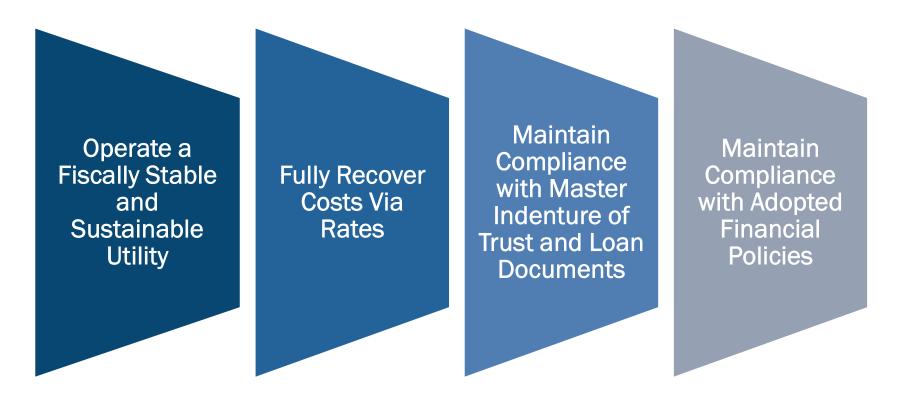
Schedule: July 2018 to July 2025





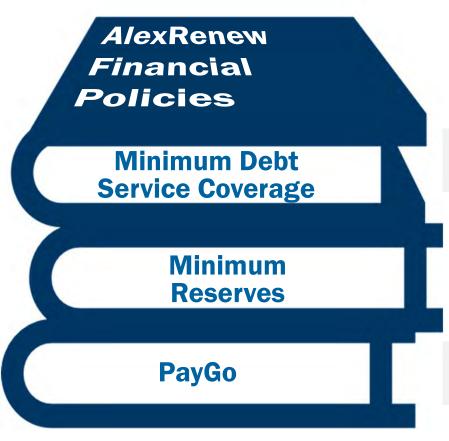


# **Guiding Fiscal Principles**





## **AlexRenew's Financial Policies**



- Based on Master Trust Indenture and Financial Advisor Advice
- Currently Minimum Target Set at 1.5x
  - 120 Days of Operating Expenses
- Fund at least 15% of Total Capital Program (from Cash Flow and Reserves)



# **Major FY 2022 Budget Drivers**







Estimated **increases** in chemical and biosolids costs of ~1%



Significant increase in use of  $\mbox{\bf debt}$  proceeds to  $\mbox{\bf fund}$   $\mbox{\bf capital work}$ 



Energy costs anticipated to be neutral



Significant increase in **capital spend** for some General Capital Projects but primarily **RiverRenew Tunnel Project** 



Employee benefit costs steady



Employee pay and hiring freezes lifted

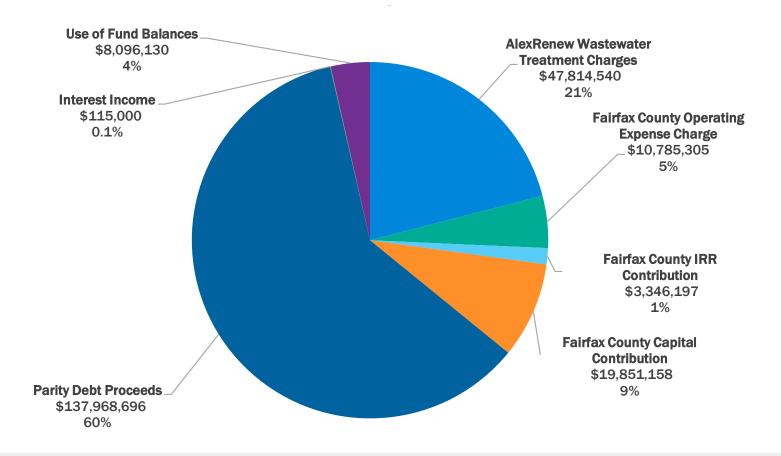


# **Proposed FY 2022 Budget – Summary Annual Comparison**

	Adopted FY 2021	Proposed FY 2022	Year-over-Year Change
Operating Revenues (From City Customers)	\$39.4 million	\$47.8 million	+ 21%
Fairfax County Operating Contributions	\$11.2 million	\$10.7 million	- 4%
Fairfax County IRR Contributions	\$3.2 million	\$3.3 million	+ 4%
Fairfax County Capital Contributions	\$14.1 million	\$19.8 million	+ 40%
Debt Proceeds	\$39.7 million	\$137.9 million	+ 247%
Use of Interest Income and Fund Balance	\$8.0 million	\$8.2 million	+ 2%
TOTAL FUNDING SOURCES	\$115.9 million	\$227.9 million	+ 97%
Operating Expenses	\$28.3 million	\$28.3 million	0%
Debt Service Payments	\$14.1 million	\$13.9 million	- 1%
IRR Expenses	\$5.8 million	\$5.8 million	0%
Capital Expenses	\$63.1 million	\$179.8 million	+ 185%
Additions to Fund Balance	\$4.4 million	-	- 100%
TOTAL EXPENSES AND CAPITAL OUTLAY	\$115.9 million	\$227.9 million	+ 97%

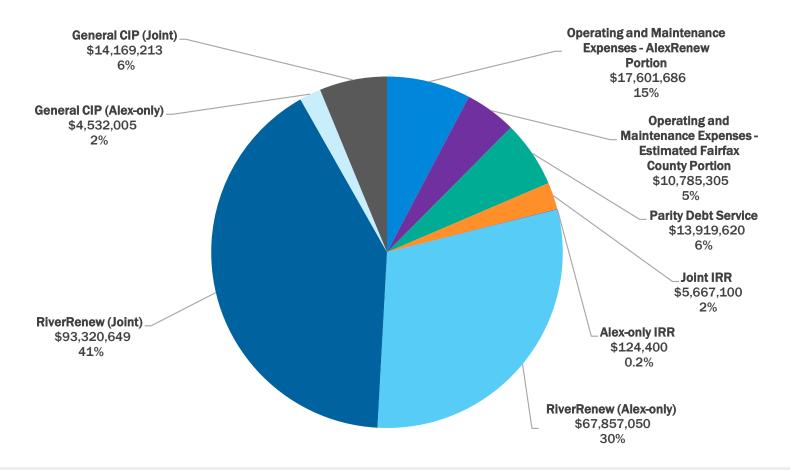


# **Overview of Proposed FY 2022 Revenue**





# **Overview of Proposed FY 2022 Expenses**





# **FY 2022 Budget Highlights**



#### **Debt**

- Interest rates on new debt locked in
- 1.88% on \$321M WIFIA
- 1.35% on \$185M CWRLF



## Staffing

- Benefits costs constant
- Lift pay freeze
- Lift hiring freeze
- Merit increases included for eligible employees



## **Capitals and Renewals**

- Total 10-year spend of \$721 million
- First year of peak in tunnel spending
- \$185 million requested for FY 2022

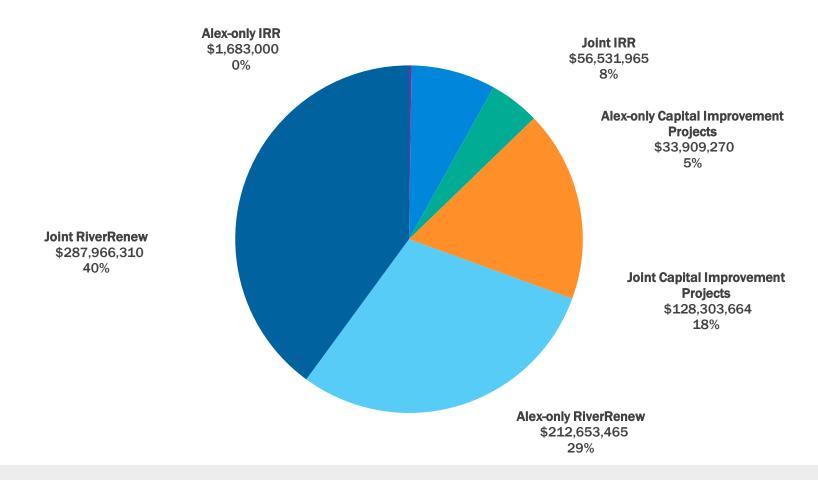


#### **Operations**

- Commodity cost increases
  - Chemicals
  - Biosolids
- Investments in technology and customer outreach
- Resources needed to continue to adapt to COVID

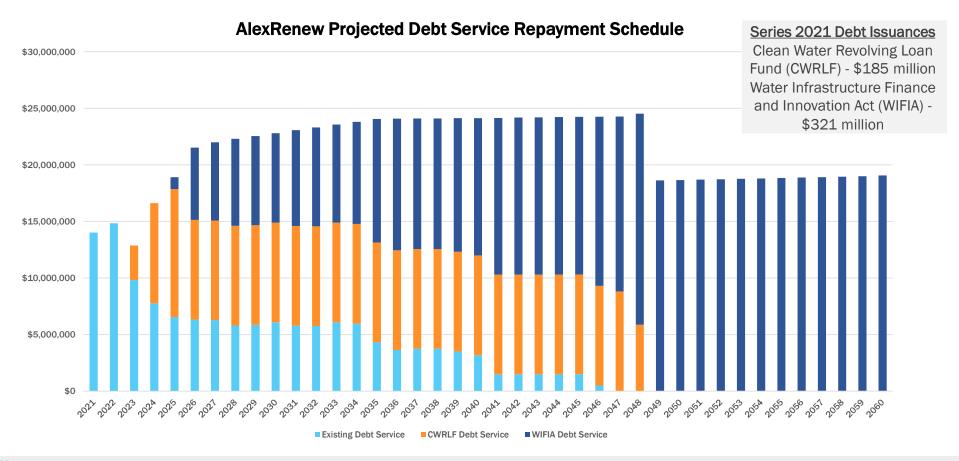


# **Summary of Total 10-year Capital Expenditures**





# **Debt Service Payments Increase Gradually To Ease Rate Impacts**







# AlexRenew is Proposing a Rate Adjustment for the Next Two Fiscal Years

<b>Proposed Two-</b>
<b>Year Rate</b>
Adjustment

Fiscal Year	Beginning on:	Maximum Rate Adjustment
2022	July 1, 2021	6.9%
2023	July 1, 2022	6.5%

#### **Benefits of a Two-Year Rate Adjustment:**



Maximizes efficiency of staff and consultant time



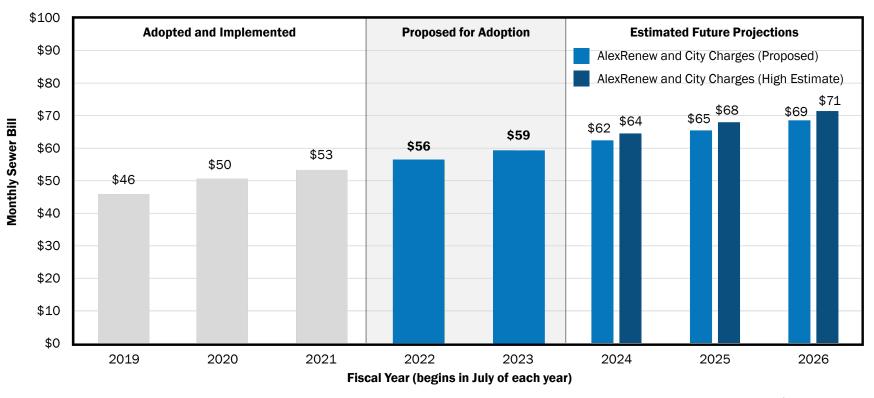
Allows for adjustment of rates as conditions evolve



**Provides certainty** for CIP funding, particularly in FY 2022-23 when Tunnel Project spending peaks



# Proposed Adjustments in Fiscal Years 2022 and 2023 and Future Estimated Rate Projections through RiverRenew Program

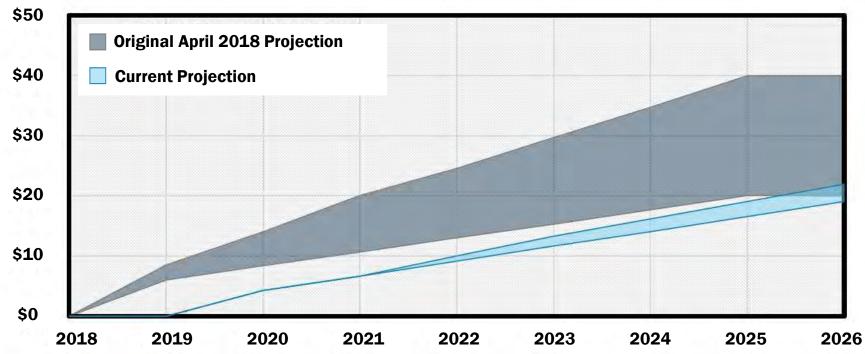


Note: Based on 4,000 gallons consumption, including estimated City charge as of January 2020; Assumes City sewer charge does not increase from its \$2.28 per KGAL.



# **Current RiverRenew Fee Projections on Lower End of Original Projections from April 2018 Due to Locked-in Historic Low Interest Rates**

#### **Incremental Bill Impacts from RiverRenew**



Note: Based on 4,000 gallons consumption, excluding City charge



# **Rate Adjustment Chart for FY 2022-23**

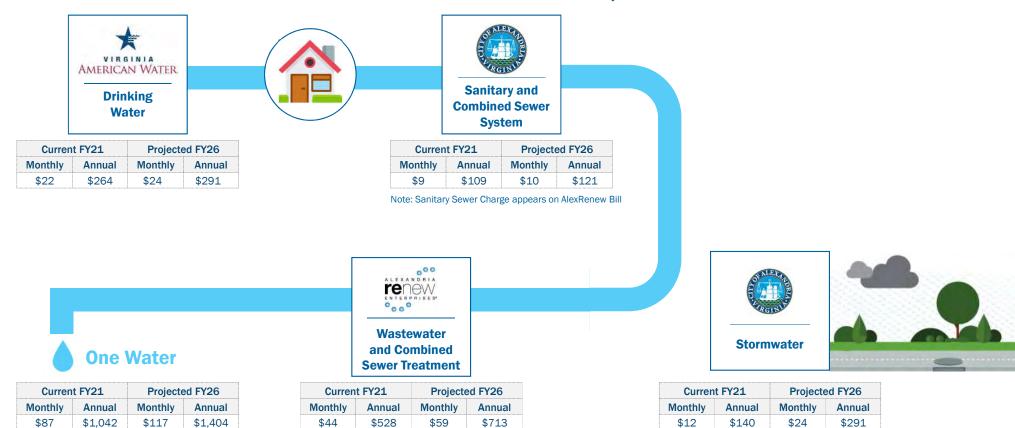
	Existing	FY 2022	FY 2023
Base - Residential	\$11.54	\$12.34	\$13.14
Base - Commercial (Meter Size)			
5/8"	\$34.63	\$37.02	\$39.42
3/4"	\$34.63	\$37.02	\$39.42
1"	\$86.59	\$92.55	\$98.55
1-1/2"	\$173.17	\$185.10	\$197.10
2"	\$277.08	\$296.16	\$315.36
3"	\$519.52	\$555.30	\$591.30
4"	\$865.87	\$925.50	\$985.50
6"	\$1,731.74	\$1,851.00	\$1,971.00
8"	\$2,770.79	\$2,961.60	\$3,153.60
Flow (per 1,000 gallons)	\$8.13	\$8.69	\$9.26

AlexRenew Monthly Residential Bill, 4,000 gallons <sup>1</sup>	\$44.08	\$47.10	\$50.18
Change in \$	\$2.73	\$3.04	\$3.08
Change by %	6.6%	6.9%	6.5%

<sup>&</sup>lt;sup>1</sup> Excludes City charge



# **Estimated Cost of One Water in Alexandria, VA**

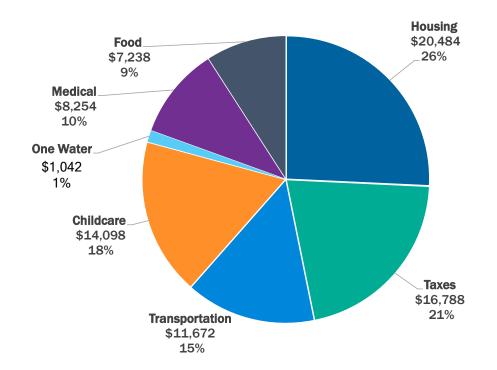


Note: Based on known current increase projections from various Alexandria water entities

Note: Stormwater Fee appears on Real Estate Bill



# Cost Impact to Various Household Incomes in Alexandria (Based on annual costs for a family of 2 adults and 1 child)



Sum of Basic Living Costs: \$79,578

Household Income

20th Percentile: \$52,600 <sup>1</sup>

40th Percentile: \$86,200 <sup>1</sup>

Living Wage: \$87,235

Poverty Wage: \$21,715

Median Household Income: \$100,939<sup>2</sup>

• % of Income Spent on Housing 20.1%

150% of the Federal Poverty Line: \$31,995

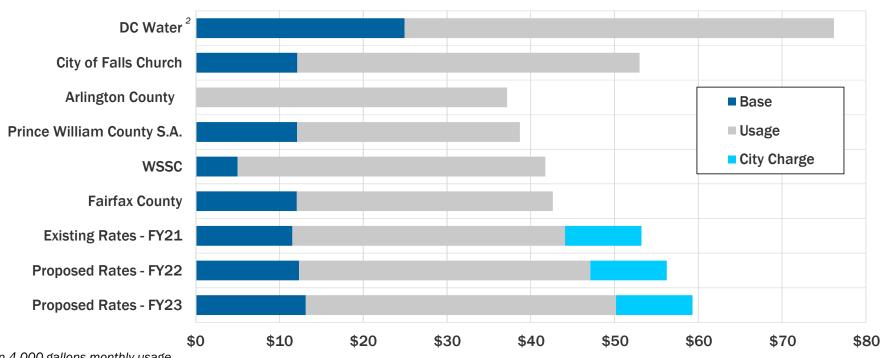


<sup>&</sup>lt;sup>1</sup> Estimated based on US Census ACS income distribution 2019 survey

<sup>&</sup>lt;sup>2</sup> US Census 2019 estimate

# **AlexRenew Rates Compared to Regional Peer Rates**

Monthly Sewer Charges For Single Family Residential Customers <sup>1</sup>



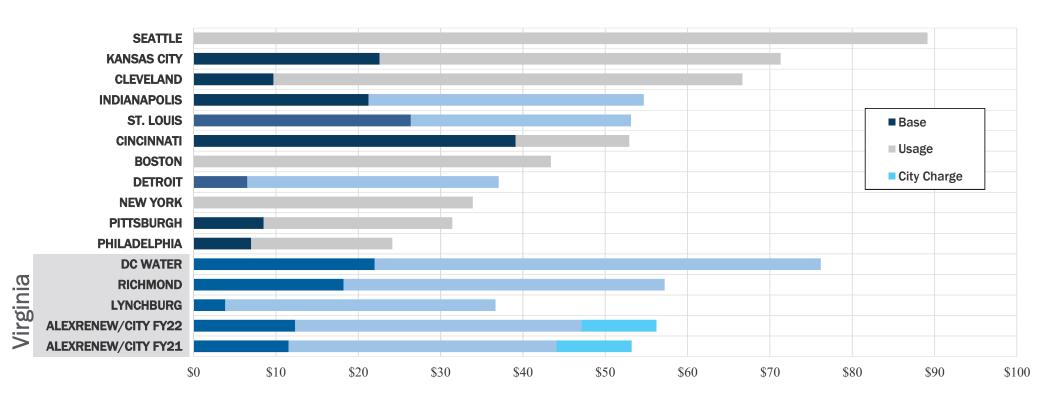
<sup>&</sup>lt;sup>1</sup> Based on 4,000 gallons monthly usage

<sup>&</sup>lt;sup>2</sup> DC Water is the only other local combined sewer community besides AlexRenew



# **AlexRenew Rates Compared to CSO Community Rates**

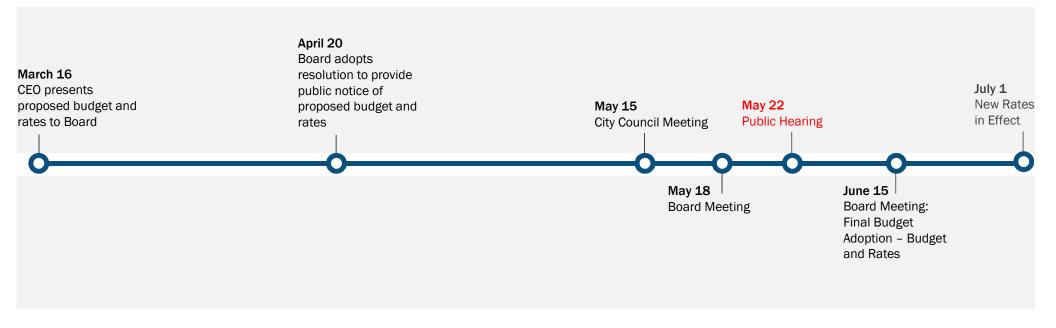
Monthly Sewer Charges For Single Family Residential Customers <sup>1</sup>



<sup>&</sup>lt;sup>1</sup> Based on 4,000 gallons monthly usage



# Fiscal Year 2022-2023 Rate Adjustment Timeline





# **Community Outreach Used for Rate Adjustment**







**Printed Materials** 



**Community Meetings** 



**Press and Media** 



Paid Advertising

- AlexRenew.com
- RiverRenew.com
- Social Media (Facebook, Twitter)
- Bill Stuffer

- RiverRenew Stakeholder Advisory Group
- Council-Board Workgroup

Press Release

- Print Ads
- Digital Ads





To learn more, visit www.alexrenew.com



**Board of Directors** 

John Hill, Chair James Beall, Vice Chair William Dickinson, Sec'y-Treas Bruce Johnson Adriana Caldarelli

Chief Executive Officer Karen L. Pallansch. P.E., BCEE

#### **MEMORANDUM**

General Counsel
McGuireWoods, LLP

TO: Alexandria Renew Enterprises Board of Directors

FROM: Karen Pallansch, CEO

DATE: June 8, 2021

SUBJECT: Action Item, Alexandria Only – Unfinished Business - Adopt AlexRenew Sewer

Rates for Fiscal Years 2022 and 2023

<u>Information</u>: A public comment period was posted and a public hearing held on Saturday, May 22<sup>nd</sup>, at 9:30 a.m. to receive comments on AlexRenew's Notice of Intent to Adopt Certain Rates, Fees and Charges for Fiscal Year (FY) 2022 and FY2023. No public comments were received.

#### Recommendation:

Staff respectfully requests that the Board adopt the attached resolution enabling AlexRenew's Rate Change of 6.9% and 6.5% for FY22 and FY23, respectively.

<u>Discussion</u>: Staff has proposed a rate increase of 6.9% and 6.5% respectively for FY2022 and FY2023 to accommodate increased spending on the RiverRenew program. These rate changes have been incorporated in the FY2022 AlexRenew Budget being presented this evening for final board approval.

The proposed Final Draft FY22 Operating and Capital Budget includes an Operating Budget of \$28.3 million. It includes a Capital Budget of \$179.88 million, for Joint Use and Alexandria only projects. Use of debt proceeds to fund capital projects increases 247% over FY2021.

The total AlexRenew Budget for FY2022 is \$227,977,027. Overall, this Final Draft reflects an approximately 97% increase in the total budget year-over-year, which is primarily driven by the increased capital spending planned for the RiverRenew program.

#### Congruence with AlexRenew Strategic Plan:

This action supports the strategic outcome of Financial Stewardship.

ACTION TAKEN:	APPROVED:	DISAPPROVED:
	ADDDOVED WITH MODIFICATIONS	
	APPROVED WITH MODIFICATION:	
	MODIFICATIONS:	

**ATTACHMENT** 

1800 Limerick Street, Alexandria Virginia 22314 \* 703-721-3500 \* alexrenew.com

Alexandria's Water Transformers

### RESOLUTION TO ADOPT AND CHANGE CERTAIN RATES, FEES AND CHARGES

BE IT RESOLVED, that the City of Alexandria, Virginia Sanitation Authority d/b/a Alexandria Renew Enterprises, Inc., adopts the following Rates, Rules and Regulations schedule:

Description	Meter Size	Current Effective July 1, 2020	Proposed Effective July 1, 2021	Proposed Effective July 1, 2022
		Per 1,000 Gallons	Per 1,000 Gallons	Per 1,000 Gallons
Individually Metered Residential Service - Wastewater Treatment Charge	All Meters	\$8.13	\$8.69	\$9.26
Commercial Service - Wastewater Treatment Charge	All Meters	\$8.13	\$8.69	\$9.26
Description	Meter Size	Current Effective July 1, 2020	Proposed Effective July 1, 2021	Proposed Effective July 1, 2022
Residential Base Charge	All Meters	\$11.54	\$12.34	\$13.14
Commercial Base Charge	5/8"	\$34.63	\$37.02	\$39.42
	3/4"	\$34.63	\$37.02	\$39.42
	1"	\$86.59	\$92.55	\$98.55
	1-1/2"	\$173.17	\$185.10	\$197.10
	2"	\$277.08	\$296.16	\$315.36
	3"	\$519.52	\$555.30	\$591.30
	4"	\$865.87	\$925.50	\$985.50
	6"	\$1,731.74	\$1,851.00	\$1,971.00
	8"	\$2,770.79	\$2,961.60	\$3,153.60
			4	4
Minimum Deposit Based on Meter Size		\$0.00	\$0.00	\$0.00

This Resolution shall take effect July 1,	2021.
Adopted this day of, 2021	
Secretary-Treasurer	
,	

Chairman



**Board of Directors** 

John Hill, Chair James Beall, Vice Chair William Dickinson, Sec'y-Treas Bruce Johnson Adriana Caldarelli

Chief Executive Officer Karen L. Pallansch. P.E., BCEE

### **MEMORANDUM**

General Counsel McGuireWoods, LLP

TO: Alexandria Renew Enterprises Board of Directors

FROM: Karen Pallansch, CEO

DATE: June 8, 2021

SBJECT: Action Item, Joint Use – Unfinished Business - Review and Approve Final Draft

Fiscal Year 2022 Operating and Capital

<u>Information</u>: A public comment period was provided to the community to receive comments on AlexRenew's Fiscal Year (FY) 2022 Operating and Capital Budget, culminating in a public hearing held on Saturday, May 22, at 9:30 a.m. No comments on the budget were received.

#### **Recommendation:**

Staff respectfully requests that the Board approve the FY 2022 Operating and Capital Budget.

<u>Discussion</u>: Staff has presented the final draft of the FY2022 Operating and Capital Budget. AlexRenew has adapted to the pandemic and has considered its impacts on our operations and finances and our community. The service we provide, exceptional wastewater interception and treatment, has never been more critical.

The proposed Final Draft FY22 Operating and Capital Budget includes an Operating Budget of \$28.3 million. It includes a Capital Budget of \$179.88 million, for Joint Use and Alexandria only projects. Use of debt proceeds to fund capital projects increases 247% over FY2021.

The total AlexRenew Budget for FY2022 is \$227,977,027. Overall, this Final Draft reflects an approximately 97% increase in the total budget year-over-year, which is primarily driven by the increased capital spending planned for the RiverRenew program.

Staff has proposed a rate increase of 6.9% and 6.5% respectively for FY2022 and FY2023 to accommodate increased spending on the RiverRenew program. These rates are incorporated into this budget.

### Congruence with AlexRenew Strategic Plan:

This action supports the strategic outcome of Financial Stewardship.

ACTION TAKEN:	APPROVED:	DISAPPROVED:
	APPROVED WITH MO	DIFICATION:
	MODIFICATIONS:	
1800 Lim	erick Street, Alexandria Virginia	22314 • 703-721-3500 • alexrenew.com

Alexandria's Water Transformers

YOUR INVESTMENTS AT WORK ALEXANDRIA FY22 Operating and Capital Budget July 1, 2021 - June 30, 2022 **Alexandria Renew Enterprises** Alexandria, Virginia FY 2022 Preliminary Draft Budget - March 16, 2021





AlexRenew Leadership	
Chief Executive Officer's Message	4
Understanding the Budget	5
AlexRenew's 2040 Vision	
Budget Timeline	
Consolidated Enterprise Budget Statement	
Consolidated Enterprise Budget Summary	1
Determining Rates, Charges and Revenues	14
Revenue Fund Statement	16
Fairfax County Contributions	
Operating Fund Statement	18
Adaptive Culture Highlights	19
Parity Debt Service Fund Statement	23
IRR Fund Statement: Joint Use Facilities Account	24
IRR Fund Statement: General Account	25
General Fund Statement	26
10-year Capital Improvement Program	27
Alexandria-Only CIP Project Details	33
Joint Use Facilities CIP Project Details	48
Indenture and Financial Policy Compliance	104

**Appendix A - Financial Policies** 



# Alexandria Renew Enterprises Board of Directors

John B. Hill, Chairman
James Beall, Vice Chairman
William Dickinson, Secretary-Treasurer
Bruce Johnson, Member
Adriana Caldarelli, Member

### **Fairfax County Representative to the Board**

Shahram Mohsenin, P.E.

### **Executive Staff**

Karen L. Pallansch, Chief Executive Officer
Liliana Maldonado, Chief Environmental Performance Officer
Christine McIntyre, Chief Financial Officer
Dave Roberts, Chief Information Technology Officer
Wendy Callahan, Director of Human Resources
Allison Deines, Director of Research and Strategy Engagement
Caitlin Feehan, RiverRenew Program Director

### **Chief Executive Officer's Message**



### To the Board of Directors, Alexandria Renew Enterprises:

Equitable access to clean, healthy water resources is essential for a community's well-being and economic development. Investment in wastewater and water infrastructure creates local jobs, supports local businesses, and improves public health. These are critical success factors as the Nation cautiously builds back from the COVID-19 pandemic.

However, as the community slowly reopens, AlexRenew recognizes that the pandemic has caused disproportionate economic strain on some members of the community. The Fiscal Year 2022 proposed budget and rate structure minimize increases to residential and commercial customers, while maintaining a fiscally sustainable utility and building for the future. The proposed Operating Budget totals \$28.3 million, representing a zero year-over-year increase, a decision AlexRenew made to minimize needed rate increases due to the impacts of COVID-19 on the community.

The proposed Capital Improvement Program budget totals \$185.6 million. This is a significant increase relative to last year's budget and reflects the increased investment needed to implement the RiverRenew program. The budget includes planned spending increases as work on RiverRenew accelerates in the upcoming year and expenditures on this Program peak in 2023. AlexRenew recently issued two new sewer revenue bonds to fund this construction spending and forecasts that steady annual rate increases will be required in order to repay the bonds.

The RiverRenew program is the City's largest infrastructure project to date. RiverRenew is in response to a 2017 legislative mandate by the Commonwealth of Virginia to fix four combined sewer outfalls in the older parts of Alexandria. The Program features a new network of deep tunnels and sewers that will connect to the outfalls, which currently pollute the City's waterways on rainy days, to capture millions of gallons of sewage for treatment at AlexRenew. By law, RiverRenew must be completed by July 1, 2025. To date, the team has met all major milestones that were set out at program inception in order to meet this deadline.

Looking to the future, AlexRenew will continue to balance the significant financial obligations of the RiverRenew program with the expenditures required to keep its existing wastewater infrastructure well-maintained and capable of supporting increased demands in the future. This balance is reflected in the budget and investments AlexRenew is planning for Fiscal Year 2022.

AlexRenew continues to improve local waterways and help make the environment a cleaner, healthier place, and looks forward to continuing the strong community partnerships that help keep local waterways clean. Thank you for your passionate support of AlexRenew's clean water mission.

Karen Pallansch, Chief Executive Officer

**Alexandria Renew Enterprises** 

### **Understanding the Budget**



AlexRenew's budget is a financial instrument, crafted within a financial, legal, policy, regulatory and capital investment framework to ensure financial sustainability, support public health, and provide a clean, healthy water environment for the community. The budget is developed in a manner that ensures AlexRenew has the financial resources to efficiently construct, operate, and maintain a water resource recovery facility, intercepting system, and pump stations that comply with state and federal law.

Current expenses and capital outlays are estimates based on experience and judgment related to cost trends in labor, materials, and services required to operate and maintain AlexRenew's facilities. AlexRenew has no discretion with respect to the level of service it must provide to meet its regulatory requirements, and no discretionary programs within its assigned scope of activity. The primary purpose of the budget is to ensure AlexRenew maintains its mandated level of service, satisfies the requirements of the Master Indenture of Trust ("Indenture"), and achieves the objectives of AlexRenew's Financial Policies.

AlexRenew has only two major sources of revenue to fund all expenditures: wastewater treatment charges paid by City of Alexandria customers, and the reimbursement of a portion of expenses paid by Fairfax County. Fairfax County makes payments to AlexRenew under an amended and restated Service Agreement dated October 1, 1998 ("Fairfax County Agreement"). In accordance with the Fairfax County Agreement, Fairfax County pays a percentage of operations and maintenance expenses based upon sewer flow volume. Fairfax County also contributes to the Improvement, Renewal and Replacement Fund (IRR) and Capital Improvement Program (CIP), at predetermined levels, to allow for the upgrade and replacement of capital assets as they depreciate, and the acquisition of new assets associated with regulatory compliance.

### What is AlexRenew's Strategic Plan?

The AlexRenew Strategic Plan cascades from the AlexRenew's 2040 Vision, shown on the following page. The 2040 Vision was originally developed in 2012 by AlexRenew's citizen-led Board and was most recently updated in 2018. In support of the 2040 Vision, Strategic Plan sets organizational objectives and drives the organization's budget. The current Strategic Plan identifies twelve priority objectives, listed below.

#### Strategic Outcome 1: Operational Excellence

- 1.1 Reliably and consistently produce quality products from our community's wastewater
- 1.2 Become a leading digital community in the water sector

#### Strategic Outcome 2: Public Engagement and Trust

- 2.1 Lead regional efforts to keep our watershed healthy and thriving
- 2.2 Deepen understanding of One Water, the Value of Water, AlexRenew and RiverRenew and related issues
- 2.3 Support and advance AlexRenew and water sector defining research that promotes triple bottom line sustainability

#### **Strategic Outcome 3: Watershed Stewardship**

- 3.1 Infrastructure partnerships increase AlexRenew reputation and long term effectiveness as a community anchor
- 3.2 Promote AlexRenew's innovative spirit through a network of partners and cross sector collaborators

#### **Strategic Outcome 4: Adaptive Culture**

- 4.1 Unleash employee support for AlexRenew's vision, values, outcomes and public service mission
- 4.2 Continually enhance the safety, security and wellness of our people
- 4.3 Equip our employees with the knowledge, skills and certifications to execute their role in providing a resilient organization and community

#### Strategic Outcome 5: Financial Stewardship

- 5.1 Deliver cost effective and balanced wastewater services to our community and contractual partners
- 5.2 Aggressively seek alternative financing sources and seek best debt financing options



# 2040 Vision

# By 2040, AlexRenew has effectively partnered with all watershed stakeholders to:

Enable local citizens the opportunity to embrace the best use of water resources and establish a **personal connection** with **local waterways**.

Create a **healthy environment** and improve **quality of life** through the exceptional reclamation of used water resources.

**Sustainably** manage water as a **single resource** through the entire water cycle.

Maximize use of multiple financial options to continue **fiscal stability**.

### **Strategic Outcomes**



**Operational Excellence:** 100% compliance with all imposed mandates through continuous improvement efforts documented by EMS.



**Public Engagement and Trust:** Transparency in all public interactions.



**Watershed Stewardship:** Sustainability and resiliency integrated through effective partnerships.



**Adaptive Culture:** All employees continue to be fully rounded water professionals.



**Effective Financial Stewardship:** Provide clean water cost effectively

### **Understanding the Budget**



#### How is AlexRenew's Budget Organized?

AlexRenew builds its budget from documents that provide legal or internal policy direction. These documents include a Master Indenture of Trust (Indenture) and related financing documents; the Fairfax County Service Agreement; a Service Agreement with the City of Alexandria; a service agreement between AlexRenew and Arlington County (Arlington County Agreement); and Financial Policies adopted by the AlexRenew Board of Directors.

The Indenture is a legal agreement that mandates how AlexRenew will collect and use its revenues for operations, maintenance and capital expenses. This document requires that wastewater treatment charges collected from City of Alexandria sewer system customers be deposited in a Revenue Fund. This document also requires operating expense payments are made by Fairfax County to AlexRenew, for its reserved capacity in the sewer system, also be deposited in the Revenue Fund. The amount due to AlexRenew from Fairfax County is established in the aforementioned Fairfax County Service Agreement.

The Fairfax County Service Agreement further directs the amount and timing for monies to be paid by the County to AlexRenew for improvements and repairs to the sewer system infrastructure and investments in major capital projects.

The Arlington County Service Agreement is like the Fairfax County Service Agreement. This legal document establishes the amount and timing for monies paid by AlexRenew to Arlington County for agreed upon capacity in the Arlington County sewer system by the northwestern quadrant of the City of Alexandria.

AlexRenew's budget is also structure to comply with the Financial Policies adopted by the Board of Directors to maintain a combined 120 days of reserves in the Operating Fund and General Reserve sub-Fund, to ensure that revenues available to pay debt service are at least equal to 1.50 times the amount of debt service due in any fiscal year, and the fund at least 15% of the Capital Improvement Program from cash and reserves (PAYGO).

### **Budget Timeline**



AlexRenew utilizes a fiscal year cycle ending June 30. The FY 2022 budget will encompass the 12-month period from July 1, 2021 – June 30, 2022. AlexRenew typically develops the budget during the prior fiscal year before it undergoes review by the Board of Directors and then the public. The FY 2022 budget cycle also includes the adoption of new rates and charges for FY 2022 and FY 2023.

Month	Customer	Board of Directors	Staff					
August - February			Proposed Budget Development Departments prepare budget proposals; CEO develops a balanced proposed budget.					
March-April		Budget Review Board of Directors request additional information on specific budget issues from staff.	The CEO presents the proposed budget and rates to the Board of Directors.					
May	Customers are informed of proposed budget and rates via posting to the AlexRenew website and may provide written comments, if any. Customers invited to attend Public Hearing May 22.							
June		Final Adoption Board of Directors makes final decisions and adopts the AlexRenew budget for the upcoming fiscal year.	Budget adoption: June 15, 2021 Execute adopted FY 2022 Budget starting: July 1, 2021					



### **Consolidated Enterprise Budget Statement**

AlexRenew begins its annual budget presentation by preparing a Consolidated Enterprise Budget Statement (Statement) that combines all of the estimated sources and uses of funds for the upcoming fiscal year. This statement is organized in accordance with the terms mandated in Article VII of the Indenture. The primary purpose for this Statement is to demonstrate that the overall FY 2022 operating and capital budgets are in "structural" balance – which means all of the revenues and expenses are consistent with the historical financial performance, all balances that remain in the prescribed funds and accounts meet stated requirements, and if total revenues exceed total expenses, any potential excess funds are deposited in the General Fund to serve as reserves.

The graphic below provides a visual presentation of the flow of monies through the financial structure established in the Indenture. A definition for each fund and account is provided on the following page. In general, customer payments and Fairfax County operating expense charges are deposited in the Revenue Fund and are subsequently transferred to other Funds and Accounts in the order of priority (per below) and the amounts prescribed in the Indenture.

### AlexRenew Flow of Funds Revenue Fund Operating Fund 60 Days of Budgeted Fairfax contributes % of operating expense based on flow Parity Debt Service Fund Debt Service Improvement, Renewal, and Only If DSR Less Than Replacement Fund **DSR** Requirement Joint Use General Account Facilities Account Debt Service Fund AlexRenew and Fairfax Amount Determined by contribute equal monthly AlexRenew installments of annual share General Fund Additional AlexRenew Operating Reserve **Active Funds** Capital Funding Sub-Fund Fairfax contributes variable 60 Days of Budgeted monthly capital contributions Operating Expenses which are formulaic based on actual expenditures

### **Consolidated Enterprise Budget Statement**



The chart below serves as a glossary that can be used to better understand the purpose, order of priority and funding method for each of the Funds and Accounts established in the Indenture.

### **AlexRenew Fund Overview**

Master Indenture of Trust - Flow of Funds									
Revenues	Revenues means all revenues, receipts and other income derived or received by AlexRenew from owning and operating the utility system. This primarily includes AlexRenew wastewater treatment charges and Fairfax County operating expense charges.								
Revenue Fund	Revenues are initially deposited into the Revenue Fund and then transferred to the other funds in the following order of priority.								
Operating Fund	To the Operating Fund to pay Operating Expenses. At the end of each month, AlexRenew must ensure at least 1/6th (or 60 days) of annual budgeted operating expenses are deposited into the operating fund.								
Parity Debt Service Fund	To the Parity Debt Service in order to pay debt service payments in equal monthly amounts such that debt service payments can be paid when due.								
Improvement, Renewal and Replacement (IRR) Fund – Joint Use Facilities Account	To the Joint-Use Facilities Account of the IRR Fund an amount equal to $1/12$ th of AlexRenew's share of the amount due.								
Improvement, Renewal and Replacement (IRR) Fund – General Account	To the General Account of the IRR Fund in an amount predetermined by AlexRenew.								
General Fund	To the General Fund any revenues remaining.								

The Statement on the following page presents a consolidated profile of AlexRenew's overall operating and capital budgets for FY 2022. This schedule directly follows the flow of funds mandated in the Indenture.

## **Consolidated Enterprise Budget Statement**



	Adopted	Proposed
Consolidated Enterprise Budget Statement	FY2021	FY2022
BEVENUE FUND (Des Mandes la destant)		
REVENUE FUND (Per Master Indenture)  AlexRenew Wastewater Treatment Charges	\$ 39,492,000	\$ 47,814,540
Fairfax County Operating Expense Charge	11,272,272	10,785,305
Total Revenues	50,764,272	58,599,845
	30,101,212	00,000,010
OPERATING FUND		
Beginning Balance	4,742,230	4,666,355
Revenue Fund Transfer	28,301,116	28,376,991
Interest Income	10,000	10,000
Operating Expenses	(28,386,991)	(28,386,991
Ending Balance (Operating Fund Reserve)	4,666,355	4,666,355
DEVENUE FUND DAI ANOT ITALA DAVANCE LEGG Transfer to Operating Fundi	20,462,456	20 202 051
REVENUE FUND BALANCE [Total Revenues LESS Transfer to Operating Fund]	22,463,156	30,222,855
PARITY DEBT SERVICE FUND		
Beginning Balance	7,329,428	12,364
Revenue Fund Transfer	6,401,276	13,817,255
Interest Income	90,000	90,000
Parity Debt Service Payment	(13,820,704)	(13,919,620
Ending Balance	12,364	(0
REVENUE FUND BALANCE [LESS transfer to Parity Debt Service Fund]	16,061,880	16,405,600
IMPROVEMENT, RENEWAL AND REPLACEMENT FUND		
Joint Use Facilities Account		
Beginning Balance	8,500,404	8,319,883
Revenue Fund Transfer	2,230,239	2,319,561
Fairfax County Annual Required Contribution	3,217,340	3,346,197
IRR Joint Use Facilities Expenses	(5,628,100)	(5,667,100
Ending Balance	8,319,883	8,318,542
Litting balance	0,313,863	5,515,542
General Account (Alex-only)		
Beginning Balance	-	-
Revenue Fund Transfer	250,400	124,400
IRR Alex-Only Expenses	(250,400)	(124,400
Ending Balance	-	-
REVENUE FUND BALANCE [LESS transfer for IRR Funds]	13,581,241	13,961,638
GENERAL FUND		
Beginning Balance	40,629,271	45,046,760
Revenue Fund Transfer	13,581,241	13,961,638
Interest Income	15,000	15,000
Alex-Only General CIP Capital Costs	(2,278,540)	(4,532,005
Transfer to CIP - Joint Use Facilities	(6,900,213)	(17,527,058
Ending Balance	45,046,760	36,964,336
General Reserve sub-Fund	(4,666,355)	(4,666,355
Available Balance	40,380,405	32,297,981
REVENUE FUND BALANCE [LESS transfer to General Fund]		_
PROJECT FUND		
Beginning Balance	-	
Parity Debt / Prior Issue Bond or Grant Proceeds	9,770,774	3,573,000
Parity Debt / New Bond or Grant Proceeds	30,000,000	134,395,696
		(137,968,696
Transfer to CIP - Joint Use Facilities	(39,770,774)	
Transfer to CIP - Joint Use Facilities  Ending Balance	(39,770,774)	
	(39,770,774)	
Ending Balance	(39,770,774)	
Ending Balance  CAPITAL IMPROVEMENT PROGRAM - JOINT USE FACILITIES	(39,770,774) - - 6,900,213	17,527,058
Ending Balance  CAPITAL IMPROVEMENT PROGRAM - JOINT USE FACILITIES  Beginning Balance	-	
Ending Balance  CAPITAL IMPROVEMENT PROGRAM - JOINT USE FACILITIES  Beginning Balance  General Fund Transfer	6,900,213	137,968,69
Ending Balance  CAPITAL IMPROVEMENT PROGRAM - JOINT USE FACILITIES  Beginning Balance  General Fund Transfer  Project Fund Transfer	6,900,213 39,770,774	137,968,69
Ending Balance  CAPITAL IMPROVEMENT PROGRAM - JOINT USE FACILITIES  Beginning Balance  General Fund Transfer  Project Fund Transfer  Fairfax County Contribution	6,900,213 39,770,774	17,527,058 137,968,690 19,851,158

## renew Internises

### **Consolidated Enterprise Budget Summary**

The schedule below summarizes the funding sources and expenses associated with AlexRenew's FY 2022 budget. At approximately 81%, capital outlay represents the largest share of the budget. Together with the Parity Debt Service Fund at 6%, these combined expenses are 87% of the FY 2022 budget, demonstrating the capital-intensive nature of the water utility business.

The FY 2022 revenue projection is based on the rates and charges AlexRenew anticipates will be in effect for FY 2022 as further detailed on pages 14-15 to follow. The projection includes proposed rate increases, as well as certain assumptions about the impact of the COVID-19 pandemic on AlexRenew's revenues.

The operating budget shows a zero increase year-over-year. This is the second year without an operating budget increase. The historical trend shows operating expenses increase at least at the approximate rate of inflation. This reflects an effort to manage costs while our community recovers from impacts related to COVID-19.

The proposed budget also provides continued funding for improvement, repair and replacement projects, reflecting an effort to ensure timely upgrades of AlexRenew's infrastructure to maintain efficient operations. Capital spending is projected to increase very significantly in FY 2022 to fund the RiverRenew Tunnel Project.

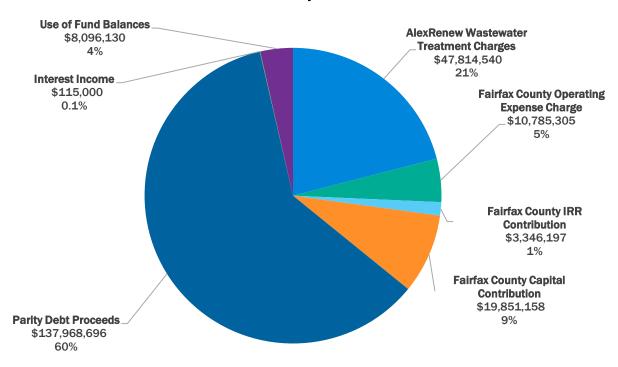
The FY 2022 budget projects the spend down of \$8 million in general fund balance, largely to fund the cash portion of the Capital Improvement Program, as well as the utilization of \$137 million in debt financing to fund RiverRenew construction.

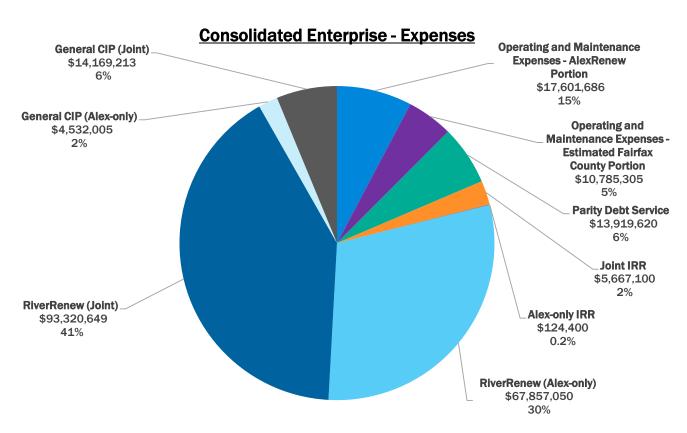
The pie charts on the following page depict funding sources and expenses for the FY 2022, again highlighting the significant activity related to debt financing and capital project construction associated with RiverRenew.

		Adopted		Proposed	ANNUAL
ondensed Summary		FY2021		FY2022	VAR %
OPERATING REVENUES					
AlexRenew Wastewater Treatment Charges	\$	39,492,000	\$	47,814,540	21%
Fairfax County Operating Expense Charge		11,272,272		10,785,305	-4%
	\$	50,764,272	\$	58,599,845	15%
IR&R AND CAPITAL CONTRIBUTIONS					
Fairfax County IRR Contribution	\$	3,217,340	\$	3,346,197	4%
Fairfax County Capital Contribution		14,186,824		19,851,158	40%
	\$	17,404,164	\$	23,197,355	33%
DEBT PROCEEDS AND OTHER SOURCES					
Parity Debt Proceeds	\$	39,770,774	\$	137,968,696	247%
Interest Income		115,000		115,000	0%
Use of Fund Balances		7,889,096		8,096,130	3%
	\$	47,774,871	\$	146,179,826	206%
TOTAL FUNDING SOURCES	\$	115,943,307	\$	227,977,028	97%
OPERATING EXPENSES	_	47.444.740	_	47.004.000	20/
Operating and Maintenance Expenses - AlexRenew Portion Operating and Maintenance Expenses - Estimated Fairfax County Portio	\$	17,114,719 11,272,272	\$	17,601,686 10,785,305	3% - <b>4</b> %
Operating and Maintenance Expenses - Estimated Fairfax County Portio	\$	28,386,991	\$	28,386,991	-4% 0%
NON-OPERATING EXPENSES	Þ	28,380,991	Þ	28,380,991	0%
		44402070		42.040.000	-1%
Parity Debt Service Joint IRR		14,123,976 5,628,100		13,919,620 5,667,100	-1% 1%
Alex-only IRR		250,400		124,400	-50%
Fund Balance Additions		4,417,489		124,400	-30 %
Fully Balance Additions	\$	24,419,965	\$	19,711,120	- <b>19</b> %
CAPITAL OUTLAY	Ψ	24,413,303	Ψ	13,111,120	-1370
RiverRenew (Alex-only)	\$	_	\$	67.857.050	100%
RiverRenew (Alex-Only)	Ψ	46,656,400	Ι Ψ	93,320,649	100%
General CIP (Alex-only)		2,278,540		4,532,005	99%
General CIP (Joint)		14,201,410		14,169,213	0%
activities (cont.)	\$	63,136,350	\$	179,878,918	185%
TOTAL EXPENSES AND CAPITAL OUTLAY	\$	115,943,307	\$	227,977,027	97%



### **Consolidated Enterprise - Revenues**





### **Determining Rates, Charges and Revenues**



For more than fifteen years, AlexRenew has employed rate modeling to analyze, evaluate and implement an annual and long-term fee structure to support the financial obligations of the enterprise. AlexRenew has engaged an independent, third-party consultant to develop and monitor a rate model designed specifically for AlexRenew. This model is used to manage revenue performance in the current year and to forecast revenue requirements, based on anticipated operating and capital costs, each year over a 10-year time horizon.

In addition to rate modeling, the AlexRenew Board of Directors (Board) has adopted a body of Financial Policies (see Appendix A) to guide the approach to setting rates and maintaining a strong, stable and sustainable financial position. These policies target key financial metrics, represent industry best practices, and ensure AlexRenew maintains cost-efficient operations while delivering superior services for AlexRenew's customers and community.

#### **The Rate Modeling Process**

Annually, upon completion and acceptance of AlexRenew's audited financial statements, and more frequently as necessary, rate consultants review and update the AlexRenew rate model. This process, and the model, is heavily data-driven and uses historical and projected data comprised of billing statistics, historical financial data, the current budget, and capital plan forecasts. The rate consultants perform comprehensive due diligence exercises to validate all information provided by AlexRenew and obtained from other relevant sources. Once validation is complete, the rate consultants review their findings with AlexRenew leadership to discuss observed historical trends, how they compare to prior forecasts, what the current projections are, and whether the consultants should make adjustments for known conditions, as a contingency.

The resultant revenues, and assumptions of additional debt and capital funding, are evaluated relative to AlexRenew's annual cash flow requirements and likely financial position at year-end. This iterative process for each fiscal year over the forecast period allows AlexRenew and its rate consultants to examine how subtle changes to rates or assumptions today have the potential to materially influence financial position across the forecast. It also allows for sensitivity analysis and the ability to examine AlexRenew's financial profile under various hypothetical scenarios, which is instructive to management and provides a stronger basis for recommending the timing and magnitude of potential rate adjustments.

As a single, dominant revenue source that accounts for almost 50% of operating revenues, the Wastewater Treatment Charges are critical to the funding of current operations and long-term financial viability. As a result, it is imperative to combine a thorough understanding of the rate modeling process, strict adherence to the terms of the Indenture, faithfulness to AlexRenew's Financial Policies, and the needs of the community when establishing rates and charges.

### **Revenue Growth Assumptions**

AlexRenew has historically modeled growth in Wastewater Treatment Charges of approximately 0.50% - 2.00% and Fairfax County Operating Expense Charges of approximately 1.00% - 3.00% when determining rates and revenues over the forecast period.

#### **Expenditure Growth Assumptions**

AlexRenew has historically used CPI to evaluate costs over the forecast period and has commonly assumed an inflation range of 2.0% to 3.5%.

#### **Revenue Forecast Assumptions**

For the prior FY 2021 budget, AlexRenew lowered its revenue forecast by 15% to account for the potential for COVID-19 impacts (such as lowered water usage and increased customer delinquencies) to reduce revenues. Since that time, AlexRenew has found the impacts on revenue to be very moderate, and as such, the FY 2022 revenue budget has been increased, reflecting a lower 6% revenue reduction due to COVID-19 factors for the remainder of FY 2021 and only a 3% reduction for the upcoming FY 2022.

Starting in FY 2020, AlexRenew began implementing a 7-year phased rate increase initiative, primarily to fund capital expenditures including the RiverRenew program. The revenue forecast that forms the basis of this budget includes proposed annual rate increases in FY 2022 and FY 2023, as further described on the following page.

### **Determining Rates, Charges and Revenues**



The following schedule details the monthly rates and charges for all individually metered residential customers and commercial customers discharging sewage to and/or requiring wastewater treatment service from AlexRenew. Commercial wastewater customers include all commercial, industrial, government and other public agencies, master-metered residential, and all other accounts or customers not otherwise classified as individually metered residential customers.

A wastewater customer's monthly bill for wastewater interception, treatment and discharge services is based on the sum of their: (1) base charge and (2) wastewater treatment charge, as determined by water meter readings conducted by Virginia American Water, at the customer premise. The base charge serves as the minimum monthly bill for sewer service for all customers served by AlexRenew.

The AlexRenew Board of Directors approved rate adjustments in 2019 for a two-year period to begin funding the RiverRenew program. New rates went into effect July 1, 2019 for FY 2020 and again July 1, 2020 for FY 2021. AlexRenew elected to reduce the planned rate increase for the prior FY 2021 from its original projection of 11% to approximately 6.6% in recognition of the economic stress the pandemic has caused for City residents and its business community. For the upcoming FY 2022 and FY 2023, AlexRenew is proposing similar rate increases as the year prior – 6.9% for FY 2022 and 6.5% for FY 2023. These adjustments are projected to increase the average monthly bill by approximately \$3/month in each year. Based on current projections, these rate increases will allow AlexRenew to maintain its fiscal profile while funding the budget and capital program herein. The chart below details the current FY 2021 rate structure and the proposed rate structures for FY 2022 and FY 2023.

Base Charge. Charge per account based on meter size at the customer premise.

Description	Meter Size	Current (Effective July 1, 2020) Monthly	Proposed (Effective July 1, 2021) Monthly	Proposed (Effective July 1, 2022) Monthly
Residential Base Charge	All Meters	\$11.54	\$12.34	\$13.14
Commercial Base Charge	5/8"	\$34.63	\$37.02	\$39.42
	3/4"	\$34.63	\$37.02	\$39.42
	1"	\$86.59	\$92.55	\$98.55
	1-1/2"	\$173.17	\$185.10	\$197.10
	2"	\$277.08	\$296.16	\$315.36
	3"	\$519.52	\$555.30	\$591.30
	4"	\$865.87	\$925.50	\$985.50
	6"	\$1,731.74	\$1,851.00	\$1,971.00
	8"	\$2,770.79	\$2,961.60	\$3,153.60
Residential Customer Activation Fee		\$15.00	\$15.00	\$15.00

**Treatment Charge.** Charge per account based on water consumption as measured by Virginia American Water from meter at customer premise.

Description	Meter Size	Current (effective July 1, 2020) Per 1,000 Gallons	Proposed (effective July 1, 2021) Per 1,000 Gallons	Proposed (effective July 1, 2022) Per 1,000 Gallons
Individual Meter Residential Wastewater Charge	All Meters	\$8.13	\$8.69	\$9.26
Commercial Wastewater Treatment Charge	All Meters	\$8.13	\$8.69	\$9.26

### **Revenue Fund Statement**



AlexRenew's Indenture establishes nine (9) Funds into which monies may be deposited to manage operating and maintenance, non-operating, and capital obligations. The collection and deposit of monies typically occurs monthly at specified times and in specified amounts, and in a prescribed order of priority.

AlexRenew is required to collect and deposit *Revenues*, as defined in the Indenture, in the Revenue Fund and make monthly transfers to each of its actively managed Funds. Deposits to the Revenue Fund do not include Fairfax County Improvement, Renewal and Replacement (IRR) payments or Capital Contributions. These dollars are deposited by Fairfax County directly into the Joint Use Facilities Account of the IRR Fund or the Project or General Fund for capital outlay reimbursements, as appropriate.

The schedule below presents adopted, proposed and estimated Revenues expected to be received by AlexRenew for the period FY 2021 – FY 2026, respectively. In addition, proposed Revenue transfers to various operating and non-operating Funds are provided to highlight the use or purpose of the funds.

Revenue Fund	Adopted FY2021		Proposed FY2022		VAR %		Estimated FY2023		Estimated FY2024		Estimated FY2025			Estimated FY2026
REVENUES AlexRenew Wastewater Treatment Charges	\$	39,492,000	\$	47,814,540		21%		50,889,015	\$	54,013,600	\$	57,059,968	\$	60,186,854
Fairfax County Operating Expense Charge Total Revenues	\$	11,272,272 <b>50,764,272</b>	\$	10,785,305 <b>58,599,845</b>	\$	-4% 0	\$	11,221,032 <b>62,110,047</b>	\$	11,445,452 <b>65,459,053</b>	\$	11,674,361 <b>68,734,329</b>	\$	12,705,232 <b>72,892,086</b>
TRANSFERS  Transfer to Operating Fund <sup>1</sup> Transfer to Parity Debt Service Fund	\$	28,301,116 6,401,276	\$	28,376,991 13,817,255	1	0% L16%		29,173,484 14,637,125	\$	29,976,030 16,346,103	\$	30,931,994 18,954,217	\$	31,782,899 21,272,820
Transfer to IRR Fund - Joint Use Facilities Account Transfer to IRR Fund - General Account Transfer to General Fund Total Uses	\$	2,230,239 250,400 13,581,241 <b>50,764,272</b>	•	2,319,561 124,400 13,961,638 <b>58,599,845</b>	\$	4% -50% 3%		2,262,222 124,400 15,912,815 <b>62,110,047</b>	•	2,301,183 103,400 16,732,337		2,335,770 327,400 16,184,948		2,370,356 167,400 17,298,610 <b>72,892,086</b>
IOURI USES	4	50,764,272	*	56,539,545	₽	1	*	02,110,047	*	65,459,053	\$	68,734,329	•	12,092,086

<sup>&</sup>lt;sup>1</sup>Includes entire Fairfax County Operating Expense Charge

### **Fairfax County Contributions**



The following schedule demonstrates the method by which Fairfax County annual payments and contributions are determined based on the capacity rights Fairfax County currently receives under the Agreement. The County currently makes equal monthly Operating Expense Charge installments into the Revenue Fund, equal monthly contributions into the Joint Use Facilities Account of the IRR Fund, and variable monthly capital contributions (formulaic reimbursements based actual capital expenditures) into the General Fund.

	Adopted			Proposed			Estimated		Estimated	Estimated			Estimated
Fairfax County Contributions		FY2021		FY2022	VAR %	FY2023		FY2024		FY2025			FY2026
Fairlax County Contributions		112021		112022	VAIL 70	H	112025		112024		112020		112020
Operating Expense Charge:													
Total Estimated Operating Expenses	\$	28.386.991	\$	28.386.991	0%	\$	28.954.731	\$	29.533.825	\$	30,124,502	\$	30.726.992
Less Estimated "Alexandria Only" Expenses	*	(4,866,578)	*	(4,379,920)	-10%	ľ	(4,467,519)	Ť	(4,556,869)		(4,648,006)	*	(4,740,966)
Net Estimated Joint Operating Expenses	\$	23,520,413	\$	24,007,071	2%	\$	24,487,212	\$	24,976,956	\$	25,476,496	\$	25,986,026
, , , , , , , , , , , , , , , , , , ,	Ė	-, -,	Ė	, , .		Ť	, , ,	Ė	,,-	Ė	, , , , , ,	Ė	, , .
Estimated Fairfax County Net Flow		48.0%		45.0%			45.0%		45.0%		45.0%		45.0%
, , , , , , , , , , , , , , , , , , , ,													
Estimated Fairfaix County Operating Expense Charge		11,289,798		10,803,182	-4%		11,019,245		11,239,630		11,464,423		11,693,711
Less Alexandria Only Flow Charge		(17,526)		(17,877)	2%		(18,234)		(18,599)		(18,971)		(19,350)
Fairfax County Operating Expense Charge	\$	11,272,272	\$	10,785,305	-4%	\$	11,001,011	\$	11,221,032	\$	11,445,452	\$	11,674,361
						T							
IRR Fund - Joint Account Contribution:													
Estimated Joint Use Plant Investment	\$	778,225,549	\$	809,394,053	4%	\$	793,106,223	\$	813,222,465	\$	827,228,123	\$	839,661,300
Estimated Joint Use IRR Funding Percentage		0.7%		0.7%	0%		0.7%		0.7%		0.7%		0.7%
Estimated Joint Use IRR Investment	\$	5,447,579	\$	5,665,758	4%	\$	5,551,744	\$	5,692,557	\$	5,790,597	\$	5,877,629
Investment Allocation at 60%	\$	5,066,248	\$	5,269,155	4%	\$	4,996,569	\$	5,123,302	\$	5,211,537	\$	5,289,866
Investment Allocation at 49%		326,855		339,946	4%		333,105		341,553		347,436		352,658
Investment Allocation at 32%		54,476		56,658	4%		55,517		56,926		57,906		58,776
Total IRR - Joint Account Investment	\$	5,447,579	\$	5,665,758	4%	\$	5,385,191	\$	5,521,781	\$	5,616,879	\$	5,701,300
Fairfax County Allocation at 60%	\$	3,039,749	\$	3,161,493	4%	\$	2,997,942	\$	3,073,981	\$	3,126,922	\$	3,173,920
Fairfax County Allocation at 49%		160,159		166,573	4%		163,221		167,361		170,244		172,802
Fairfax County Allocation at 32%		17,432		18,130	4%		17,766		18,216		18,530		18,808
Total Fairfax County IRR - Joint Account Contribution		3,217,340		3,346,197	4%		3,178,928		3,259,558		3,315,696		3,365,530
Alex Renew Joint IRR Contribution		2,230,239		2,319,561	4%		2,206,263		2,262,222		2,301,183		2,335,770
Capital Project Contribution - Joint Use Facilities:													
Estimated Joint Capital Improvements at 60%/40%	\$	14,201,410	\$	13,059,213	-8%	\$	13,239,871	\$	6,521,910	\$	16,359,810	\$	21,229,110
Fairfax County Allocation at 60%		8,520,846		7,835,528	-8%		7,943,923		3,913,146		9,815,886		12,737,466
Estimated Joint Capital Improvements at 49%/51%		-		1,110,000	100%		-		-		-		1,200,000
Fairfax County Allocation at 49%		-		543,900	100%		-		-		-		588,000
5.5													
Estimated Joint Capital Improvements RiverRenew		46,656,400		93,320,649	100%		83,286,121		43,721,184		61,784,180		5,854,176
Fairfax County Allocation <sup>1</sup>		5,665,978		11,471,731	102%		10,473,387		7,244,874		7,975,960		2,913,373
Estimated Joint Capital Improvements at 32%/68%		_		_	0%		_		_				300.000
Fairfax County Allocation at 32%					0%								96,000
Turiux oounty Anosation at 5276					0,0								30,000
Total Fairfax County Capital Contribution		14,186,824		19,851,158	40%	H	18,417,310		11,158,020		17,791,846		16,334,839
		*		*					*				
Total Fairfax County Contributions	\$	28,676,436	\$	33,982,661	19%	\$	32,597,250	\$	25,638,610	\$	32,552,994	\$	31,374,731

### Operating Fund Statement



AlexRenew manages its Operating Fund by department and strategic outcome. This allows the enterprise to understand the impact of each department on the overall budget and how monies are being spent to achieve key business objectives.

**Operational Excellence.** This element of the operating budget primarily includes utilities and chemicals required to meet all regulatory compliance obligations for AlexRenew's cleaned water product as well as ongoing operating needs such as bio-solids reuse and solids disposal.

**Public Engagement and Trust.** This operating budget category includes community education and outreach, and customer collection and billing services.

**Watershed Stewardship.** This operating budget item encompasses the costs for legal, financial, and engineering partners. It also includes the cost of supporting the operations and maintenance associated with the City's capacity rights at the Arlington County Water Pollution Control Plant.

Adaptive Culture. This operating budget category covers personnel services including all compensation related costs, required safety materials, training and professional development, and licensing and dues. This operating budget item also contains the ancillary services required to ensure clean, safe water for the community and environment, including laboratory testing and research support.

**Effective Financial Stewardship.** This component of the operating budget covers all preventative and corrective maintenance for infrastructure assets, technology investments, general back office support, and annual asset renewal and insurance needs.

Operating Fund		Adopted FY2021		Proposed FY2022	VAR %	Estimated FY2023	Estimated FY2024		Estimated FY2025		Estimated FY2026
REVENUES											
Transfer from Revenue Fund	\$	28,301,116	\$	28,376,991		\$ 29,173,484	\$ 29,976,030	\$	30,931,994	\$	31,782,899
Interest Income	Ι΄.	10,000	ľ	10,000		10,000	10,000	·	10,000	Ι΄	10,000
Total	\$	28,311,116	\$	28,386,991	0.27%	\$ 29,183,484	\$ 29,986,030	\$	30,941,994	\$	31,792,899
EXPENSES											
Operational Excellence	\$	7,005,864	\$	7,168,460	2.32%	\$ 7,365,593	\$ 7,568,147	\$	7,776,271	\$	7,990,118
Public Engagement and Trust		2,404,946		2,385,686	-0.80%	2,451,292	2,518,703		2,587,967		2,659,136
Watershed Stewardship		2,950,459		2,758,250	-6.51%	2,834,101	2,912,039		2,992,120		3,074,404
Adaptive Culture		13,842,707		14,073,082	1.66%	14,460,092	14,857,744		15,266,332		15,686,156
Effective Financial Stewardship		2,183,015		2,001,514	-8.31%	2,056,555	2,113,111		2,171,221		2,230,930
Total	\$	28,386,991	\$	28,386,991	0.00%	\$ 29,167,633	\$ 29,969,743	\$	30,793,911	\$	31,640,744
Excess (Deficiency) <sup>1</sup>	\$	(75,875)	\$	(0)		\$ 15,851	\$ 16,287	\$	148,083	\$	152,155
FUND BALANCE - Beginning	\$	4,742,230	\$	4,666,355		\$ 4,666,355	\$ 4,682,206	\$	4,682,206	\$	4,698,492
FUND BALANCE - Ending <sup>1</sup>	\$	4,666,355	\$	4,666,355		\$ 4,682,206	\$ 4,698,492	\$	4,830,289	\$	4,850,648

<sup>1</sup> Operating Reserve Requirement of 60 days cash



AlexRenew continues to invest in its workforce in order to recruit and retain the best talent. Over \$13 million (46%) of AlexRenew's budgeted operating expenditures are utilized for personnel expenses, consisting of salaries and benefits. Salaries are provided for full and part time employees, while fringe benefits for qualifying employees include healthcare, retirement, social security, short and long-term disability, personal protective gear and other competitive benefits. Paid time off is provided at a rate based on years of service.

Personnel B	ud	lget
Salaries	\$	9,381,682
Benefits		3,623,815
Total Personnel Budget	\$	13,005,497

Operating B	ud	get
Personnel	\$	13,005,497
Non-Personnel		15,381,493
<b>Total Operating Budget</b>	\$	28,386,991

Other personnel and compensation highlights from the FY 2022 Budget include:

- Employees are eligible for performance-based pay increases ranging from 2.0 to 4.5% of salary. Currently, AlexRenew has 14 general salary grades. The Proposed FY 2022 Budget includes performance-based pay increases, which may be further evaluated depending on COVID-19 impacts.
- In December 2020, AlexRenew received the employee health insurance renewal rates from United Healthcare. The renewal rate was zero percent. AlexRenew will continue to offer only one medical plan option, High Deductible with Health Savings Account. AlexRenew pays 85% for employee-only premiums and continues to pay 83% of dependent coverage.
- Ninety-five percent (95%) of the employees took part in the Employee Wellness Incentive Program that ran
  from March 2020 through January 2021. The program encourages employees to participate in wellness
  program activities, events, or challenges. The Employee Assistance Program was expanded to allow for 7
  free counseling visits (from 3) to enhance availability of mental health resources to AlexRenew's staff.
- A total of 1,205 hours of safety training are planned for AlexRenew employees during FY 2022, reflecting
  investing in the safety, wellness, and health of AlexRenew team members

#### **Retirement Benefit**

Budgeted funds for staff retirement are the contributions AlexRenew pays into the Virginia Retirement System (VRS). VRS administers pension plans and other benefits for Virginia's covered public sector employees and updates the employer contribution every other even calendar year. AlexRenew's contribution to VRS will decrease from 7.27% from FY 2019 to FY 2020 to 6.44% from FY 2021 to FY 2022. This reduction will result in cost savings of approximately \$85,000 in FY 2021 and FY 2022 for AlexRenew.

Full-time, regular employees hired since January 1, 2014 have been placed into the VRS Hybrid plan unless they are already participating in VRS from previous employment. The VRS Hybrid plan does not offer disability benefits as part of its core provisions. VRS has offered the VLDP (Virginia Local Disability Plan) for jurisdictions who do not elect to opt out. AlexRenew has opted out of the VLDP Plan and provides a comparable disability plan.

AlexRenew currently has 23 employees in the VRS Plan 1 retirement plan, which allowed enrollment before July 1, 2010. AlexRenew has 9 employees in the VRS 2 retirement plan, which was available between July 1, 2010 and December 31, 2013. Sixty-three (63) employees are enrolled in the VRS Hybrid plan, which started on January 1, 2014 and is still in effect.

#### Other Post-Employment Benefits (OPEB)

OPEB funding supports retiree healthcare benefits. The FY 2022 budget provides for approximately \$173,583 in OPEB funding. AlexRenew currently has 7 retirees receiving this benefit.



### Workforce by Full Time Equivalent (FTE)

As shown below by Focus Area, the FY 2022 budget has no increase in head count compared to the FY 2021 Approved Budget.

Board of Directors   5	Focus Area	FY 2021	FY 2022	FTE Impact
Stewardship   Board of Directors   5   5   0     Executive   3   5   +2     Finance   12   11   -1     -1	Effective Electrical	Approved	Proposed	
Board of Directors   5   5   0     Executive   3   5   +2     Finance   12   11   -1     Subtotal   20   21   +1     Watershed Stewardship     Environmental Performance   11   11   0     Subtotal   11   11   0     Public Engagement and Trust     Communications   5.5   2.5   -3     Subtotal   5.5   2.5   -3     Operational Excellence     Operations & Maintenance   69.5   69   -0.5     Engineering & Planning   11.5   12   +0.5     Information Systems   6   7   +1     Subtotal   87   88   +1     Adaptive Culture				
Executive Finance	Stewardship			
Executive Finance	Poord of Directors	<b>E</b>	_	0
Finance   12				_
Subtotal   20   21   +1			_	
Watershed Stewardship         11         11         0           Subtotal         11         11         0           Public Engagement and Trust         5.5         2.5         -3           Communications         5.5         2.5         -3           Subtotal         5.5         2.5         -3           Operational Excellence         -0.5         69         -0.5           Engineering & Planning Information Systems         11.5         12         +0.5           Information Systems         6         7         +1           Subtotal         87         88         +1           Adaptive Culture	Finance	12	11	-1
Environmental Performance	Subtotal	20	21	+1
Subtotal   11   11   0	Watershed Stewardship			
Subtotal   11   11   0		4.4		
Public Engagement and Trust         5.5         2.5         -3           Subtotal         5.5         2.5         -3           Operational Excellence         69.5         69         -0.5           Engineering & Planning Information Systems         11.5         12         +0.5           Information Systems         6         7         +1           Subtotal         87         88         +1           Adaptive Culture         88         +1	Environmental Performance	11	11	0
Public Engagement and Trust         5.5         2.5         -3           Subtotal         5.5         2.5         -3           Operational Excellence         69.5         69         -0.5           Engineering & Planning Information Systems         11.5         12         +0.5           Information Systems         6         7         +1           Subtotal         87         88         +1           Adaptive Culture         88         +1	Subtotal	11	11	0
Trust         5.5         2.5         -3           Subtotal         5.5         2.5         -3           Operational Excellence         -0.5         -0.5         -0.5           Engineering & Planning Information Systems         11.5         12         +0.5           Information Systems         6         7         +1           Subtotal         87         88         +1           Adaptive Culture         -0.5				
Communications         5.5         2.5         -3           Subtotal         5.5         2.5         -3           Operational Excellence         -0.5         -0.5         -0.5           Engineering & Planning Information Systems         11.5         12         +0.5           Information Systems         6         7         +1           Subtotal         87         88         +1           Adaptive Culture         -3         -3         -3				
Subtotal   5.5   2.5   -3	Truot			
Subtotal   5.5   2.5   -3	Communications	5.5	2.5	-3
Operational Excellence         69.5         69         -0.5           Engineering & Planning Information Systems         11.5         12         +0.5           Information Systems         6         7         +1           Subtotal         87         88         +1           Adaptive Culture         87         88         +1		3.5		
Operations & Maintenance         69.5         69         -0.5           Engineering & Planning         11.5         12         +0.5           Information Systems         6         7         +1           Subtotal         87         88         +1           Adaptive Culture		5.5	2.5	-3
Engineering & Planning	Operational Excellence			
Engineering & Planning				
Information Systems 6 7 +1  Subtotal 87 88 +1  Adaptive Culture		69.5	69	-0.5
Subtotal 87 88 +1 Adaptive Culture		11.5	12	+0.5
Adaptive Culture	Information Systems	6	7	+1
Adaptive Culture				
		87	88	+1
	Adaptive Culture			
Human Resources 2 3 +1	Human Resources	2	3	+1
Subtotal 2 3 +1	Subtotal	2	3	+1
Grand Total 125.5 125.5 +0			_	_

#### **Equity in the Workplace**

AlexRenew is committed to fostering, promoting, and preserving a culture of diversity and inclusion throughout the workplace. To support this commitment, our current diversity and inclusion initiatives extend to our practices and policies on recruitment and selection; compensation and benefits; professional development and training; and the ongoing development of a work environment built on the premise of gender and diversity equity. An example of one practice, all employees are also required to attend and complete biannual diversity awareness training. To continue to evolve and grow this culture, we are striving to evaluate and update these policies and practices frequently, including a recent update to our Equity in the Workplace policy in 2020. The racial makeup of AlexRenew's current workforce is 34% white, 42% Black, 5% Asian, 9% Hispanic, and 2% that identify in other categories.



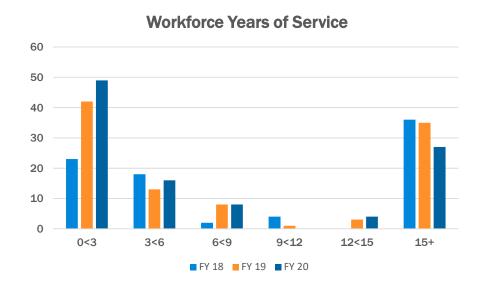
### **Voluntary Retirement Program**

As part of its COVID response and to enhance employee safety, AlexRenew offered a Voluntary Retirement Program to employees with over twenty (20) years VRS service, and nine (9) employees elected to retire under this program between October 2020 and January 2021. AlexRenew also saw COVID impact its workforce, as people relocated back to hometowns and families and made other life decisions impacting their tenure at AlexRenew. AlexRenew continues to utilize the apprentice program for succession development for the trades positions.

FY 2020 Turnover	Total Number of Staff
Voluntary Turnover	13
Involuntary Turnover	3
Retirement	9
Total Turnover FY 2020	20%
Total Turnover FY 2019	14%

#### **Years of Service**

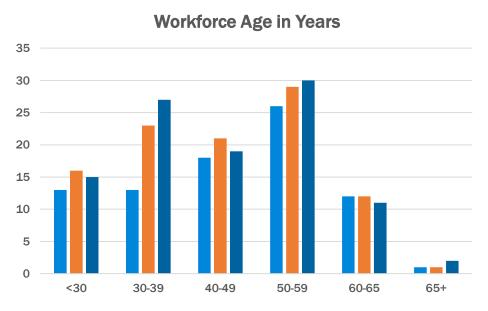
Almost three quarters of the current workforce (70%) has been employed with AlexRenew for ten years or less. Thirty one (30%) have worked for AlexRenew for more than 10 years or more. The average years of service is currently nine (9) years. Over the past three years, the number of AlexRenew employees with less than three years of service increased while those with fifteen years service or more decreased.





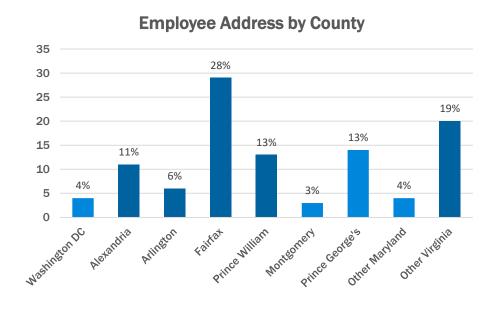
#### **Employee Demographics**

Over eighty percent (80%) of AlexRenew's workforce fall within the ages of 30 and 60 years old with and average age of 44 years old. The percentage of the AlexRenew workforce in the 30-39 and 50-59 age range have increased considerably over the past three years, while the 60-65 age range has declined.



### **Employee Home Address by County**

Just over three-quarters (76%) of AlexRenew's workforce live in Virginia (depicted in dark blue below) and eleven percent (11%) live in the City of Alexandria. The remainder live in Washington DC (4%) or in Maryland (20%).



### **Parity Debt Service Fund Statement**



The Parity Debt Service Fund includes the amounts due in FY 2022 to pay principal and interest on outstanding and projected AlexRenew debt. To date, AlexRenew has borrowed from the Virginia Clean Water Revolving Loan Fund (CWRLF) and Virginia Pooled Financing Program (VPFP) through the Virginia Resources Authority (VRA) as well as through the federal Water Infrastructure Financing and Innovation Act (WIFIA) loan program. Within the context of the Indenture, capital funding in this manner is deemed parity debt.

During FY 2021, AlexRenew issued two new sewer revenue bonds to fund construction associated with the RiverRenew capital program – a loan of up to \$185.6 million from the CWRLF and a loan of up to \$320.9 million from the WIFIA program. AlexRenew also has remaining proceeds from two prior bond issues – approximately \$3.5 million from the Series 2017A Bonds, which are invested in the Virginia SNAP fund and are expected to be spent in FY 2022, and the Series 2019 Bonds, which AlexRenew is currently utilizing to fund its PAC Blower Replacement project. A small amount of proceeds from the Series 2019 Bonds (approximately \$300,000) are projected to be remaining at the end of FY 2021 to be spent in FY 2022. In total, the FY 2022 budget assumes that AlexRenew funds \$137.9 million of its capital spending through debt or grants.

The debt service schedules below make certain assumptions about the pace of spending the debt proceeds and the repayment schedules shown may vary (but will not exceed) the levels shown below. All of AlexRenew's outstanding bonds bear interest at fixed interest rates; the Series 2021 CWRLF Bonds at 1.35%, the Series 2021 WIFIA Bonds at a 1.88% and the Series 2019 Bonds at a 1.10%. Repayment of the Series 2019 Bonds begins in the upcoming FY 2022; repayment of the Series 2021 CWRLF Bonds are deferred until FY 2023 and the Series 2021 WIFIA Bonds until FY 2025.

AlexRenew also currently maintains a \$30 million line of credit with a commercial bank to provide cash flow flexibility. AlexRenew fully drew on the facility in FY 2021 to fund construction and expects to repay the line with proceeds of a bond issue in the future. The line of credit is bears interest at a variable rate. The line of credit is considered subordinate debt under the Indenture and as such, projected interest and fees associated with it are budgeted as an operating expense rather than included in the Parity Debt Service fund.

		Adopted	Proposed		Estimated		Estimated		Estimated		Estimated
Parity Debt Service Fund		FY2021	FY2022		FY2023		FY2024		FY2025		FY2026
REVENUES											
Beginning Balance	\$	7,329,428	\$ 12,365	\$	0	\$	0	\$	(12,383)	\$	(12,391)
Transfer from Revenue Fund		6,401,276	13,817,255		14,637,125		16,346,103		18,954,217		21,272,820
Interest Income		90,000	90,000		90,000		90,000		90,000		90,000
Total Revenue		13,820,704	13,919,620		14,727,125		16,436,103		19,031,834		21,350,429
EXPENDITURES											
VRA BOND SERIES OOB INTEREST	\$	592,209	\$ 345,827	\$	77,464	\$	_	\$	_	\$	_
VRA BOND SERIES OOB PRINCIPAL	Ψ	6,336,945	6,589,727	۳	4,024,113	Ψ	_	*	_	Ψ	_
VRA BOND SERIES OF INTEREST		123,656	45,433		31,609		17,646		3,543		_
VRA BOND SERIES 04 PRINCIPAL		1,327,078	1,378,979		1,392,803		1,406,766		708,669		
VRA BOND SERIES 06 INTEREST		100,042	48,246		39.187		30,038		20.798		12,979
VRA BOND SERIES 06 PRINCIPAL		870,701	903,561		912,620		921,769		830,185		737,180
VRA BOND SERIES 09 INTEREST		218.987	197,438		175.299		152.554		129,186		105,178
VRA BOND SERIES 09 PRINCIPAL		786,890	808,439		830,578		853,324		876,692		900,700
VRA BOND SERIES 11 INTEREST		138,633	129,590		120,332		110,856		101,157		91,277
VRA BOND SERIES 11 PRINCIPAL		382,577	391,620		400,877		410,353		420,053		429,982
VRA BOND SERIES 14A INTEREST		171,313	120,112		112,361		104,513		96,566		88,520
VRA BOND SERIES 14A PRINCIPAL		589,369	618,159		625,910		633,758		641,705		649,751
VRA BOND SERIES 14B INTEREST		32,820	22,362		20,857		19,333		17,792		16,231
VRA BOND SERIES 14B PRINCIPAL		119,192	125,062		126,567		128,117		128,859		130,410
VRA BOND SERIES 14C INTEREST		867,784	855,463		841,625		827,019		811,772		795,756
VRA BOND SERIES 14C PRINCIPAL		255,000	260,000		280,000		290,000		305,000		320,000
VRA BOND SERIES 17A INTEREST		907,506	907,506		892,772		862,534		830,759		797,319
VRA BOND SERIES 17A PRINCIPAL		-	-		575,000		605,000		635,000		670,000
VRA BOND SERIES 19 INTEREST		-	167,096		114,070		112,970		111,870		110,220
VRA BOND SERIES 19 PRINCIPAL		-	5,000		100,000		100,000		100,000		300,000
VRA BOND SERIES 21 INTEREST		-	-		3,045,463		3,597,117		8,867,258		2,293,042
VRA BOND SERIES 21 PRINCIPAL		-	-		-		5,264,825	l	2,442,336		6,514,011
WIFIA BOND SERIES 21 INTEREST		-	-		-		-		1,047,488		6,284,926
WIFIA BOND SERIES 21 PRINCIPAL		-	-		-		-		-		100,291
TOTAL EXPENSES	\$	13,820,704	\$ 13,919,620	\$	14,739,509	\$	16,448,494	\$	19,126,687	\$	21,347,774
Total Interest		3,152,951	2,839,073		5,471,040		5,834,582		12.038,188		10,595,449
Total Principal		10,667,753	11,080,547		9,268,468		10,613,912	l	7,088,499		10,752,325
	\$	13,820,704	\$ 13,919,620	\$	14,739,509	\$	16,448,494	ŝ	19,126,687	\$	21,347,774
	Ť	,,	,,	_	_ 1,100,000		_5,,	Ť		Ť	,_,_,,,,



### **IRR Fund Statement - Joint Use Facilities Account**

The Improvement, Renewal & Replacement (IRR) Fund – Joint Use Facilities Account funds the project costs associated with the upgrade of infrastructure and equipment for the portions of the facility used jointly by the City and Fairfax County.

As noted in the accompanying schedule, contributions to the Joint Use Facilities Account are made annually by both AlexRenew and Fairfax County in a combined amount equal to 0.7% of AlexRenew's estimated capital asset value for FY 2022. Fairfax County's portion of the total contribution is also based on the allocation percentages detailed on page 16 and affirmed in the Agreement.

IRR Fund - Joint Use Facilities Account		Adopted FY2021		Proposed FY2022	VAR %		Estimated FY2023		Estimated FY2024	Estimated FY2025		Estimated FY2026
REVENUES												
Revenue Fund Transfer	\$	2,230,239	\$	2,319,561	4%	\$	2,262,222	\$	2,301,183	\$ 2,301,183	\$	2,335,770
Fairfax County Contribution		3,217,340		3,346,197	4%		3,178,928		3,259,558	3,315,696		3,365,530
Total Revenues	\$	5,447,579	\$	5,665,758	4%	\$	5,441,151	\$	5,560,741	\$ 5,616,879	\$	5,701,300
EXPENSES												
Preliminary / Primary Infrastructure	\$	343,333	\$	80,000	-77%	\$	80,800	\$	81,608	\$ 82,424	\$	83,248
Secondary Infrastructure	'	1,156,333		1,638,000	42%		1,654,380		1,670,924	1,687,633	ļ ·	1,704,509
Tertiary Infrastructure		890,333		358,000	-60%		361,580		365,196	368,848		372,536
Solids Infrastructure		1,740,500		1,635,500	-6%		1,651,855		1,668,374	1,685,057		1,701,908
Campus Wide Projects		500,600		315,600	-37%		318,756		321,944	325,163		328,415
Information Technology Projects		600,000		1,350,000	125%		1,363,500		1,377,135	1,390,906		1,404,815
Campus Digital Signage		140,000		-	-100%		-		-	-		140,000
Collection System Projects		-		15,000	100%		15,150		-	-		15,302
Centrate Pretreatment Facility Improvement	4	185,000		258,000	39%		-		-	-		-
Tertiary Treatment Improvements		72,000		17,000	-76%		-		-	-		-
WRRF Fire Alarm Upgrade		-		-	-		-		-	-		300,000
Joint IRR Expenses	\$	5,628,101	\$	5,667,101	0.69%	\$	5,446,022	\$	5,485,181	\$ 5,540,033	\$	6,050,734
FUND BALANCE - Beginning	\$	8,500,404	\$	8,319,882		\$	8,318,540	\$	8,313,668	\$ 8,313,668	\$	8,389,229
FUND BALANCE - Ending	\$	8,319,882	\$	8,318,540		\$	8,313,668	\$	8,389,229	\$ 8,390,515	\$	8,039,795

### **IRR Fund Statement - General Account**



The Improvement, Renewal & Replacement (IRR) Fund – General Account funds the project costs associated with the upgrade of infrastructure and equipment for the portions of the facility used for the benefit of the City only.

Contributions to the General Account are made annually for projects AlexRenew determines are necessary to maintain the safe and effective operation of the facility.

IRR Fund - General Account	Adopted FY2021	Proposed FY2022	VAR %	Estimated FY2023		Estimated FY2024	Estimated FY2025	Estimated FY2026
Revenues								
Revenue Fund Transfer	\$ 250,400	\$ 124,400	-50%	\$ 103,400	\$	327,400	\$ 167,400	\$ 87,400
Total Revenue	\$ 250,400	\$ 124,400	-50%	\$ 103,400	\$	327,400	\$ 167,400	\$ 87,400
Expenses								
Campus Wide Projects	\$ 21,000	\$ 21,000	0%	\$ 21,000	\$	195,000	\$ 21,000	\$ 21,000
Collection System Projects	229,400	103,400	-55%	82,400		132,400	146,400	66,400
Total Expenses	\$ 250,400	\$ 124,400	-50%	\$ 103,400	₩	327,400	\$ 167,400	\$ 87,400

### **General Fund Statement**



The General Fund is the repository of funds remaining after deposits to all other Funds are made and may be used for any lawful purpose of AlexRenew. AlexRenew uses the General Fund to finance City-only capital improvements, contribute PAYGO (cash) funding to the Joint capital program, manage unanticipated expenditures, and maintain sufficient reserves to promote ongoing financial strength.

The General Fund balance for FY 2022 is projected to decline by approximately \$8 million as AlexRenew spends down fund balance to contribute higher levels of PAYGO to the CIP throughout the year, but it is still projected to remain strong at fiscal year-end, with a projected available balance of \$36.9 million, equivalent to over 475 days of operating expenses.

General Fund		Adopted FY2021		Proposed FY2022	VAR %		Estimated FY2023		Estimated FY2024		Estimated FY2025		Estimated FY2026
REVENUES													
Revenue Fund Transfer	\$	13,581,241	\$	13,961,638	3%	\$	15,912,815	\$	16,732,337	\$	16,184,948	\$	17,298,610
Interest Income		15,000		15,000	0%		15,000		15,000		15,000		15,000
Total Revenues	\$	13,596,241	\$	13,976,638	3%	\$	15,927,815	\$	16,747,337	\$	16,199,948	\$	17,313,610
EXPENSES  Alex-only Capital Exenses  Transfer to Joint CIP Project Fund	\$	2,278,540 6,900,213	\$	4,532,005 17,527,058	99% 154%		3,496,245 21,071,078	\$	3,969,040 6,017,043	₩	5,678,440 6,017,043	₩	5,270,240 2,687,119
Total Expenses	49	9,178,753	₩	22,059,063	140%	₩	24,567,323	₩	9,986,083	49	11,695,483	49	7,957,359
Fund Balance Increase (Decrease)	\$	4,417,489	\$	(8,082,424)	-283%	\$	(8,639,508)	\$	6,761,254	\$	4,504,465	\$	9,356,251
Fund Balance - Beginning	\$	40,629,271	\$	45,046,760		\$	36,964,336	\$	28,324,827	\$	28,324,827	\$	35,086,081
Fund Balance - Ending	\$	45,046,760	\$	36,964,336	-18%	\$	28,324,827	\$	35,086,081	\$	32,829,292	\$	44,442,332
General Reserve sub-Fund <sup>1</sup>	\$	(4,666,355)	\$	(4,666,355)		\$	(4,794,679)	\$	(4,926,533)	\$	(4,926,533)	\$	(5,062,013)
Available Balance	\$	40,380,405	\$	32,297,981	-20%	\$	23,530,148	\$	30,159,548	\$	27,902,759	\$	39,380,320

<sup>&</sup>lt;sup>1</sup> Additional Operating Reserve Requirement of 60 days cash per Board-approved Financial Policies

### **Capital Improvement Program**



#### **Capital Improvement Program**

AlexRenew manages its capital outlay for both Joint Use and City only infrastructure and equipment through its Capital Improvement Program (CIP). The CIP is summarized in the 10-year plan and is a key element in planning for and managing to future regulatory compliance through large-scale capital investments.

The 10-year plan is an important tool used to formulate future project financing plans, maximize federal and state grant opportunities, proactively plan for the replacement or reconstruction of essential assets nearing the end of their service life, and schedule and coordinate the execution of multiple projects to minimize operational impact. The FY 2022 – FY 2031 CIP includes project cost assumptions for all capital projects, including the RiverRenew program, as well as the Improvement, Renewal and Replacement program.

While the CIP provides a long-term roadmap for planned capital expenditures, AlexRenew retains the ability to defer projects if needed, and may elect to defer certain new capital projects, depending on revenue performance throughout the fiscal year.

### **Definition of Capital Projects**

A capital project involves expenditures to construct or acquire assets of a relatively permanent nature such as property, plant, and equipment with a useful life that exceeds approximately two years.

### **CIP Funding**

Potential funding sources for CIP projects include loans from the Virginia Department of Environmental Quality (VA DEQ), Clean Water Revolving Loan Fund (CWRLF), Virginia Pooled Financing Program (VPFP), Commonwealth of Virginia Grant programs, Water Infrastructure Finance and Innovation Act (WIFIA) loans, revenue bond issues, bank loans and lines of credit, and AlexRenew pay-as-you-go (cash) funds. To comply with its Board-adopted Financial Policies, AlexRenew funds at least 15% of the annual CIP with pay-as-you-go funds.

### **Alex-Only CIP**

Capital projects that are the responsibility of AlexRenew only are funded pay-as-you-go from General Fund resources and/or through the use of various financing instruments. Costs associated with the Alex-only CIP are detailed on page 33 and specific project information is provided on pages 34-47.

Capital projects for which AlexRenew and Fairfax County share joint responsibility are funded pay-as-you-go from General Fund resources and/or through the use of various financing instruments. Costs associated with the Joint Use Facilities CIP are detailed on pages 48-49 and specific project information is provided on pages 50-103.

### **Proposed CIP Overview**

AlexRenew is proposing a FY 2022 capital budget of \$185.6 million and a total 10-year capital budget of \$721 million. Based on current project spending projections, the capital spend in FY 2022 is expected to increase by \$116 million (169%) compared to the year prior, with FY 2022 and FY 2023 representing the peak spending period for the largest of the RiverRenew projects, the Tunnel System project. The total 10-year budgeted CIP expenditures increased year-over-year by approximately 20% to reflect the updated cost estimate and contract award on the Tunnel System project and changes in other capital projects.

In addition to RiverRenew, highlights of the FY 2022 CIP include:

- Funding for City-only projects such as improvements to the Potomac Yard Pump Station, design and construction of the Innovation District Pump Station, and improvements to AlexRenew's Environmental Center
- Continued funding for Joint projects such as the Process Air Compressor (PAC) System Upgrade

### **Capital Improvement Program**

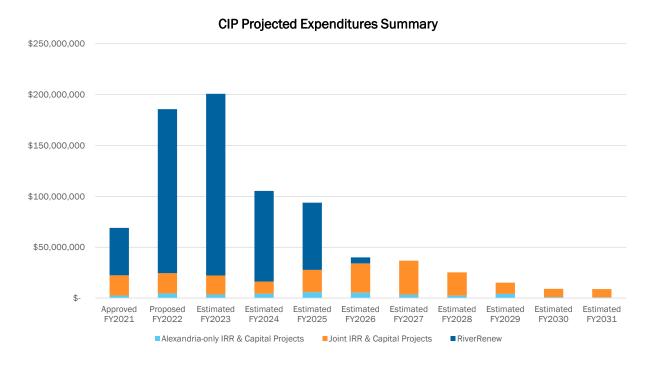


- New funding for Upper Holmes Run Trunk Sewer Rehabilitation allocated \$40k in FY 2022
- Investment in IT systems and infrastructure including upgrades to Campus Wide Fiber Optic Backbone, and HMI and SCADA Systems
- Funding for Biosolids Management master planning initiative
- Funding for upgrades to Preliminary/Primary Systems
- Appropriate investment in existing assets through IRR program

### Highlights of the 10-year plan include:

- Annual increase to account for award of Tunnel System contract
- Continued funding for Preliminary Primary System upgrades through 2026
- Continued funding for IT systems and infrastructure and care of existing assets
- Funding for future Biosolids Management projects to come from master planning initiative
- Continued capital contributions to Arlington County
- Periodic odor control system upgrades
- Contingency based on overall capital spend

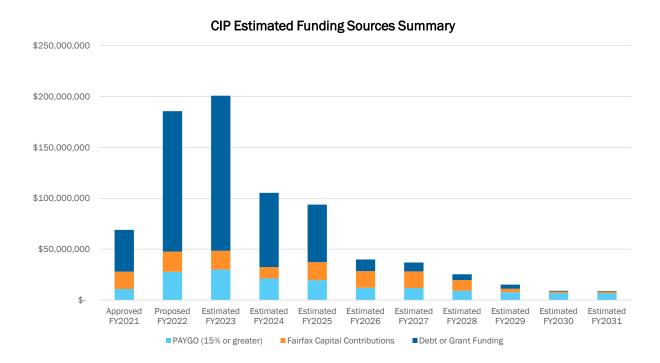
The graph below illustrates the planned capital spending over the 10-year period including the significant increase in capital spend for RiverRenew through 2025.



### **Capital Improvement Program**



The specific funding sources for the proposed CIP include PAYGO (cash contributions from AlexRenew's operations and reserves), capital contributions from Fairfax County (which are determined according to negotiated percentages for the relevant project), and debt or grant funding. Per AlexRenew's Financial Policies, at least 15% of the CIP is funded from PAYGO in each fiscal year. Expected debt and grant funding sources include proceeds from four existing AlexRenew loans – its Series 2017, Series 2019 and Series 2021 Bonds issued through the Virginia Clean Water Revolving Loan Fund (CWRLF) and the Series 2021 WIFIA loan. Additional details on the loans can be found on pages 23-24 under the detailed Parity Debt Service Fund statement. Although funding from the debt facilities is projected to be sufficient to fund the capital plan, AlexRenew has also pursued state grant funding to support the RiverRenew program; to the extent additional grant proceeds are available in the coming fiscal years, a like amount less debt would be utilized to fund capital work that year. The graph below illustrates the planned capital funding sources over the 10-year period including the significant debt financing to be utilized in the next several fiscal years to fund the high level of ongoing capital work.



The proposed CIP complies with all relevant AlexRenew financial policies including the required 15% PAYGO funding requirement and sufficient projected net revenues to produce coverage of debt service requirements in excess of the 1.5x policy minimum.

The pages to follow provide additional detail on the specific funding levels for each project over each of the next ten fiscal years, as well as a project sheet for each major project detailing the project's description, justification, benefits, milestones, useful life, and impact to the community.

## **10-year Capital Improvement Program Summary**



#### SUMMARY OF ESTIMATED EXPENDITURES

	Approved FY2021	Proposed FY2022	Estimated FY2023		Estimated FY2024	Estimated FY2025	Estimated FY2026	Estimated FY2027	Estimated FY2028	Estimated FY2029	Estimated FY2030	Estimated FY2031	P	roject Totals FY22-31
		112022			112024	112020		112021	112020	112020	112000	112002		
IRR Program														
Alex-only IRR	\$ 250,400	\$ 124,400	\$ 103,400	\$	327,400	\$ 167,400	\$ 87,400	\$ 153,400	\$ 314,400	\$ 130,400	\$ 137,400	\$ 137,400	\$	1,683,00
Joint IRR	\$ 5,628,100	\$ 5,667,100	\$ 5,446,021	\$	5,485,180	\$ 5,540,032	\$ 6,050,733	\$ 6,366,386	\$ 5,404,900	\$ 5,458,949	\$ 5,528,688	\$ 5,583,975	\$	56,531,96
IRR Program Subtotal	\$ 5,878,500	\$ 5,791,500	\$ 5,549,421	\$	5,812,580	\$ 5,707,432	\$ 6,138,133	\$ 6,519,786	\$ 5,719,300	\$ 5,589,349	\$ 5,666,088	\$ 5,721,375	\$	58,214,96
General CIP														
Alex-only Capital Improvement Projects	\$ 2,274,540	\$ 4,532,005	\$ 3,496,245	\$	3,969,040	\$ 5,678,440	\$ 5,270,240	\$ 3,280,740	\$ 2,147,040	\$ 4,006,040	\$ 889,740	\$ 639,740	\$	33,909,27
Joint Capital Improvement Projects	\$ 14,201,410	\$ 14,169,213	\$ 13,239,871	\$	6,521,910	\$ 16,359,810	\$ 22,729,110	\$ 27,076,610	\$ 17,476,410	\$ 5,638,910	\$ 2,545,910	\$ 2,545,910	\$	128,303,664
General CIP Subtotal	\$ 16,475,950	\$ 18,701,218	\$ 16,736,116	\$	10,490,950	\$ 22,038,250	\$ 27,999,350	\$ 30,357,350	\$ 19,623,450	\$ 9,644,950	\$ 3,435,650	\$ 3,185,650	\$	162,212,93
RiverRenew Program														
RiverRenew 108 to 116 mgd Expansion	\$ 740,000	\$ _	\$ -	\$	-	\$ _	\$ -	\$ _	\$ _	\$ _	\$ -	\$ -	\$	_
RiverRenew Bdg J Fac. Reloc. & Decom.	\$ 4,422,000	\$ 100,000	\$ -	\$	-	\$ -	\$	100,00						
RiverRenew Site Security and Access	\$ 258,000	\$ -	\$ -	\$	-	\$ -	\$	-						
RiverRenew Tunnel System	\$ 41,236,400	\$ 161,077,699	\$ 178,492,758	\$	89,020,889	\$ 66,074,254	\$ 5,854,175	\$ -	\$ -	\$ -	\$ -	\$ -	\$	500,519,775
RiverRenew Subtotal	\$ 46,656,400	\$ 161,177,699	\$ 178,492,758	\$	89,020,889	\$ 66,074,254	\$ 5,854,175	\$ -	\$ -	\$ -	\$ -	\$ -	\$	500,619,775
Total CIP Expenditures	\$ 69,010,850	\$ 185,670,417	\$ 200.778.295	\$1	.05.324.419	\$ 93,819,936	\$ 39,991,658	\$ 36.877.136	\$ 25.342.750	\$ 15.234.299	\$ 9,101,738	\$ 8,907,025	\$	721,047,674

#### SUMMARY OF ESTIMATED FUNDING SOURCES

		Approved FY2021	Proposed FY2022	Estimated FY2023		Estimated FY2024	Estimated FY2025	Estimated FY2026	Estimated FY2027	Estimated FY2028	Estimated FY2029	Estimated FY2030	Estimated FY2031		roject Totals FY22-31
		F12021	F12022	F12023		F12024	F12020	F12020	F12021	F12026	F12025	F12030	F12031		F122-51
Joint IRR Fund	\$	4,319,000	\$ 5,667,100	\$ 5,446,021	\$	5,485,180	\$ 5,540,032	\$ 6,050,733	\$ 6,366,386	\$ 5,404,900	\$ 5,458,949	\$ 5,528,688	\$ 5,583,975	\$	56,531,965
General Fund PAYGO	\$	6,631,050	\$ 22,183,463	\$ 24,670,723	\$	15,798,663	\$ 14,072,990	\$ 5,998,749	\$ 5,531,570	\$ 3,801,413	\$ 2,285,145	\$ 1,365,261	\$ 1,336,054	\$	97,044,030
Fairfax Capital Contributions	\$	17,058,400	\$ 19,851,158	\$ 18,417,310	\$	11,158,020	\$ 17,791,846	\$ 16,334,839	\$ 16,245,966	\$ 10,485,846	\$ 3,383,346	\$ 1,527,546	\$ 1,527,546	\$	116,723,423
Debt or Grant Funding	\$	41,002,399	\$ 137,968,696	\$ 152,244,241	\$	72,882,556	\$ 56,415,068	\$ 11,607,337	\$ 8,733,214	\$ 5,650,591	\$ 4,106,859	\$ 680,243	\$ 459,450	\$	450,748,256
Known Grant Funding	\$	25,000,000	\$ _	\$ _	\$	-	\$ -	\$ _	\$ -	\$ -	\$ _	\$ _	\$ -	\$	_
Series 2019 CWRLF (PAC)	\$	-	\$ 301,200	\$ -	\$	-	\$ -	\$	301,200						
Series 2021 CWRLF (Building J + Tunnel)	\$	-	\$ 137,667,496	\$ 47,982,504	\$	-	\$ -	\$	185,650,000						
Series 2021 WIFIA	\$	-	\$ -	\$ 104,261,737	\$	72,882,556	\$ 56,415,068	\$ 11,607,337	\$ -	\$ -	\$ -	\$ -	\$ -	\$	245,166,698
Future Debt	\$	-	\$ -	\$ -	\$	-	\$ -	\$ -	\$ 8,733,214	\$ 5,650,591	\$ 4,106,859	\$ 680,243	\$ 459,450	\$	19,630,357
Debt or Grant Funding Subtotal	\$	25,000,000	\$ 137,968,696	\$ 152,244,241	\$	72,882,556	\$ 56,415,068	\$ 11,607,337	\$ 8,733,214	\$ 5,650,591	\$ 4,106,859	\$ 680,243	\$ 459,450	\$	450,748,255
Total Estimated CIP Funding	\$ 6	9,010,850	\$ 185,670,417	\$ 200,778,295	\$1	105,324,419	\$ 93,819,936	\$ 39,991,658	\$ 36,877,136	\$ 25,342,750	\$ 15,234,299	\$ 9,101,738	\$ 8,907,025	\$7	21.047.674

## **10**-year Capital Improvement Program Detailed Expenditures



**FY22 10-YEAR CAPITAL IMPROVEMENT PROGRAM** 

		Adopted		Proposed		Estimated		Estimated		mated	Estima			stimated		mated		stimated		Estimated		stimated	P	Project Totals
		FY2021		FY2022		FY2023		FY2024	FY2	2025	FY202	6	F	FY2027	FY:	2028	F	Y2029		FY2030		FY2031		FY22-31
Non Only One last Bastones																								
Alex-Only Capital Projects																								
Interceptor/ Trunk Sewers Rehabilitation Program	1		1		_	40.500	,		\$		•		_		•				\$	050.000			_	268.50
Commonwealth Interceptor Rehabilitation	\$	- 1	1 3	-	\$	18,500	\$	-	\$	400.000	\$ 1.00		<b>3</b>	4 545 000	\$ 1	-	<b>3</b>		\$	250,000	\$	-	\$	
Potomac Interceptor Rehabilitation	\$	- 1	\$	-	) Þ	-	,	-	<b>3</b>	423,000	\$ 1,00	0,000	\$	1,545,000	\$ 1	,545,000	Þ	3,090,000	э	-	э	-	\$	7,603,00
Improvement, Rehabilitation, Replacement Program																								
IRR: Campus Wide Projects	\$	21,000	\$	21,000	\$	21,000	\$	195,000	\$	21,000	\$ 2	1,000	\$	21,000	\$	195,000	\$	21,000	\$	21,000	\$	21,000	\$	558,00
IRR: Collection System Projects	\$	229,400	\$	103,400	\$	82,400	\$	132,400	\$	146,400	\$ 6	6,400	\$	132,400	\$	119,400	\$	109,400	\$	116,400	\$	116,400	\$	1,125,00
RiverRenew Program																								
RiverRenew Tunnel System - Category 1, City-only Portion	\$	-	\$	67,857,050	\$	95,206,637	\$	45,299,705	\$ 4	1,290,074	\$	-	\$	-	\$	-	\$	-	\$	-			\$	212,653,46
Service Chambers and Pump Stations Upgrade Program	1												1											
Bush Hill Service Chamber	\$	. I	s	_	\$	150,000	\$	300,000	\$	750,000	\$	-	\$	_	\$	_	\$	_	\$	_	\$	_	\$	1,200,00
Mark Center Pump Station Study	s s		s	_	\$	250,000	\$	-	s s	-	\$	-	\$	-	\$		\$	_	\$	_	\$	_	\$	250,00
Potomac Yards PS: Odor Control System Upgrade	\$	19,000	\$	1,942,065	\$	647,355	\$	-	\$	_	\$	-	\$	-	\$	-	\$	_	\$	_	\$	_	\$	2,589,42
Potomac Yards PS: Ventilation Improvement Project	\$	32,000	\$	100,000	\$	115,000	\$	_	\$	-	\$	-	\$	-	\$	-	\$	_	\$	_	\$	_	\$	215,00
Potomac Yards PS: Wet Well Chimney Exhaust Stack Modifications	\$	31,000	s		\$	-	\$	_	\$	-	\$		s	- 1	\$	-	\$	- I	\$	_	\$		\$	-,
Innovation District PS	\$		s	125,000	\$	50,000	\$	_	\$	-	\$	-	\$	-	\$	-	\$	_	\$	_	\$	_	\$	175,00
	1		1		Ι΄.		ľ		l .				'				·						'	
WRRF Improvements Program	١.		١.		١.		١.														_		١.	
NMF Wet Well Elimination	\$	- 1	\$	-	\$	-	\$	-	\$	-	\$ 10	0,000	\$	200,000	\$	-	\$	-	\$	-	\$	-	\$	300,00
Other Capital																								
Arlington County Capital Contributions	\$	1,173,000	\$	1,817,000	\$	1,574,000	\$	2,947,000	\$ 3	3,747,000	\$ 3,46	6,000	\$	1,073,000	\$	205,000	\$	204,000	\$	211,000	\$	211,000	\$	15,455,00
Capital Financing Fees	\$	750,000	\$	250,000	\$	250,000	\$	250,000	\$	250,000	\$ 25	0,000	\$	150,000	\$	150,000	\$	150,000	\$	150,000	\$	150,000	\$	2,000,00
CONTINGENCY																								
Contingency on Alex-Only Funding Excluding RR	\$	273,540	\$	297,940	\$	441,390	\$	472,040	\$	508,440	\$ 45	4,240	\$	312,740	\$	247,040	\$	562,040	\$	278,740	\$	278,740	\$	3,853,35
Alex-Only Capital Project Subtotal	\$	2,528,940	\$	72,513,455	\$	98,806,282	\$	49,596,145	\$ 10,	135,914	\$ 5,35	7,640	\$	3,434,140	\$ 2,	461,440	\$ 4	4,136,440	\$	1,027,140	\$	777,140	\$	248,245,73
Joint-Use Capital Projects																								
Interceptor/ Trunk Sewers Rehabilitation Program																								
Commonwealth Interceptor Pile Intrusion	\$			_	\$		\$		\$		\$ 18	3,000		607,000	¢		\$		\$		¢		\$	790,00
Upper Holmes Run Trunk Sewer Rehabilitation	\$	1 1	l s	40,000	1 -		\$	837,000	\$	354,000				1,860,000			\$		\$	1,860,000	\$	1,860,000	s s	9,229,00
	Ψ		I۳	40,000	*	_	*	031,000	<b>"</b>	334,000	Ψ 1,00	0,000	Ι Ψ	1,000,000	•	213,000	Ψ	213,000	Ψ	1,000,000	Ψ	1,000,000	*	3,223,00
Improvement, Rehabilitation, Replacement Program			١.		١.		١.																١.	
IRR: Preliminary/Primary Infrastructure	\$	343,333	\$	80,000	5	80,800		81,608	\$	82,424		3,248	L.	34,081	\$	34,422	\$	,	\$	35,113	\$	35,465	\$	581,92
IRR: Secondary Infrastructure	\$	1,156,333	\$	1,638,000		1,654,380				L,687,633		,		_,		,688,270	\$		\$	1,722,204	\$	1,739,426	\$	16,882,05
IRR: Tertiary Infrastructure	\$	890,333	\$	358,000	\$	361,580	\$	365,196	\$	368,848		,	L .	, -	\$	329,524	\$	,	\$	,	\$	339,509	\$	3,490,42
IRR: Solids Infrastructure	\$	1,740,500	\$	1,635,500	🌣	1,651,855		, , .		-,,		,	L.	, , .		,685,616	\$		\$	, ., .	\$	1,736,692	\$	16,855,89
IRR: Campus Wide Projects	\$	500,600	\$  \$	315,600 1,350,000	\$	318,756 1,363,500	\$	321,944 1,377,135	\$ \$ 1	325,163 L,390,906		- /		,_,	\$	284,516 1,382,552	\$		\$	290,235 1,410,342	\$ \$	293,137 1,424,445	\$	3,046,82 13,868,93
IRR: Information Technology Projects	\$	600,000	1 7	1,350,000	3	1,303,500	Ι΄.	1,377,135	\$ 1 \$	1,390,906		0.000			\$ 1 \$	.,362,552	4		\$	1,410,342	<b>\$</b>	1,424,445	\$	
IRR: Campus Digital Signage	\$	140,000	\$	15,000	\$	15,150	\$	-	\$	-		5,302	1 '		\$	-		L	\$ *\$	- 15,150	\$	15,302	\$	140,00 90,90
IRR: Collection System Projects	\$	185,000	\$	258,000		15,150	۽ ا	-	\$	-	\$	.0,302	, a		\$		4	-	\$	15,150	ą.	15,502	\$	258,00
IRR: Centrate Pretreatment Facility Improvements IRR: Tertiary Treatment Improvements	\$	72,000	\$	17,000	<u>پ</u>	-	\$	-	\$		\$	-	\$		\$	-	4	-	\$	-	\$	-	\$	17,00
	\$	12,000	4	17,000	¢	-	\$	-	\$		-	0.000	T .		э \$	-	\$	-	э \$		э \$	-	\$	1,300,00
	Þ	- 1	1 3	-	🏺	-	🏺	-	۳	-	φ 30	0,000	J 3	1,000,000	Ψ	-	Ф	-	Ф	-	Ф	-	J	1,300,00
IRR: WRRF Fire Alarm Upgrade					1		l		1				1.					l						
Non-Process Facilities Program	١.								I .															
Non-Process Facilities Program  Environmental Center: 5th Floor Build Out / 6th Floor Modifications	\$	-	\$	1,000,000	\$	-	\$	-	\$	-		0,000			\$	-	\$	-	\$	-	\$	-	\$	
Non-Process Facilities Program  Environmental Center: 5th Floor Build Out / 6th Floor Modifications Environmental Center: Lobby Upgrade	\$	:	\$	1,000,000 110,000	\$	-	\$	-	\$	-	\$	-	\$	-	\$	-	\$	-	\$	-	\$	-	\$	110,00
Non-Process Facilities Program Environmental Center: 5th Floor Build Out / 6th Floor Modifications Environmental Center: Lobby Upgrade Holland Lane Re-Alignment	\$	:	\$		\$	-	\$	- - -	\$	-	\$ \$ 30	0,000	\$	-	\$	-	\$ \$	-	\$		\$	-	\$	110,00 300,00
Non-Process Facilities Program Environmental Center: 5th Floor Build Out / 6th Floor Modifications Environmental Center: Lobby Upgrade	\$	:	\$		\$ \$	- - -	Ψ	- - -	\$	-	\$ \$ 30	0,000	\$	- - -	\$		\$ \$ \$	- - -	\$		-	- - -	\$	2,200,00 110,00 300,00 300,00 1,000,00

Continued on following page

# **10**-year Capital Improvement Program Detailed Expenditures (continued)



### Continued from previous page

RiverRenew Program	Ī									Т										
RiverRenew 108 to 116 mgd Expansion	\$	740,000	\$	-	\$	-	\$	-	\$ -	\$	-	\$ -	\$	-	\$	-	\$	-	\$ -	\$ -
RiverRenew Bdg J Fac. Reloc. & Decom.	\$	4,422,000	\$	100,000	\$	-	\$	-	\$ -	\$	-	\$ -	\$	-	\$	-	\$	-	\$ -	\$ 100,000
RiverRenew Site Security and Access	\$	258,000	\$	-	\$	-	\$	-	\$ -	\$	-	\$ -	\$	-	\$	-	\$	-	\$ -	\$ · -
RiverRenew Tunnel System - Joint Use	\$	41,236,400	\$	93,220,649	\$	83,286,121	\$ 43,72	1,184	\$ 61,784,180	\$	5,854,175	\$ -	\$	-	\$	-	\$	-	\$ -	\$ 287,866,310
WRRF Improvements Program																				
Biosolids Management: Biosolids Master Plan	\$	- 1	\$	750,000	\$	250,000	\$	-	\$ -	\$	-	\$ -	\$	-	\$	-	\$	-	\$ -	\$ 1,000,000
Biosolids Management: Building 55: Additional Cooling for Digesters	\$		\$	-	\$	3,120,001	\$ 20	8,000	\$ -	\$	-	\$ -	\$	-	\$	-	\$	-	\$ _	\$ 3,328,001
Biosolids Management: Building 55: Replace Valves on W3 Cooling	\$	-	\$	-	\$	20,400	\$	-	\$ -	\$	-	\$ -	\$	-	\$	-	\$	-	\$ -	\$ 20,400
Biosolids Management: Building 55: Solids Screen Replacement	\$	-	\$	-	\$	507,960	\$ 33	2,000	\$ -	\$	-	\$ -	\$	-	\$	-	\$	-	\$ -	\$ 839,960
Biosolids Management: Solids/Resource Recovery Upgrades	\$	- 1	\$	-	\$	-	\$	-	\$ 3,039,000	) \$	5,628,000	\$ 5,628,000	\$ 5	,628,000	\$	901,000	\$	-	\$ -	\$ 20,824,000
Biosolids Management: Pre-Pasteurization System Improvements	\$	-	\$	-	\$	-	\$	-	\$ -	\$	-	\$ -	\$	-	\$	-	\$	-	\$ -	\$ -
Building 22: Primary Weir Observation House	\$	-	\$	-	\$	-	\$	-	\$ -	\$	2,094,000	\$ 3,101,000	\$	517,000	\$	-	\$	-	\$ -	\$ 5,712,000
Building 60: NMF SCADA Improvements	\$	150,000	\$	-	\$	-	\$	-	\$ -	\$	-	\$ -	\$	-	\$	-	\$	-	\$ -	\$ -
Building F: Effluent W3 System Improvements	\$	200,000	\$	-	\$	-	\$	-	\$ -	\$	-	\$ -	\$	-	\$	-	\$	-	\$ -	\$ -
Building G/3: Filter Underdrain Replacement	\$	-	\$	-	\$	-	\$	-	\$ 330,000	) \$	330,000	\$ 2,200,000	\$	-	\$	-	\$	-	\$ -	\$ 2,860,000
Building L: Centrifuge Replacement	\$	-	\$	-	\$	-	\$	-	\$ 1,461,000	\$	1,461,000	\$ 4,591,000	\$ 4	,591,000	\$	1,531,000	\$	-	\$ -	\$ 13,635,000
Campus Wide FOB Network Planning and Installation	\$	395,000	\$	-	\$	-	\$	-	\$ -	\$	-	\$ -	\$	-	\$	-	\$	-	\$ -	\$ -
Campus-wide Electrical Upgrade Sub-Program	\$		\$	-	\$	-	\$ 78	1,000	\$ 3,334,000	) \$	3,278,000	\$ 4,301,000	\$ 2	,652,000	\$	646,000	\$	-	\$ -	\$ 14,992,000
HMI Upgrade	\$	1,730,000	\$	1,336,425	\$	-	\$	-	\$ -	\$	-	\$ -	\$	-	\$	-	\$	-	\$ -	\$ 1,336,425
Intermediate Pump Station Pump Study	\$		\$	-	\$	-	\$	-	\$ -	\$	-	\$ -	\$	-	\$	-	\$	-	\$ -	\$ -
Main Campus Galleries Improvements	\$	-	\$	-	\$	-	\$	-	\$ 500,000	) \$	500,000	\$ 300,000	\$	-	\$	-	\$	-	\$ -	\$ 1,300,000
Odor Control System Upgrade	\$		\$	-	\$	-	\$	-	\$ 500,000	) \$	-	\$ -	\$ 1	,000,000	\$	1,000,000	\$	-	\$ -	\$ 2,500,000
PLC Equipment and Network Upgrade	\$	718,000	\$	235,308	\$	300,000	\$ 30	0,000	\$ 300,000	) \$	300,000	\$ 300,000	\$	300,000	\$	300,000	\$	300,000	\$ 300,000	\$ 2,935,308
Power Distribution Monitors	\$	-	\$	-	\$	-	\$	-	\$ 50,000	) \$	100,000	\$ 100,000	\$	-	\$	250,000	\$	-	\$ -	\$ 500,000
Preliminary / Primary System Upgrades	\$	1,000,000	\$	8,249,270	\$	7,415,000	\$ 3,03	0,000	\$ 4,434,000	) \$	1,802,000	\$ -	\$	-	\$	-	\$	-	\$ -	\$ 24,930,270
Process Air Compressor (PAC) System Upgrade	\$	7,758,000	\$	743,314	\$	-	\$	-	\$ -	\$	-	\$ -	\$	-	\$	-	\$	-	\$ -	\$ 743,314
Security Services During Construction	\$	400,000	\$	400,000	\$	400,000	\$ 40	0,000	\$ 400,000	\$	400,000	\$ -	\$	-	\$	-	\$	-	\$ -	\$ 2,000,000
Stormwater System - Struct./Nonstruct. BMPs	\$	-	\$	-	\$	-	\$	-	\$ -	\$	783,000	\$ 828,000	\$	227,000	\$	9,000	\$	9,000	\$ 9,000	\$ 1,865,000
Truck Scale Rehabilitation	\$	-	\$	-	\$	-	\$	-	\$ -	\$	86,000	\$ -	\$	-	\$	-	\$	-	\$ -	\$ 86,000
CONTINGENCY	I																			
Contingency on Joint Funding Excluding RR	\$	1,850,410	\$	1,304,896	\$	1,226,510	\$ 63	3,910	\$ 1,657,810	\$	2,124,110	\$ 2,760,610	\$ 1	,782,410	\$	722,910	\$	376,910	\$ 376,910	\$ 12,966,986
Joint Capital Project Subtotal	\$ (	66,485,910	\$1	.13,156,962	\$1	L01,972,013	\$ 55,728	,274	\$ 83,684,022	\$	34,634,018	\$ 33,442,996	\$ 22,8	881,310	\$ 1	11,097,859	\$ 8	8,074,598	\$ 8,129,885	\$ 472,801,938
ALEXRENEW 10-YEAR CIP TOTAL	\$ (	69,014,850	\$1	85,670,417	\$2	200,778,295	\$105,324	,419	\$ 93,819,936	\$	39,991,658	\$ 36,877,136	\$ 25,3	342,750	\$ 1	15,234,299	\$ 9	9,101,738	\$ 8,907,025	\$ 721,047,674





The table below details the FY 2022 – FY 2031 (10-year) Alexandria-only CIP Projects and the strategic outcome to which they are attached. Following this summary are detailed project sheets for each project that include the project description, benefits, community impacts, lifetime budget, and other relevant details.

10-year Capital Improvement Program – Alexandria Only							
Projects	Watershed Stewardship	Operational Excellence	Adaptive Culture	Public Engagement and Trust	Effective Financial Stewardship		
Arlington County Capital Contributions	•						
Bush Hill Service Chamber		•					
Capital Financing Fees					•		
Commonwealth Interceptor Rehabilitation							
Innovation District Pump Station Design & Construction	•						
IRR: Campus Wide Projects		•					
IRR: Collection System Projects		•					
Mark Center Pump Station Study		•					
NMF Wet Well Elimination		•					
Potomac Interceptor Rehabilitation							
Potomac Yards Pump Station - Odor Control System Upgrade Project				•			
Potomac Yards Pump Station - Ventilation Improvement Project		•					
RiverRenew Tunnel System – Category 1*	•						

<sup>\*</sup> RiverRenew Tunnel System project sheet in Joint CIP section to include Category 1 (Alex-only) expenses

### **Arlington County Capital Contributions**

Managing Department and Champion Project Location						Program	and Project (	Category	Estim	Lifetime Budget		
							al					
	Finance			Various			ia Only			Ongoing		
						☐ Joint Use	•					
Expenditure	Prior Year	FY 2022	FY 2023	FY 2024	FY 2025	FY 2026	FY 2027	FY 2028	FY 2029	FY 2030	FY 2031	10 Yr. Total
Total	\$1,173,000	\$1,817,000	\$1,574,000	\$2,947,000	\$3,747,000	\$3,466,000	\$1,073,000	\$205,000	\$204,000	\$211,000	\$211,000	\$15,455,000
Financing												
AlexRenew	\$1,173,000	\$1,817,000	\$1,574,000	\$2,947,000	\$3,747,000	\$3,466,000	\$1,073,000	\$205,000	\$204,000	\$211,000	\$211,000	\$15,455,000
Fairfax	\$0 \$0 \$0 \$0		\$0	\$0 \$0 \$0		\$0	\$0 \$0		\$0	\$0		
VRLF	\$0	\$0	\$0	\$0	\$0	\$0	\$0	\$0	\$0	\$0	\$0	\$0
Grant	\$0	\$0	\$0	\$0	\$0	\$0	\$0	\$0	\$0	\$0	\$0	\$0
Line of Credit	\$0	\$0	\$0	\$0	\$0	\$0	\$0	\$0	\$0	\$0	\$0	\$0

#### **Project Description and Justification**

• AlexRenew maintains 3.0 MGD in capacity rights for the City at the Arlington County Water Pollution Control Plant. Per the service agreement with the County, AlexRenew makes annual contributions to fund allocable portions of various capital improvements at the Arlington plant's facilities. Current capital projects to which AlexRenew has budgeted contributions include: Improvements to the Arlington plant's Eads Street Property (the plant's off-site warehouse which requires work to a retaining wall), Non-Expansion Maintenance Capital (includes HVAC improvements and energy optimization studies), Technology Enhancements (Process Control System projects to protect critical infrastructure), Odor Control, Primary Clarifier Upgrades (work to pumps, motors, and instrumentation), Secondary Clarifiers (necessary rehabilitation to support permit compliance), Solids Master Plan (both immediate needs such as replacing the motor control center and future phases that support a long-term solution to producing a Class A biosolids project) and the relining of the Four Mile Run Interceptor.

	Benefits	Strategic Outcome Area						
•	This project ensures the Arlington plant remains in good condition to accommodate AlexRenew's capacity rights	•	Watershed Stewardship					
	Key Milestones for FY 22	Impact on Operations or Community						
•	While these milestones are the County's to manage, work is progressing on the County's Solids Master Plan, several technology and HVAC projects, and an Odor Control Duct Replamement in FY 2022	•	Results in other operational efficiencies for the Arlington plant					
	External or Internal Adopted Plan or Recommendation		Changes from Prior Year CIP					
•	N/A	•	Updated based on Arlington County draft FY22 operating and capital budget					

### **Bush Hill Service Chamber**

Managing Department and Champion			Project Location			Program and Project Category			Estimated Useful Life			Lifetime Budget
						Service Cha	mbers & PS l	Jpgrades				
ı	Engineering		Bush Hill			☑ Alexandria Only				\$1,200,000		
							☐ Joint Use					
Expenditure	Prior Year	FY 2022	FY 2023	FY 2024	FY 2025	FY 2026	FY 2027	FY 2028	FY 2029	FY 2030	FY 2031	10 Yr Total
Total	\$0	\$0	\$150,000	\$300,000	\$750,000	\$0	\$0	\$0	\$0	\$0	\$0	\$1,200,000
Financing												
AlexRenew	\$0	\$0	\$150,000	\$300,000	\$750,000	\$0	\$0	\$0	\$0	\$0	\$0	\$1,200,000
Fairfax	\$0	\$0	\$0	\$0	\$0	\$0	\$0	\$0	\$0	\$0	\$0	\$0
VRLF	\$0	\$0	\$0	\$0	\$0	\$0	\$0	\$0	\$0	\$0	\$0	\$0
Grant	\$0	\$0	\$0	\$0	\$0	\$0	\$0	\$0	\$0	\$0	\$0	\$0
Line of Credit	\$0	\$0	\$0	\$0	\$0	\$0	\$0	\$0	\$0	\$0	\$0	\$0

#### **Project Description and Justification**

- Project Purpose: Evaluate the Bush Hill Service Chamber (BHSC).
- Project Background: The Bush Hill Service Chamber was constructed in November 2002 to service the Holiday Inn located at 2460 Eisenhower Avenue. The Holiday Inn previously experienced sewer back-ups resulting from a surcharged section of the Holmes Run Trunk Sewer, so the service chamber was constructed to prevent these backups from occurring on the property. This project a condition assessment of the BHSC followed by asset rehabilitation or replacement, as needed. As part of this project a retrofit of the BHSC inflow orifice with a bar screen will be considered if the wet weather load is considered to be significant.
- Project Components: TBD.

Procurement Method: TBD.

Benefits	Strategic Outcome Area								
Maximizes asset performance and life.	Operational Excellence								
Key Milestones for FY 22	Impact on Operations or Community								
• None	Improves asset performance and reliability.								
External or Internal Adopted Plan or Recommendation	Changes from Prior Year CIP								
Bar screen portion: August 2017 Greeley & Hansen Condition Assessment Summary and Recommendations	Start of project moved to FY23.								

## **Capital Financing Fees**

Managing Department and Champion			Project Location			Program and Project Category			Estimated Useful Life			Lifetime Budget	
						Service Cha	mbers & PS l	Jpgrades					
Finance			Various							20 Years			
						☐ Joint Use							
Expenditure	Prior Year	FY 2022	FY 2023	FY 2024	FY 2025	FY 2026	FY 2027	FY 2028	FY 2029	FY 2030	FY 2031	10 Yr. Total	
Total	\$750,000	\$250,000	\$250,000	\$250,000	\$250,000	\$250,000	\$150,000	\$150,000	\$150,000	\$150,000	\$150,000	\$2,000,000	
Financing													
AlexRenew	\$750,000	\$250,000	\$250,000	\$250,000	\$250,000	\$250,000	\$150,000	\$150,000	\$150,000	\$150,000	\$150,000	\$2,000,000	
Fairfax													
VRLF													
Grant													
Line of Credit													

### **Project Description and Justification**

• AlexRenew has set aside funds in its capital budget to accommodate various fees associated with the financing of the capital program. These fees could include financial advisory fees related to the structuring of debt to fund both the General CIP and the RiverRenew program, legal fees such as Bond Counsel work to review legal documentation, rate consultant work to consider the impact of funding mechanism on rates, and application fees to potential grant or loan programs.

	Benefits	Strategic Outcome Area					
•	Investing in capital finance fees helps ensure that capital financing is executed in the most efficient manner	•	Effective Financial Stewardship				
	Key Milestones for FY 22	Impact on Operations or Community					
•	Maintain ongoing WIFIA portfolio management process Maintain public rating	•	None				
	External or Internal Adopted Plan or Recommendation	Changes from Prior Year CIP					
•	Per Board guidance on capital and debt planning	•	Budget decreased to reflect execution of loans and payment of upfront ratings and WIFIA fees in FY21				

## **Commonwealth Interceptor Rehabilitation**

Managing Department and Champion			Project Location			Program and Project Category			Estimated Useful Life			Lifetime Budget
Engineering			Commonwealth Avenue			Interceptor/Trunk Sewers Rehab.  ☑ Alexandria Only ☐ Joint Use			20-30 years			\$268,500
Expenditure	Prior Year	FY 2022	FY 2023	FY 2024	FY 2025	FY 2026	FY 2027	FY 2028	FY 2029	FY 2030	FY 2031	10 Yr. Total
Total	\$0	\$0	\$18,500	\$0	\$0	\$0	\$0	\$0	\$0	\$250,000	\$0	\$268,500
Financing								İ				
AlexRenew	\$0	\$0	\$18,500	\$0	\$0	\$0	\$0	\$0	\$0	\$250,000	\$0	\$268,500
Fairfax	\$0	\$0	\$0	\$0	\$0	\$0	\$0	\$0	\$0	\$0	\$0	\$0
VRLF	\$0	\$0	\$0	\$0	\$0	\$0	\$0	\$0	\$0	\$0	\$0	\$0
Grant	\$0	\$0	\$0	\$0	\$0	\$0	\$0	\$0	\$0	\$0	\$0	\$0
Line of Credit	\$0	\$0	\$0	\$0	\$0	\$0	\$0	\$0	\$0	\$0	\$0	\$0

#### **Project Description and Justification**

Based upon cleaning and inspection conducted in early 2018, the Commonwealth Interceptor is in good condition, having experienced a variety of rehabilitation projects in 1997, 2001, and 2008. However, there are recommendations based upon inspection:

- . Monitor the excess grout detected downstream of MH6974, at the intersection of Wyatt and Commonwealth, for retention of debris
- Monitor the detached sliplining downstream of MH 9669, at the intersection of Myrtle and Commonwealth, for increased rates of infiltration or degradation
- Monitor failed slipliner repair downstream of MH 9593, as soon as practical, to determine if immediate action is required.

Benefits	Strategic Outcome Area					
<ul> <li>Appropriate minor repairs and maintenance activities maximize asset life.</li> </ul>	•	Effective Financial Stewardship				
Key Milestones for FY 22		Impact on Operations or Community				
• N/A	•	Any cleaning and/or inspection on the Commonwealth requires coordination with Operations and Maintenance personnel to actively manage the flow downstream of the Four Mile Run Pumping Station. Cleaning activities require City permitting for traffic control, and parking impacts.  Citizens are to be notified if contractor equipment will be in their neighborhood.				

Commonwealth Interceptor Rehabilitation (continued)							
External or Internal Adopted Plan or Recommendation	Changes from Prior Year CIP						
Draft Sept. 2018 Greeley & Hansen Report "Commonwealth Interceptor Condition Assessment"	• None						

## **Innovation District Pumping Station Design & Construction**

Managing Department and Champion			Project Location			Program and Project Category			Estimated Useful Life			Lifetime Budget
						Service Cha	mbers & PS l	Jpgrades				
	Engineering		Various				☑ Alexandria Only			20 Years		Ongoing
						☐ Joint Use						
Expenditure	Prior Year	FY 2022	FY 2023	FY 2024	FY 2025	FY 2026	FY 2027	FY 2028	FY 2029	FY 2030	FY 2031	10 Yr. Total
Total	\$0	\$125,000	\$50,000	\$0	\$0	\$0	\$0	\$0	\$0	\$0	\$0	\$175,000
Financing												
AlexRenew	\$0	\$125,000	\$50,000	\$0	\$0	\$0	\$0	\$0	\$0	\$0	\$0	\$175,000
Fairfax												
VRLF												
Grant												
Line of Credit												

### **Project Description and Justification**

- Project Purpose: To participate in the design and construction of the Innovation District Pumping Station (IDPS).
- Project Background: The innovation Pump Station is being built to serve new developments in the City brought on by the arrival of the Virginia Tech (VT) Campus
- Project Components:

Collaborate with the City and the Developer on sewer impacts and the related infrastructure improvements Review Permit, Design, and Construction submittals

Benefits	Strategic Outcome Area					
Ensures that new IDPS is constructed in accordance with the design specifications and AlexRenew's requirements.	Watershed Stewardship					
Key Milestones for FY 22	Impact on Operations or Community					
To participate in/provide services related to the design and construction of the new facility.	Supports the City's partnership with VT					
External or Internal Adopted Plan or Recommendation	Changes from Prior Year CIP					
• N/A	New Project					

## **IRR: Campus Wide Projects**

Managing Department and Champion			Project Location			Program and Project Category			Estima	Lifetime Budget		
Information Technology and River Renew (Business Owner)			Main and West Campus			Improve., Rehab., Replacement  ☑ Alexandria Only  ☐ Joint Use			10 years for Data Center and Network Improvements			\$558,000
Expenditure	Prior Year	FY 2022	FY 2023	FY 2024	FY 2025	FY 2026	FY 2027	FY 2028	FY 2029	FY 2030	FY 2022	10 Yr Total
Total	\$21,000	\$21,000	\$21,000	\$195,000	\$21,000	\$21,000	\$21,000	\$195,000	\$21,000	\$21,000	\$21,000	\$558,000
Financing	\$21,000	\$21,000	\$21,000	\$195,000	\$21,000	\$21,000	\$21,000	\$195,000	\$21,000	\$21,000	\$21,000	\$558,000
AlexRenew												
Fairfax												
VRLF							İ				İ	
Grant												
Line of Credit							İ				İ	

### **Project Description and Justification**

This subprogram to the Improvement, rehabilitation and Replacement program covers the comprehensive enterprise-wide records management policy that complies with the Virginia Public Records Act (VPRA) guidelines provided by the Library of Virginia (LVA); supporting infrastructure and network to minimize outages, disruptions and extended unavailability; monitoring and securing the AlexRenew environment and updating the emergency notification systems.

Benefits	Strategic Outcome Area
<ul> <li>24/7 near real time security monitoring and incident response.</li> <li>Ensure and improve compliance with federal, state and local regulatory recordkeeping directives,</li> <li>Establish a classification scheme that facilitates the capture, storage and speedy retrieval of records by staff when needed to conduct day-to-day business activities, preserve historically and culturally important records as well as provide support in litigation,</li> <li>Prevention of technological obsolesces</li> <li>Reduce physical storage space and staff resources required to maintain current paper records, and support continued and on-going awareness of staff recordkeeping responsibilities through the use of training.</li> <li>Up to date security patching for critical assets.</li> <li>And upgrading the emergency notification systems.</li> <li>Vulnerability management and monitoring of network and hosts.</li> </ul>	Operational Excellence

IRR: Campus Wide Projects (continued)								
Key Milestones for FY 22	Impact on Operations or Community							
<ul> <li>Development of detailed roadmap and roll out plan</li> <li>Pilot of VDI solution</li> <li>Security Event Monitoring and Incident Response</li> </ul>	<ul> <li>Data is more secure</li> <li>Decreased bandwidth requirements.</li> <li>Information access is better controlled and managed</li> <li>Operational, reputational, and legal risks are managed.</li> <li>Provides secure, available, and accurate systems and data</li> <li>Reduced hardware costs</li> <li>Regulatory Compliance</li> <li>Results in operational efficiencies</li> </ul>							
External or Internal Adopted Plan or Recommendation	Changes from Prior Year CIP							
<ul> <li>Cybersecurity Assessment completed by AchillesShield, including assessment of vulnerabilities and hacker exploitation; and a physical security assessment</li> <li>Electronic Records Management (ERM) As-Is Observation Report Contract: 14-016 Task Order 2015-1</li> </ul>	• None							

# **IRR: Collection System Projects**

Managing De	partment and	Champion	F	Project Location	on	Program	and Project	Category	Estin	nated Useful I	_ife	Lifetime Budget
Operation	ons & Mainten	ance	ו	our Mile Run I Mark Center P Outfalls Potomac Yard Slater's Lane F	s	Improve., Ro ⊠ Alexando □ Joint Use	•	ement	3 years for pumps and grinders			\$1,125,000
Expenditure	Prior Year	FY 2022	FY 2023	FY 2024	FY 2025	FY 2026	FY 2027	FY 2028	FY 2029	FY2030	FY2031	10 Yr Total
Total	\$229,400	\$103,400	\$82,400	\$132,400	\$146,400	\$66,400	\$132,400	\$119,400	\$109,400	\$116,400	\$116,400	\$1,125,000
Financing												
AlexRenew	\$229,400	\$103,400	\$82,400	\$132,400	\$146,400	\$66,400	\$132,400	\$119,400	\$109,400	\$116,400	\$116,400	\$1,125,000
Fairfax	\$0	\$0	\$0	\$0	\$0	\$0	\$0	\$0	\$0	\$0	\$0	\$0
VRLF	\$0	\$0	\$0	\$0	\$0	\$0	\$0	\$0	\$0	\$0	\$0	\$0
Grant	\$0	\$0	\$0	\$0	\$0	\$0	\$0	\$0	\$0	\$0	\$0	\$0
Line of Credit	\$0	\$0	\$0	\$0	\$0	\$0	\$0	\$0	\$0	\$0	\$0	\$0

### **Project Description and Justification**

• This subprogram covers all improvement, rehabilitation and replacement projects associated with the pump stations, service chambers, and outfalls that are funded solely by AlexRenew.

	Benefits	Strategic Outcome Area
	<ul> <li>Full redundancy and reliability of Four Mile Run Pump Station, Mark Center Pump Station, outfalls, Potomac Yards and Slater's Lane Pump Station.</li> </ul>	Operational Excellence
	Key Milestones for FY 22	Impact on Operations or Community
	100% compliance on all outfall maintenance related tasks	<ul> <li>Elimination of possible basement backups</li> <li>Increase equipment availability for high flow events</li> <li>Increase equipment availability to process</li> </ul>
	External or Internal Adopted Plan or Recommendation	Changes from Prior Year CIP
ľ	• N/A	• None

# **Mark Center Pump Station Study**

Managing D	epartment and	Champion	P	roject Locatio	n	Program	and Project	Category	Esti	mated Useful	Life	Lifetime Budget
						Service Cha	mbers & PS l	Jpgrades.				
	Engineering		Mark (	Center Pump	Station		ria Only			N/A		\$250,000
						☐ Joint Use	<b>;</b>					
Expenditure	Prior Year	FY 2022	FY 2023	FY 2024	FY 2025	FY 2026	FY 2027	FY 2028	FY 2029	FY2030	FY2031	10 Yr Total
Total	\$0	\$0	\$250,000	\$0	\$0	\$0	\$0	\$0	\$0	\$0	\$0	\$250,000
Financing												
AlexRenew	\$0	\$0	\$250,000	\$0	\$0	\$0	\$0	\$0	\$0	\$0	\$0	\$250,000
Fairfax	\$0	\$0	\$0	\$0	\$0	\$0	\$0	\$0	\$0	\$0	\$0	\$0
VRLF	\$0	\$0	\$0	\$0	\$0	\$0	\$0	\$0	\$0	\$0	\$0	\$0
Grant	\$0	\$0	\$0	\$0	\$0	\$0	\$0	\$0	\$0	\$0	\$0	\$0
Line of Credit	\$0	\$0	\$0	\$0	\$0	\$0	\$0	\$0	\$0	\$0	\$0	\$0
					Project Des	cription and J	ustification					
Project P	urpose: Evalua	ate the Mark	Center Pump	Station (MCF	PS).							
		Bene	efits					Strat	egic Outcome	e Area		
• Maximiz	es asset perforr	nance and li	fe.			Operati	onal Excellen	се				
	ŀ	ey Mileston	es for FY 22					Impact on	Operations or	Community		
• N/A						• Improve	es PS perform	nance and reli	ability.			
	External or Inte	nal Adopted	l Plan or Reco	mmendation				Change	es from Prior	Year CIP		
Commiss redundar	sion study to ev	aluate the N	ICPS including	g MCPS reliab	ility and	Project	delayed until	FY23				

### **NMF Wet Well Elimination**

Managing De	partment and	Champion	ı	Project Location	on	Progran	n and Project	Category	Esti	mated Useful	l Life	Lifetime Budget
	Engineering					WR	WRRF Improvements					
	Engineering			Building 60		☐ Alexandria Only N/A						\$300,000
Engineering						☐ Joint Use	Э					
Expenditure Prior Year FY 2022			FY 2023	FY 2024	FY 2025	FY 2026	FY 2027	FY 2028	FY 2029	FY2030	FY2031	10 Yr Total
Total	\$0	\$0	\$0	\$0	\$0	\$100,000	\$200,000	\$0	\$0	\$0	\$0	\$300,000
Financing												
AlexRenew	\$0	\$0	\$0	\$0	\$0	\$100,000	\$200,000	\$0	\$0	\$0	\$0	\$300,000
Fairfax	\$0	\$0	\$0	\$0	\$0	\$0	\$0	\$0	\$0	\$0	\$0	\$0
VRLF	\$0	\$0	\$0	\$0	\$0	\$0	\$0	\$0	\$0	\$0	\$0	\$0
Grant	\$0	\$0	\$0	\$0	\$0	\$0	\$0	\$0	\$0	\$0	\$0	\$0
Line of Credit	\$0	\$0	\$0	\$0	\$0	\$0	\$0	\$0	\$0	\$0	\$0	\$0

- Project Purpose: To eliminate/re-purpose the NMF wet well and reduce NMF pump vibration and harmonics.
- Project Background: The NMF wet well was designed to function as part of the wet weather pumping station (WWPS) associated with the tunnel system. As the location of the WWPS has changed, the NMF wet well is no longer needed. In addition, NMF pump harmonics have been observed to be higher than desired due to higher than anticipated structure vibrations, vibration—filling in the NMF wetwell with concrete was proposed as a vibration dampening measure...we will likely need to include money in the CIP for a study in the FY proceeding the NMF construction/field work. This project is for the design and construction of the elimination of the wet well must be modified to address the
- Project Components: TBD. As the extent of the construction costs are unknown, the budget only reflects the costs for an engineering study and preliminary design.
- Procurement Method: TBD

	Benefits		Strategic Outcome Area	
•	Eliminates/re-purposes an unused structure and maximizes asset life.	•	Operational Excellence	
	Key Milestones for FY22		Impact on Operations or Community	
•	N/A	T.	Decrease future O&M costs	
_	.,,.		Decreuse future oam costs	
	External or Internal Adopted Plan or Recommendation		Changes from Prior Year CIP	

### **Potomac Interceptor Rehabilitation**

_	ng Departmen Champion	t and	F	Project Location	on	Progran	n and Project	Category	Estin	nated Useful	Life	Lifetime Budget
	Engineering					Interceptor	/Trunk Sewe	rs Rehab.				
			ı	East Alexandr	ia	<ul><li>☑ Alexand</li><li>☐ Joint Us</li></ul>	-			20-30 years		\$7,603,000
Expenditure	Prior Year	FY 2022	FY 2023	FY 2024	FY 2025	FY 2026				FY 2031	10 Yr. Total	
Total	\$0	\$0	\$0	\$0	\$423,000	\$1,000,000	\$1,545,000	\$1,545,000	\$3,090,000	\$0	\$0	\$7,603,000
Financing												
AlexRenew	\$0	\$0	\$0	\$0	\$423,000	\$1,000,000	\$1,545,000	\$1,545,000	\$3,090,000	\$0	\$0	\$7,603,000
Fairfax	\$0	\$0	\$0	\$0	\$0	\$0	\$0	\$0	\$0	\$0	\$0	\$0
VRLF	\$0	\$0	\$0	\$0	\$0	\$0	\$0	\$0	\$0	\$0	\$0	\$0
Grant	\$0	\$0	\$0	\$0	\$0	\$0	\$0	\$0	\$0	\$0	\$0	\$0
Line of Credit	\$0	\$0	\$0	\$0	\$0	\$0	\$0	\$0	\$0	\$0	\$0	\$0

#### **Project Description and Justification**

Project Purpose: To inspect, replace and/or rehabilitate the Potomac Interceptor (PI).

Background: Parts of the Potomac Interceptor were CCTV inspected in 2015/2016. Several defects were found including pipe settlement in the area of Jones Point Park Project Components: (Recommended)

- Replace the 1,450 linear feet of 42-inch pipe within Jones Point Park (Permits required for work in the National Park Service jurisdiction)
- Rehabilitate all 26 manholes of Potomac Interceptor
- Clean and/or Re-inspect the entire length of the Potomac Interceptor (City Permit required) segments, staining from reinforcing steel.
- Procurement Method: TBD. Due to RiverRenew, all work prior to FY2025 has been postponed. Work in FY2025 includes

Phased lining of the entire length, which is now exhibiting exposed aggregate, and in some CCTV to reconfirm the repairs and some immediate manhole repairs.

	Benefits	Strategic Outcome Area
•	Maximizes asset life.	Effective Financial Stewardship
	Key Milestones for FY22	Impact on Operations or Community
•	N/A	<ul> <li>Improve reliability and longevity of the PI.</li> <li>Traffic and parking impacts possible due to pipe cleaning/inspection and/or pipe repair/rehab activities</li> <li>Presence/storage of contractor equipment possible in City neighborhoods.</li> </ul>
	External or Internal Adopted Plan or Recommendation	Changes from Prior Year CIP

## Potomac Yards Pump Station - Odor Control System Upgrade Project

Managing De	ptal \$19.000 \$1,942,000 inancing			Project Location	on	Progran	n and Project	Category	Estim	Lifetime Budget		
i				Yards Pumpi	ng Station	Service Ch  Alexand  Joint Us	•	PS Upgrades		\$2,589,000		
Expenditure Prior Year FY 2022		FY 2022	FY 2023	FY 2024	FY 2025	FY 2026	FY 2027	FY 2028	FY 2029	FY 2030	FY 2031	10 Yr. Total
Total	\$19.000	\$1,942,065	\$647,355	\$0	\$0	\$0	\$0	\$0	\$0	\$0	\$0	\$2,589,000
Financing												
AlexRenew	\$19.000	\$1,942,065	\$647,355	\$0	\$0	\$0	\$0	\$0	\$0	\$0	\$0	\$2,589,000
Fairfax	\$0	\$0	\$0	\$0	\$0	\$0	\$0	\$0	\$0	\$0	\$0	\$0
VRLF	\$0	\$0	\$0	\$0	\$0	\$0	\$0	\$0	\$0	\$0	\$0	\$0
Grant	\$0	\$0	\$0	\$0	\$0	\$0	\$0	\$0	\$0	\$0	\$0	\$0
Line of Credit	\$0	\$0	\$0	\$0	\$0	\$0	\$0	\$0	\$0	\$0	\$0	\$0

- Project Purpose: Minimize odor impacts of Potomac Yards Pumping Station (PS) on adjacent community.
- Background: The Potomac Yards Pumping Station was installed by a developer in 2009 and officially transferred to AlexRenew in 2018. The Potomac Yards Pumping Station has been experiencing elevated odors due to the configuration of the ventilation and odor control systems installed by the developer. The work proposed under this project will increase the efficacy of the odor control system.
- Project Components: This project includes the installation of a new odor control system and associated appurtenances.
- Procurement Method: Design-bid-build

	Benefits		Strategic Outcome Area
•	Minimizes PS odors.	•	Public Engagement and Trust
	Key Milestones for FY 22		Impact on Operations or Community
•	Complete the design the order control improvements and begin construction.	•	Reduction in objectionable odors from the Potomac Yards Pumping Station.
	External or Internal Adopted Plan or Recommendation		Changes from Prior Year CIP
•	Recommendations from the Potomac Yards Pump Station Basis of Design Report, January 28, 2021	•	Accelerated to FY22-23

### **Potomac Yards Pump Station – Ventilation Improvement Project**

Managing Dep	Managing Department and Champior			Project Location	on	Program	n and Project	Category	Est	imated Useful	Life	Lifetime Budget			
E	Engineering		Potomac	Yards Pumpi	ng Station	Service Ch	ambers and F Iria Only	S Upgrades		20 years		\$247,000			
						☐ Joint Us	-								
Expenditure	Prior Year	FY 2022	FY 2023	FY 2024	FY 2025	FY 2026	FY 2027	FY 2028	FY 2029	FY 2030	FY 2031	10 Yr. Total			
Total	\$32,000	\$100,000	\$115,000	\$0	\$0	\$0	\$0	\$0	\$0	\$0	\$0	\$215,000			
Financing															
AlexRenew	\$32,000	\$100,000	\$115,000	\$0	\$0	\$0	\$0	\$0	\$0	\$0	\$0	\$215,000			
Fairfax	\$0	\$0	\$0	\$0	\$0	\$0	\$0	\$0	\$0	\$0	\$0	\$0			
VRLF	\$0	\$0	\$0	\$0	\$0	\$0	\$0	\$0	\$0	\$0	\$0	\$0			
Grant	\$0	\$0	\$0	\$0	\$0	\$0	\$0	\$0	\$0	\$0	\$0	\$0			
Line of Credit	\$0	\$0	\$0	\$0	\$0	\$0	\$0	\$0	\$0	\$0	\$0	\$0			

- Project Purpose: To improve the Potomac Yards Pumping Station (PS) ventilation system.
- Background: The Potomac Yards Pumping Station was installed by a developer in 2009 and officially transferred to AlexRenew in 2018. The Potomac Yards Pumping Station has been experiencing elevated odors due to the configuration of the ventilation and odor control system installed by the developer. The work proposed under this project will increase the efficacy of the PS ventilation system and will include the declassification (in accordance with NFPA 820) specific PS areas and to protect operation and maintenance staff from potential sewer gas. Improvements are expected to be done in will be done in three phases.
- Project Components: This project includes the relocation of two supply air duct release points in the Screen Room closer to the potent foul air to promote better
  circulation of airflow; extension of an exhaust air duct to the opposite side of the Screen Room to improve foul air capture and reduce the potential for short-circuiting;
  installation of two volume dampers on the exhaust air ducts and a new exhaust air intake in the Compactor Room to improve airflow and move exhaust
  air towards the chimney.
- Procurement Method: Rider Contract

	Production Method. Nider Contract		
	Benefits		Strategic Outcome Area
•	Enhances PS ventilation and protects operations and maintenance staff from potential sewer gas.	•	Operational Excellence
	Key Milestones for FY 22		Impact on Operations or Community
•	Complete design and begin construction of ventilation improvements.	•	Provides safe working environment for operations and maintenance staff.
	External or Internal Adopted Plan or Recommendation		Changes from Prior Year CIP
•	Recommendations from the Phase 1 and Phase 2 Technical Memorandum for the Potomac Yards Pump Station Ventilation and Odor Control System Improvements, February 1, 2021	•	None



# **Joint Use Facilities CIP Project Details**

The table below and on the following page detail the FY 2022 – FY 2031 (10-year) Joint-use CIP Projects and the strategic outcome to which they are attached. Following this summary are detailed project sheets for each project including the project description, benefits, community impacts, lifetime budget, and other relevant details. Also included are descriptions of the Improvement, Renewal and Replacement Projects that are funded from the Joint IRR Fund.

10-year Capital Improven	nent Progi	ram – Join	t Use		
Projects	Watershed Stewardship	Operational Excellence	Adaptive Culture	Public Engagement and Trust	Financial Stewardship
Biosolids Management: Biosolids Master Plan	•				
Biosolids Management: Building 55 - Additional Cooling for Digesters					
Biosolids Management: Building 55 - Replace					
Valves on W3 Cooling System					
Biosolids Management:: Building 55 -Solids Screen Replacement					
Biosolids Management: Solids/Resource Recovery Upgrade					•
Building 22 Primary Weir Observation House					
Building G/3 Filter Underdrain Replacement					
Building L: Centrifuge Replacement		•			
Campus-Wide Electrical Upgrade Sub-Program					
Commonwealth Interceptor Pile Intrusion					
Environmental Center - 5th/6th Floor Modifications					
Environmental Center - Lobby Upgrade					
HMI Upgrade					
Holland Lane Realignment					
IRR: Campus Wide Projects					
IRR: Collection System Projects					
IRR: Campus Digital Signage					
IRR: Centrate Pretreatment Facility					
IRR: Information Technology Projects					
IRR: Preliminary/Primary Infrastructure					
IRR: Secondary Infrastructure					
IRR: Solids Infrastructure					
IRR: Tertiary Infrastructure					
IRR: Tertiary Treatment Improvements					
IRR: WRRF Fire Alarm Upgrade					
Main Campus Galleries Improvements					
Odor Control System Upgrade					

Continued on following page



# **Joint Use Facilities CIP Project Details**

### Continued from previous page

Projects	Watershed Stewardship	Operational Excellence	Adaptive Culture	Public Engagement & Trust	Financial Stewardship
PLC Equipment and Network Upgrade				•	
Power Distribution Monitors					
Preliminary / Primary System Upgrades					
Process Air Compressor (PAC) System Upgrade					
RiverRenew: Bdg J Fac. Reloc. & Decom.					
RiverRenew: Tunnel System	•				
Security Services During Construction					
South Carlyle Partnership					
Stormwater System - Struct./Nonstruct. BMPs					
Upper Holmes Run Trunk Sewer Rehabilitation					
WRRF: HVAC Automation System Upgrade					
WRRF: Truck Scale Rehabilitation					

### **Biosolids Management: Biosolids Master Plan**

Managing Department and Champion Project Location					Progran	n and Project	Category	Estir	Lifetime Budget			
				B 11 11 41		WRRF Impr	ovements					
F	Engineering			Building L Building 55		☐ Alexand ☐ Joint Use	•			N/A		\$1,000,000
Expenditure	Prior Year	FY 2022	FY 2023	FY 2024	FY 2025	FY 2026	FY 2027	FY 2028	FY 2029	FY 2030	FY 2031	10 Yr. Total
Total	\$0	\$750,000	\$250,000	\$0	\$0	\$0	\$0	\$0	\$0	\$0	\$0	\$1,000,000
Financing												
AlexRenew	\$0	\$300,000	\$100,000	\$0	\$0	\$0	\$0	\$0	\$0	\$0	\$0	\$400,000
Fairfax	\$0	\$450,000	\$150,000	\$0	\$0	\$0	\$0	\$0	\$0	\$0	\$0	\$600,000
VRLF	\$0	\$0	\$0	\$0	\$0	\$0	\$0	\$0	\$0	\$0	\$0	\$0
Grant	\$0	\$0	\$0	\$0	\$0	\$0	\$0	\$0	\$0	\$0	\$0	\$0
Line of Credit	\$0	\$0	\$0	\$0	\$0	\$0	\$0	\$0	\$0	\$0	\$0	\$0

#### **Project Description and Justification**

- Project Purpose: to create a master plan for the biosolids process located at AlexRenew's WRRF.
- Background: Components of the WRRF biosolids process have been evaluated in the recent past, but a holistic study of the system has not been performed. The
  masterplan will take a holistic look at the system, including its performance and ability to meet current and future process needs. Biosolids management, to include
  solids handling, disposal and volume reduction options, will be explored in the context of sustainability and regulatory drivers, available technologies, and best practices.

The following CIP/IRR projects may be affected by the results of the plan:

Biosolids Management: Building 55: Additional Cooling for Digesters

Biosolids Management: Building 55: Replace Valves on W3 Cooling System

Biosolids Management: Solids/Resource Recovery

**Odor Control System Upgrade** 

**Pre-Pasteurization System Improvements** 

Project Components: TBD
 Procurement Method: TBD

	Benefits	Strategic Outcome Area					
•	Creates a written plan outlining the measures needed to ensure the longevity and performance of the WRRF biosolids system.	Effective Financial Stewardship					
		Impact on Operations or Community					
	Key Milestones for FY 22		Impact on Operations or Community				

Biosolids Management:	Biosolids Management: Biosolids Master Plan (continued)							
External or Internal Adopted Plan or Recommendation	Changes from Prior Year CIP							
<ul> <li>Solids Handling and Energy Optimization Update to the Long Range Plan (CH2M, January 2017)</li> <li>AlexRenew BOA 14-017-2 Task Order WA2-2015-4, Pre-pasteurization System Evaluation, Heat Exchangers Recommendations – Draft, January 2016</li> <li>AlexRenew BOA 14-017-2 Task Order WA2-2015-4, Pre-pasteurization Tank Exhaust System Replacement, Preliminary Design, December 2015</li> <li>Risk Review of Processes and Assets, Risk Review Assessment (BOA WA2-2019-3, Task 4)</li> </ul>	Accelerated to FY22-23							

## **Biosolids Management: Building 55 - Additional Cooling for Digesters**

Managing De	partment and	Champion	Р	roject Locatio	n	Program	Program and Project Category			Estimated Useful Life			
						WRRF Improvements							
E	Engineering			Building 55		☐ Alexandı	ia Only			\$3,320,000			
						☑ Joint Use	<b>;</b>						
Expenditure	Prior Year	FY 2022	FY 2023	FY 2024	FY 2025	FY 2026	FY 2027	FY 2028	FY 2029	FY 2030	FY 2031	10 Yr. Total	
Total	\$0	\$0	\$3,120,001	\$208,000	\$0	\$0	\$0	\$0	\$0	\$0	\$0	\$3,328,000	
Financing													
AlexRenew	\$0	\$0	\$1,248,000	\$83,200	\$0	\$0	\$0	\$0	\$0	\$0	\$0	\$1,331,200	
Fairfax	\$0	\$0	\$1,872,001	\$124,800	\$0	\$0	\$0	\$0	\$0	\$0	\$0	\$1,996,801	
VRLF	\$0	\$0	\$0	\$0	\$0	\$0	\$0	\$0	\$0	\$0	\$0	\$0	
Grant	\$0	\$0	\$0	\$0	\$0	\$0	\$0	\$0	\$0	\$0	\$0	\$0	
Line of Credit	\$0	\$0	\$0	\$0	\$0	\$0	\$0	\$0	\$0	\$0	\$0	\$0	

#### **Project Description and Justification**

Project Purpose: This project will install a new chiller system, pumps, and a heat exchange to increase the cooling capacity in the summer.

Background: Historically, the heat exchangers have used plant effluent water and have been unable to cool the pasteurized sludge to mesophilic anaerobic digestion temperatures (95 deg F) during summer months. Digester upset will occur if the digesters operate above the healthy digester operating range.

Project Components: A new chiller system, pumps, and a heat exchanger.

Procurement Method: TBD. The need for this project will be confirmed under the Biosolids Master Plan project.

Benefits	Strategic Outcome Area
<ul> <li>Improves digester performance during summer months.</li> <li>Minimizes risk of digester upset.</li> </ul>	Operational Excellence
Key Milestones for FY 22	Impact on Operations or Community
• N/A	Improved solids operations during summer months.
External or Internal Adopted Plan or Recommendation	Changes from Prior Year CIP
<ul> <li>Solids Handling and Energy Optimization Update to the Long Range Plan (CH2M, January 2017)</li> <li>Risk Review of Processes and Assets, Risk Review Assessment (BOA WA2-2019-3, Task 4)</li> </ul>	Budget increased based on inflation and scope

## Biosolids Management: Building 55 - Replace Valves on W3 Cooling System

Managing D	epartment and	Champion	F	Project Location			Program and Project Category			Estimated Useful Life			
						WRRF Impr	ovements						
	Engineering			Building 55		☐ Alexand	ria Only		N/A			\$20,400	
							<del>)</del>						
Expenditure	Prior Year	FY 2022	FY 2023	FY 2024	FY 2025	FY 2026	FY 2027	FY 2028	FY 2029	FY 2030	FY 2031	10 Yr. Total	
Total	\$0	\$0	\$20,400	\$0	\$0	\$0	\$0	\$0	\$0	\$0	\$0	\$20,400	
Financing		İ											
AlexRenew	\$0	\$0	\$8,160	\$0	\$0	\$0	\$0	\$0	\$0	\$0	\$0	\$8,160	
Fairfax	\$0	\$0	\$12,240	\$0	\$0	\$0	\$0	\$0	\$0	\$0	\$0	\$12,240	
VRLF	\$0	\$0	\$0	\$0	\$0	\$0	\$0	\$0	\$0	\$0	\$0	\$0	
Grant	\$0	\$0	\$0	\$0	\$0	\$0	\$0	\$0	\$0	\$0	\$0	\$0	
Line of Credit	\$0	\$0	\$0	\$0	\$0	\$0	\$0	\$0	\$0	\$0	\$0	\$0	

### **Project Description and Justification**

Project Purpose: To replace the pressure regulating valves on the pre-pasteurization system and establish their performance settings.

Background: Pre-pasteurization heat exchanges have not been able to cool sludge to the desired temperature in summer. It is suspected that insufficient cooling water is being provided to the system due to faulty pressure regulating valves.

**Project Components: Pressure regulating valves** 

Procurement Method: TBD. The need for this project will be confirmed under the Biosolids Master Plan project.

	coaronient metrica. 188. The need for this project will be definitined under the		Sondo Mactor Flan projecti				
	Benefits		Strategic Outcome Area				
•	Improves pre-pasteurization system performance.	Operational Excellence					
	Key Milestones for FY 22		Impact on Operations or Community				
•	N/A	Increased operational efficiency.					
	External or Internal Adopted Plan or Recommendation		Changes from Prior Year CIP				
•	Risk Review of Processes and Assets, Risk Review Assessment (BOA WA2-2019-3, Task 4	•	Budget adjusted for inflation				

## **Biosolids Management: Building 55 - Solids Screen Replacement**

Managing De	partment and	Champion	Project Location			Program	Program and Project Category			Estimated Useful Life			
						WRRF Impr	ovements						
I	Engineering			Building 55					N/A			\$839,960	
						☐ ☑ Joint Use	)						
Expenditure	Prior Year	FY 2022	FY 2023	FY 2024	FY 2025	FY 2026	FY 2027	FY 2028	FY 2029	FY 2030	FY 2031	10 Yr. Total	
Total	\$0	\$0	\$507,960	\$332,000	\$0	\$0	\$0	\$0	\$0	\$0	\$0	\$839,960	
Financing													
AlexRenew	\$0	\$0	\$203,184	\$132,800	\$0	\$0	\$0	\$0	\$0	\$0	\$0	\$335,984	
Fairfax	\$0	\$0	\$304,776	\$199,200	\$0	\$0	\$0	\$0	\$0	\$0	\$0	\$503,976	
VRLF	\$0	\$0	\$0	\$0	\$0	\$0	\$0	\$0	\$0	\$0	\$0	\$0	
Grant	\$0	\$0	\$0	\$0	\$0	\$0	\$0	\$0	\$0	\$0	\$0	\$0	
Line of Credit	\$0	\$0	\$0	\$0	\$0	\$0	\$0	\$0	\$0	\$0	\$0	\$0	

### **Project Description and Justification**

Project Purpose: To replace the existing solids screens with a new technology to improve solids capture.

Background: The solids screens are a current process limitation as they cannot pass solids at the design concentration (200 gpm @5.4% solids each screen).

**Project Components: TBD** 

Procurement Method: TBD. The need for this project will be confirmed under the Biosolids Master Plan project.

Benefits	Strategic Outcome Area
Improves biosolids system performance.	Operational Excellence
Key Milestones for FY 22	Impact on Operations or Community
• N/A	Increased operational efficiency.
External or Internal Adopted Plan or Recommendation	Changes from Prior Year CIP

## **Biosolids Management: Solids/Resource Recovery Upgrades**

Managing Dep	anaging Department and Champion Project Location						and Project (	Category	Estim	Lifetime Budget		
				Building L		WRRF Impro	vements					
E	Engineering		Building A					20 Years for Equipment				\$20,824,000
				<b>Building C</b>								
Expenditure	Prior Year	FY 2022	FY 2023	FY 2024	FY 2025	FY 2026	FY 2027	FY 2028	FY 2029	FY 2030	FY 2031	10 Yr. Total
Total	\$0	\$0	\$0	\$0	\$3,039,000	\$5,628,000	\$5,628,000	\$5,628,000	\$901,000	\$0	\$0	\$20,824,000
Financing												
AlexRenew	\$0	\$0	\$0	\$0	\$1,215,600	\$2,251,200	\$2,251,200	\$2,251,200	\$360,400	\$0	\$0	\$8,329,600
Fairfax	\$0	\$0	\$0	\$0	\$1,823,400	\$3,376,800	\$3,376,800	\$3,376,800	\$540,600	\$0	\$0	\$12,494,400
VRLF	\$0	\$0	\$0	\$0	\$0	\$0	\$0	\$0	\$0	\$0	\$0	\$0
Grant	\$0	\$0	\$0	\$0	\$0	\$0	\$0	\$0	\$0	\$0	\$0	\$0
Line of Credit	\$0	\$0	\$0	\$0	\$0	\$0	\$0	\$0	\$0	\$0	\$0	\$0

### **Project Description and Justification**

- Project Purpose: To implement recommendations related to improved carbon utilization and resource recovery at the WRRF.
- Background: In FY2017, an update to the Long Range Plan (LRP) was performed for the WRRF solids handling processes. The following studies and evaluations were recommended in the LRP Update:

**Gravity Thickener Evaluation** 

**Digestion Evaluation** 

Combined Heat and Power (CHP) Study

**Co-Digestion FOG Evaluation** 

- Project Components: TBD.
- Procurement Method: TBD

	Procurement Method. IBD.						
	Benefits	Strategic Outcome Area					
•	Explores measures needed to ensure the longevity and performance of sub-processes within the WRRF biosolids system.	Financial Stewardship					
	Key Milestones for FY22	Impact on Operations or Community					
•	N/A	Improved biosolids system performance.					
	External or Internal Adopted Plan or Recommendation	Changes from Dries Veer CID					
	External of Internal Adoption Flat of Recommendation	Changes from Prior Year CIP					

### **Building 22: Primary Weir Observation House**

	g Departmen Champion	t and	Р	roject Locatio	on	Program	and Project	Category	Estin	Lifetime Budget		
				WRRF Imp	rovements							
E	ngineering	gineering Building 22				☐ Alexand	ria Only			N/A		\$5,712,000
Expenditure	Prior Year	FY 2022	FY 2023	FY 2024	FY 2025	FY 2026	FY 2027	FY 2028	FY 2029	FY 2030	FY 2031	10 Yr. Total
Total	\$0	\$0	\$0	\$0	\$0	\$2,094,000	\$3,101,000	\$517,000	\$0	\$0	\$0	\$5,712,000
Financing				İ						İ		
AlexRenew	\$0	\$0	\$0	\$0	\$0	\$837,600	\$1,240,000	\$206,800	\$0	\$0	\$0	\$2,284,800
Fairfax	\$0	\$0	\$0	\$0	\$0	\$1,256,400	\$1,860,000	\$310,200	\$0	\$0	\$0	\$3,427,200
VRLF	\$0	\$0	\$0	\$0	\$0	\$0	\$0	\$0	\$0	\$0	\$0	\$0
Grant	\$0	\$0	\$0	\$0	\$0	\$0	\$0	\$0	\$0	\$0	\$0	\$0
Line of Credit	\$0	\$0	\$0	\$0	\$0	\$0	\$0	\$0	\$0	\$0	\$0	\$0

- Project Purpose: To repair and/or replace the Primary Weir Observation House
- Background: The Primary Weir Observation House is deteriorating per the results of the Primary Weir Observation House Condition Evaluation (see Preliminary/Primary System Upgrades project). The weir house needs to be repaired or replaced.
- Project Components: (Recommendations)
  - Repair: sandblasting interior walls and the ceiling to remove any corroded or rusted materials; painting exposed metallic elements; and replacing instrumentation & control equipment that cannot be rehabilitated.
  - Replacement: removing the building and installing aluminum flat covers over the weir area. Installation of the flat covers requires the existing 60-in odorous air pipe to be rerouted; however, no additional odor treatment capacity is required. Eliminates safety risks since fall risk (into the tanks) is mitigated. The replacement costs are budgeted.
- Procurement Method: TBD. The scope of this project will be confirmed under the PPSU project.

Benefits	Strategic Outcome Area
Maintains functionality of the Primary Weir Observation House (or replaces it with covers that provide a similar function).	Operational Excellence
Key Milestones for FY 22	Impact on Operations or Community
• N/A	Maintains operational efficiencies/improves operator safety.
External or Internal Adopted Plan or Recommendation	Changes from Prior Year CIP

## **Building G/3: Filter Underdrain Replacement**

Managing Department and Champion Project Location					Progran	n and Project	Category	Estim	Lifetime Budget			
				WR	RF Improvem	ents						
Engineering Building G/3				☐ Alexand	ria Only			N/A		\$2,860,000		
						☑ Joint Use						
Expenditure	Prior Year	FY 2022	FY 2023	FY 2024	FY 2025	FY 2026 FY 2027 FY 2028		FY 2028	FY 2029	FY 2030	FY 2031	10 Yr. Total
Total	\$0	\$0	\$0	\$0	\$330,000	\$330,000	\$2,200,000	\$0	\$0	\$0	\$0	\$2,860,000
Financing												
AlexRenew	\$0	\$0	\$0	\$0	\$132,000	\$132,000	\$880,000	\$0	\$0	\$0	\$0	\$1,144,000
Fairfax	\$0	\$0	\$0	\$0	\$198,000	\$198,000	\$1,320,000	\$0	\$0	\$0	\$0	\$1,716,000
VRLF	\$0	\$0	\$0	\$0	\$0	\$0	\$0	\$0	\$0	\$0	\$0	\$0
Grant	\$0	\$0	\$0	\$0	\$0	\$0	\$0	\$0	\$0	\$0	\$0	\$0
Line of Credit	\$0	\$0	\$0	\$0	\$0	\$0	\$0	\$0	\$0	\$0	\$0	\$0

- Project Purpose: to repair/replace defective filter underdrains.
- Background: Scope of work will be based on the results of the filter underdrain assessment (see Tertiary Treatment Improvements Project). Estimated cost includes removing filter media, repairing underdrains, and replacing filter media one filter at a time to maintain plant operations.
- Project Components: Repair of up to 22 filter underdrains.
- Procurement Method: TBD

	Benefits	Strategic Outcome Area						
•	Improves/maintains filter performance.	•	Operational Excellence					
	Key Milestones for FY22		Impact on Operations or Community					
•	N/A	•	Improves/maintains filter performance.					
	,							
	External or Internal Adopted Plan or Recommendation		Changes from Prior Year CIP					

## **Building L: Centrifuge Replacement**

Managing Department and Champion Project Location						Progran	Program and Project Category			Estimated Useful Life			
				WR	RF Improvem	ents							
į į	Engineering Building L				☐ Alexand	ria Only			\$13,635,000				
						☑ Joint Use							
Expenditure	Prior Year	FY 2022	FY 2023	FY 2024	FY 2025	FY 2026	FY 2027	FY 2028	FY 2029	FY 2030	FY 2031	10 Yr. Total	
Total	\$0	\$0	\$0	\$0	\$1,461,000	\$1,461,000	\$4,591,000	\$4,591,000	\$1,531,000	\$0	\$0	\$13,635,000	
Financing													
AlexRenew	\$0	\$0	\$0	\$0	\$584,400	\$584,400	\$1,836,400	\$1,836,400	\$612,400	\$0	\$0	\$5,454,000	
Fairfax	\$0	\$0	\$0	\$0	\$876,000	\$876,000	\$2,754,600	\$2,754,600	\$918,600	\$0	\$0	\$8,181,000	
VRLF	\$0	\$0	\$0	\$0	\$0	\$0	\$0	\$0	\$0	\$0	\$0	\$0	
Grant	\$0	\$0	\$0	\$0	\$0	\$0	\$0	\$0	\$0	\$0	\$0	\$0	
Line of Credit	\$0	\$0	\$0	\$0	\$0	\$0	\$0	\$0	\$0	\$0	\$0	\$0	

### **Project Description and Justification**

Project Purpose: To replace the existing dewatering & thickening centrifuges.

Background: Four thickening centrifuges (two duty, two standby) are used to thicken WAS and three dewatering centrifuges (two duty, one standby) are used to dewater digested sludge. Both systems are part of the WRRF's solids handling process and were placed into service in 2003. Both systems are expected to reach the end of their useful lives in the next few years.

Project Components: Centrifuges and associated appurtenances.

**Procurement Method: TBD** 

P (1)						
Benefits	Strategic Outcome Area					
Maintains solids process performance.	Operational Excellence					
Key Milestones for FY22	Impact on Operations or Community					
• N/A	Maintains solids process performance.					
External or Internal Adopted Plan or Recommendation	Changes from Prior Year CIP					
Planned equipment replacement.	None.					

### **Campus-Wide Electrical Upgrade Sub-Program**

Managing Department and Champion Project Location						Program	and Project C	Estim	Lifetime Budget			
						WRRF Improv	ements					
	Engineering			/lain Campus		☐ Alexandria	Only	20 -30 yea				\$14,992,000
Expenditure	Prior Year	FY 2022	FY 2023	FY 2024	FY 2025	FY 2026	FY 2027	FY 2029	FY 2030	FY 2031	10 Yr. Total	
Total	\$0	\$0	\$0	\$781,000	\$3,334,000	\$3,278,000	\$4,301,000	\$2,652,000	\$646,000	\$0		\$14,992,000
Financing												
AlexRenew	\$0	\$0	\$0	\$312,400	\$1,333,600	\$1,311,200	\$1,720,400	\$1,060,800	\$258,400		\$0	\$5,996,800
Fairfax	\$0	\$0	\$0	\$468,600	\$2,000,400	\$1,966,800	\$2,580,600	\$1,591,200	\$387,600		\$0	\$8,995,200
VRLF	\$0	\$0	\$0	\$0	\$0	\$0	\$0	\$0	\$0	\$0	\$0	\$0
Grant	\$0	\$0	\$0	\$0	\$0	\$0	\$0	\$0	\$0	\$0	\$0	\$0
Line of Credit	\$0	\$0	\$0	\$0	\$0	\$0	\$0	\$0	\$0	\$0	\$0	\$0

#### **Project Description and Justification**

In 2011 Greeley and Hanson performed an Energy Master Plan Study. As a result of the study, 9 projects were identified to plant reliability and safety. The UV disinfection upgrades recommended are not included in this project.

Project C-2: Switchgear 1A Upgrades: Switchgear "1A" was installed in 1978 to serve the Carbon Facilities in Building "G" and the Tertiary Sedimentation Tanks. The Carbon Facilities were removed in the early 2000s. The Tertiary Sedimentation Tanks remain in-service along with the building loads (HVAC and lighting). Switchgear "1A" has reached the end of its useful life. The Switchgear bus has corrosion and spare parts are difficult to find. The primary feed to Switchgear "1A" should also be replaced as part of the Switchgear "1A" upgrades.

Project C-3: Electrical Boiler Study: This study is to reassess the functionality of the electric boilers within a larger context of energy neutrality, sustainability and cost effectiveness. Since the size of Switchgear "C" and associated transformers are directly related to the outcome of this study, it should be performed before specifying the replacement for Switchgear "C".

Project C-4: Arc Flash Hazard Reduction Project: Switchgears SS-1 and SS-2 and Switchgears "L-1" and "L-2" have very dangerous arc flash ratings. This would retrofit Switchgears SS-1 and SS-2 with remote Trip/Racking devices and Switchgears "L-1" and "L-2 with ARMs devices to lower arc flash hazards for electricians performing routine maintenance.

Project C-5: Emergency Power for Control Room: The power supply to the control room is currently backed up with a single UPS. This UPS is fed from a single plant bus, and there is currently no second feed from the other plant bus to the control room. In the event of the total loss of the bus feeding the UPS, the control room will be out of power when the UPS batteries are exhausted, which will result in a loss of the SCADA system used to monitor and operate the treatment plant.

### **Campus-Wide Electrical Upgrade Sub-Program (continued)**

It is recommended that improvements to the control room power supply include an ATS connected to both busses of Switchgear "1A" that will provide a real time emergency power backup system for the plant's SCADA system including UPS power. Step the second source down to 208 volts from 480 volts and connect the two sources to the control room UPS power system through a new ATS. Provide an external manual maintenance bypass switch to remove the UPS from the circuit for maintenance without losing power to the control room. A separate standby generator should also be considered.

Project C-6: Switchgear "C" Upgrades: Switchgear "C" was installed in 1976 to serve the Rotating Biological Contactors (RBCs) and the gravity thickening facilities. As new improvements were incorporated into the plant processes, more loads and MCCs have been added to Switchgear "C". Currently Switchgear "C" supplies power to the following Motor Control Centers (MCCs) and facilities:

- MCC-MC-2: Abandon RBC Equipment and building loads including MCC-MC-1
- MCC-MT-1: Gravity Thickening Facility installed in 1981
- MCC-N-A1B1: UV Disinfection Facility
- MCC-F-1A1B: Post Aeration and Plant Water (W3)
- MCC-55 and 55-C: Pre-Pasteurization
- Electrical Boilers 1 and 2

Switchgear "C" has reached the end of its useful life and is currently overloaded. If one of the electrical feeds is lost and the tie breaker must be closed to restore service, Switchgear "C" cannot support the downstream loads without intentionally disabling the electric boilers. MCCs MT-1, MC-1, and MC-2 have also reached the end of their useful life and each has several buckets/breakers that are abandoned. MCC-MC-1, and MCC-MC-2 should be consolidated into a single double ended MCC. The UV Disinfection Facility upgrades should be separated from Switchgear "C" upgrades. Transformers TC-1 and TC-2 serving Switchgear "C" should be replaced during Switchgear "C" upgrades with transformers sized for the remaining loads on the switchgear less the UV processes. New conductors should be installed from SS-1 to the new TC-1 and TC-2 transformers and from the TC-1 and TC-2 transformers to the transformers servicing MCC-20-1A1B. New conductors will also be required between Switchgear "C" and the downstream MCCs.

Project C-7: Utility Supply Improvements: Analysis of power reliability requirements for this site indicates that the provisions of the Virginia DEQ SCAT Regulations define the mandatory level of electrical reliability. There are two aspects of the current utility delivery system required modification to improve the regulatory compliance and electrical reliability of utility supply, which are described are relocation of one of the two Dominion aerial distribution feeders and addition of a fire block between the Dominion transformers.

Project C-8: Access Building 23 Electrical Upgrades: The switchboard in Access Building 23 provides power to Return Activated Sludge Pumps, Waste
Activated Sludge Pumps, and the Secondary Sedimentation Tank Sludge Collection equipment. The two main breakers and the tie breaker in Switchboard 23 are no longer supported. A complete shutdown of the switchboard will be required to replace the tie breaker.

Project C-9: Building "G" Electrical Upgrades: Building "G" was installed in the late 1970s to house the Carbon Facilities and the Tertiary Sedimentation.

### **Campus-Wide Electrical Upgrade Sub-Program (continued)**

Tanks support facilitates. The Carbon Facilities were removed in the early 2000s. The Tertiary Sedimentation Tanks remain in-service along with miscellaneous Building "G" loads (HVAC and lighting). The major Motor Control Centers (MCCs) that supply power to these facilities are as follows:

- MA-1: Building "G" loads, and Intermediate Pump ValvesMA-2: Building "G" loads, and abandon Carbon Facilities
- MA-3, MCC G1, MCC G2, and PA-1: Building "G" loads
- PA-2 and PA-3: Building "G" loads and Tertiary Sedimentation Tanks

MCCs MA-1, MA-2, MA-3, PA-1, PA-2, and PA-3 have reached the end of their useful life and spare parts are difficult to find. It is recommended that these MCCs be upgraded to improve the electrical reliability of Intermediate Pumping Station and the Tertiary Sedimentation Tanks.

	Benefits		Strategic Outcome Area
•	Ensure aged or intermediate projects have not compromised electrical reliability.	•	Effective Financial Stewardship
	Key Milestones for FY 22		Impact on Operations or Community
•	N/A	•	Remedial efforts may require coordination with operations and/or maintenance teams at AlexRenew.
	External or Internal Adopted Plan or Recommendation		Changes from Prior Year CIP
•	2011 Greeley and Hansen report "Energy Master Plan Study."	•	None

## **Commonwealth Interceptor Pile Intrusion**

Managing Department and Champion Project Location						Progran	n and Project	Category	Esti	Lifetime Budget		
						Interceptor	/Trunk Sewe	rs Rehab.				
E	ingineering							\$790,000				
Expenditure	Prior Year	FY 2022	FY 2023	FY 2024	FY 2025	FY 2026	FY 2027	FY 2028	FY 2029	FY 2030	FY 2031	10 Yr. Total
Total	\$0	\$0	\$0	\$0	\$0	\$183,000	\$607,000	\$0	\$0	\$0	\$0	\$790,000
Financing				İ								İ
AlexRenew	\$0	\$0	\$0	\$0	\$0	\$73,200	\$242,800	\$0	\$0	\$0	\$0	\$316,000
Fairfax	\$0	\$0	\$0	\$0	\$0	\$109,800	\$364,200	\$0	\$0	\$0	\$0	\$474,000
VRLF	\$0	\$0	\$0	\$0	\$0	\$0	\$0	\$0	\$0	\$0	\$0	\$0
Grant	\$0	\$0	\$0	\$0	\$0	\$0	\$0	\$0	\$0	\$0	\$0	\$0
Line of Credit	\$0	\$0	\$0	\$0	\$0	\$0	\$0	\$0	\$0	\$0	\$0	\$0

### **Project Description and Justification**

• During a closed circuit television inspection of the 72-inch CI conducted in 2006, an intrusion was discovered approximately 88 feet downstream of Junction Box 34. The intrusion appears to be from the installation of a pile supporting the odorous airline that crosses the Commonwealth Interceptor in this area. This project will eliminate the intrusion.

	Benefits		Strategic Outcome Area
by the CI. Alt	0% of the dry weather flow treated at AlexRenew is conveyed though being monitored, the pipe requires rehabilitation to ded, reliable performance.	•	Operational Excellence
	Key Milestones for FY22		Impact on Operations or Community
• N/A		•	Decreases future 0&M costs
• N/A		•	Reduces risk
Exteri	nal or Internal Adopted Plan or Recommendation		Changes from Prior Year CIP

### Environmental Center – 5<sup>th</sup>/6<sup>th</sup> Floor Modifications

Managing Department and Champion Project Location						Program	and Project C	ategory	Estir	Lifetime Budget		
						Non-Process F	acilities					
I	Engineering Environmental Center				☐ Alexandria Only				\$2,200,000			
						☑ Joint Use (49% to Fairfax)						
Expenditure	Prior Year	FY 2022	FY 2023	FY 2024	FY 2025	FY 2026	FY 2027	FY 2028	FY 2029	FY 2030	FY 2031	10 Yr. Total
Total	\$0	\$1,000,000	\$0		\$0	\$1,200,000	\$0	\$0	\$0	\$0	\$0	\$2,200,000
Financing												
AlexRenew	\$0	\$510,000	\$0		\$0	\$612,000	\$0	\$0	\$0	\$0	\$0	\$1,122,000
Fairfax	\$0	\$490,000	\$0		\$0	\$588,000	\$0	\$0	\$0	\$0	\$0	\$1,078,000
VRLF	\$0	\$0	\$0	\$0	\$0	\$0	\$0	\$0	\$0	\$0	\$0	\$0
Grant	\$0	\$0	\$0	\$0	\$0	\$0	\$0	\$0	\$0	\$0	\$0	\$0
Line of Credit	\$0	\$0	\$0	\$0	\$0	\$0	\$0	\$0	\$0	\$0	\$0	\$0

- As currently construction, the 6<sup>th</sup> floor of the Environmental Center requires modifications in order to resume safe in-person events such as Board and public meetings and provide sufficient space for social distancing and other COVID-19 protocols
- As originally constructed, the Environmental Center was left with a customizable 5th floor. This future buildout is intended to provide full functionality for that space.

Benefits	Strategic Outcome Area
Optimize use of existing infrastructure	Adaptive Culture
Key Milestones for FY 22	Impact on Operations or Community
• N/A	Results in other operational efficiencies
External or Internal Adopted Plan or Recommendation	Changes from Prior Year CIP
• N/A	Change in project timing

### **Environmental Center: Lobby Upgrade**

Managing Department and Champion			Project Location			Program and Project Category			Estimated Useful Life			Lifetime Budget
Communications			Enviro	nmontal Cont	or Lobby	Non-Proces				\$235,000		
Communications			Environmental Center Lobby			<ul><li>☐ Alexandria Only</li><li>☑ Joint Use (Fairfax 45%)</li></ul>			8 years			\$235,000
Expenditure	Prior Year	FY 2022	FY 2023	FY 2024	FY 2025	FY 2026	FY 2027	FY 2028	FY 2029	FY 2030	FY 2031	10 Yr. Total
Total	\$0	\$110,000	\$0	\$0	\$0	\$0	\$0	\$0	\$0	\$0	\$0	\$110,000
Financing												
AlexRenew	\$0	\$56,100	\$0	\$0	\$0	\$0	\$0	\$0	\$0	\$0	\$0	\$56,100
Fairfax	\$0	\$53,900	\$0	\$0	\$0	\$0	\$0	\$0	\$0	\$0	\$0	\$53,900
VRLF	\$0	\$0	\$0	\$0	\$0	\$0	\$0	\$0	\$0	\$0	\$0	\$0
Grant	\$0	\$0	\$0	\$0	\$0	\$0	\$0	\$0	\$0	\$0	\$0	\$0
Line of Credit	\$0	\$0	\$0	\$0	\$0	\$0	\$0	\$0	\$0	\$0	\$0	\$0

- This project will update the lobby and enhance the visitor experience
- The project includes a changing display in Environmental Center front lobby to reflect the water system in Alexandria, adding RiverRenew elements to multiple display areas, and creating a setup to display TBM footage in the lobby.
- Additional modifications beings incorporated from original plans to accommodate COVID-19 protocols

	Benefits		Strategic Outcome Area
•	Update displays to reflect the RiverRenew elements, enhancing community understanding of the program and AlexRenew's expanded role Updated displays encourages return visitors	•	Public Engagement & Trust
	Key Milestones for FY22		Impact on Operations or Community
•	Add TBM signage and model to house display Add tunnel as addition to pipes in PYP area Create two TBM soft sculptures Add a video setup to display TBM footage in the lobby	•	Will require coordination with RiverRenew on installation, maintenance and output of camera system.

External or Internal Adopted Plan or Recommendation	Changes from Prior Year CIP					
• N/A	<ul> <li>Compressed phases into one phase.</li> <li>Change in project timing</li> </ul>					

## **HMI Upgrade**

Managing Department and Champion				roject Locatio	ation Program and Project Category			Estimated Useful Life			Lifetime Budget	
Engineering Felicia Glapion						WRRF Impr	ovements					
			WRRF			☐ Alexandı	☐ Alexandria Only			10 years		\$4,017,193
Expenditure	Prior Year	FY 2022	FY 2023	FY 2024	FY 2025	FY 2026	FY 2027	FY 2028	FY 2029	FY 2030	FY 2031	10 Yr. Total
Total	\$1,730,000	\$1,336,425	\$0	\$0	\$0	\$0	\$0	\$0	\$0	\$0	\$0	1,336,425
Financing												
AlexRenew	\$692,000	\$534,570	\$0	\$0	\$0	\$0	\$0	\$0	\$0	\$0	\$0	\$534,570
Fairfax	\$1,038,000	\$801,855	\$0	\$0	\$0	\$0	\$0	\$0	\$0	\$0	\$0	\$801,855
VRLF	\$0	\$0	\$0	\$0	\$0	\$0	\$0	\$0	\$0	\$0	\$0	\$0
Grant	\$0	\$0	\$0	\$0	\$0	\$0	\$0	\$0	\$0	\$0	\$0	\$0
Line of Credit	\$0	\$0	\$0	\$0	\$0	\$0	\$0	\$0	\$0	\$0	\$0	\$0

- Project Purpose: To replace WinCC with Factory Talk View SE.
- Background: This is a 5-phase project to replace WinCC with Factory Talk View SE. Screens will be updated to new standards. PLC code will be rewritten to reference the new standards. Phases 1-3 are complete. Phases 4 and 5 are in progress and include detailed design/HMI Dev/PLC Programing (Phase 4) and final rollout, testing and completion (Phase 5). Project is in progress and has been impacted by the COVID-19 pandemic.

Benefits	Strategic Outcome Area					
Reduces the number of screens to provide concise graphical information						
Reduces the number of ghost alarms						
Eliminates stability issues inherent to WinCC	Adaptive Culture					
Develops a scalable control system to meet future demands	Adaptive Culture					
Improves fault tolerance						
Develops HMI and PLC standards						
Key Milestones for FY 22	Impact on Operations or Community					
	Impact on Operations or Community  Increased operational efficiencies through improved user experience					
Key Milestones for FY 22      Complete project	· · · ·					
	Increased operational efficiencies through improved user experience					

# **Holland Lane Realignment**

Managing Department and Champion			Project Location			Program and Project Category			Estimated Useful Life			Lifetime Budget
						Non-Process F	acilities					
Engineering			Holland Lane			☐ Alexandria Only			N/A			\$300,000
Expenditure	Prior Year	FY 2022	FY 2023	FY 2024	FY 2025	FY 2026	FY 2027	FY 2028	FY 2029	FY 2030	FY 2031	10 Yr. Total
Total	\$0	\$0	\$0	\$0	\$0	\$300,000	\$0	\$0	\$0	\$0	\$0	\$300,000
Financing												
AlexRenew	\$0	\$0	\$0	\$0	\$0	\$120,000	\$0	\$0	\$0	\$0	\$0	\$120,000
Fairfax	\$0	\$0	\$0	\$0	\$0	\$180,000	\$0	\$0	\$0	\$0	\$0	\$180,000
VRLF	\$0	\$0	\$0	\$0	\$0	\$0	\$0	\$0	\$0	\$0	\$0	\$0
Grant	\$0	\$0	\$0	\$0	\$0	\$0	\$0	\$0	\$0	\$0	\$0	\$0
Line of Credit	\$0	\$0	\$0	\$0	\$0	\$0	\$0	\$0	\$0	\$0	\$0	\$0

### **Project Description and Justification**

• Per developer agreement, this project accounts for the AlexRenew share for the realignment of Holland Lane.

Benefits	Strategic Outcome Area						
• N/A	Effective Financial Stewardship						
Key Milestones for FY 22	Impact on Operations or Community						
• N/A	This project will disrupt activities on Holland Lane.						
External or Internal Adopted Plan or Recommendation	Changes from Prior Year CIP						
• N/A	• None						

## **IRR: Campus Wide Projects (Joint Use)**

Managing Department and Champion			Project Location			Program and Project Category			Estimated Useful Life			Lifetime Budget
Operations and Maintenance Paul Lamphier  WRRF				Improve., Rehab., Replacement  ☐ Alexandria Only  ☑ Joint Use			4 years for odor media 6 years for cranes 10 years for vehicles 10 years for NMF media 15 year for odor scrubber and piping			\$3,046,824		
Expenditure	Prior Year	FY 2022	FY 2023	FY 2024	FY 2025	FY 2026	FY 2027	FY 2028	FY 2029	FY 2030	FY 2031	10 Yr. Total
Total	\$500,600	\$315,600	\$318,756	\$321,944	\$325,163	\$628,415	\$281,699	\$284,516	\$287,361	\$290,235	\$293,137	\$3,046,824
Financing												
AlexRenew	\$200,240	\$126,240	\$127,502	\$128,777	\$130,065	\$131,366	\$112,680	\$113,806	\$114,944	\$116,094	\$117,255	\$1,218,730
Fairfax	\$300,360	\$300,360	\$189,360	\$191,254	\$193,166	\$195,098	\$169,019	\$170,709	\$172,417	\$174,141	\$175,882	\$1,828,094
VRLF	\$0	\$0	\$0	\$0	\$0	\$0	\$0	\$0	\$0	\$0	\$0	\$0
Grant	\$0	\$0	\$0	\$0	\$0	\$0	\$0	\$0	\$0	\$0	\$0	\$0
Line of Credit	\$0	\$0	\$0	\$0	\$0	\$0	\$0	\$0	\$0	\$0	\$0	\$0

### **Project Description and Justification**

• This subprogram covers all improvement, rehabilitation and replacement projects associated with non-process facilities work at the WRRF. This includes, but is not limited to roof, concrete, HVAC, reclaimed water system, vehicles, and odor control repairs/replacement. This subprogram also includes the AlexRenew website.

	Benefits	Strategic Outcome Area
•	Full optimization of the Methane Gas supply generation using the	
	Absorption Chillers	
•	Increased brand recognition	
•	Increased brand recognition.	
•	Maintain AlexRenew's odor quality control	
•	Maintain reliability and effectiveness of the steam, chiller, odor control,	
	plant air, and HVAC systems	
•	Maintain the availability and integrity of the cranes and buildings	Operational Excellence
•	More efficient and reliable vehicles for employee transportation	Sperational Excellence
•	Reduce carbon emissions	
•	Reduce citizen and city official complaints about website.	
•	Use of reclaimed water allows for AlexRenew to reduce its water usage	

IRR: Campus W	IRR: Campus Wide Projects (continued)								
Key Milestones for FY 22	Impact on Operations or Community								
<ul> <li>Accept delivery of new vehicle</li> <li>Complete plant air system, chiller, HVAC system and crane repairs</li> <li>Complete rebuilt/replace of one (1) Odor Scrubber</li> <li>Complete review of valve exercising program</li> <li>Complete roof and drain replacements</li> <li>Pass boiler inspection Complete Plant Air System repairs</li> <li>Replace front entry doors with a more reliable system for staff and public use</li> <li>Start of reclaimed water system testing</li> </ul>	<ul> <li>Environmental Air Quality Control</li> <li>Increase availability of reclaimed water.</li> <li>Increase equipment availability for process and high flow events</li> <li>Increase equipment reliability for future RiverRenew Project</li> <li>Lessen the carbon footprint</li> <li>Maintain proper air change in Class I DIV II environments</li> <li>Maintain roof integrity to prevent equipment damage.</li> <li>Maintain safety for crane operators</li> <li>Maintain the esthetic of the plant to blend in the surrounding community</li> </ul>								
External or Internal Adopted Plan or Recommendation	Changes from Prior Year CIP								
<ul> <li>SOP-X-NMF Odor Control System Carbon Replacement (by CH2M 12/30/15)</li> <li>Website Reinvention Business Case (12/19/17)</li> <li>GHD Site Visit report from 06/14/2018</li> </ul>	Updated to reflect rehabilitation timing changes.								

# IRR: Collection System Projects (Joint Use)

Managing Department and Champion			Project Location			Program and Project Category			Estimated Useful Life			Lifetime Budget
						Improve., R	ehab., Replac	ement				
Operations & Maintenance			Pumping Stations			☐ Alexandria Only			4 years for pumps			\$90,903
Expenditure	Prior Year	FY 2022	FY 2023	FY 2024	FY 2025	FY 2026	FY 2027	FY 2028	FY 2029	FY 2030	FY 2031	10 Yr. Total
Total	\$0	\$15,000	\$15,150	\$0	\$0	\$15,302	\$15,000	\$0	\$0	\$15,150	\$15,302	\$90,903
Financing												
AlexRenew	\$0	\$6,000	\$6,060	\$0	\$0	\$6,121	\$6,000	\$0	\$0	\$6,060	\$6,121	\$36,361
Fairfax	\$0	\$9,000	\$9,090	\$0	\$0	\$9,181	\$9,000	\$0	\$0	\$9,090	\$9,181	\$54,542
VRLF	\$0	\$0	\$0	\$0	\$0	\$0	\$0	\$0	\$0	\$0	\$0	\$0
Grant	\$0	\$0	\$0	\$0	\$0	\$0	\$0	\$0	\$0	\$0	\$0	\$0
Line of Credit	\$0	\$0	\$0	\$0	\$0	\$0	\$0	\$0	\$0	\$0	\$0	\$0

### **Project Description and Justification**

 This subprogram covers all improvement, rehabilitation and replacement projects associated with the pump stations, service chambers, and outfalls that are funded by AlexRenew and Fairfax.

Benefits	Strategic Outcome Area					
<ul> <li>Full redundancy and reliability of pumping stations</li> <li>Maintain the buildings integrity.</li> <li>Secure equipment from water damage</li> </ul>	Operational Excellence					
Key Milestones for FY 22	Impact on Operations or Community					
• N/A	<ul> <li>Increase equipment availability to process</li> <li>Maintain roof integrity to prevent equipment damage</li> <li>Maintain the esthetic of the plant to blend in the surrounding community</li> </ul>					
External or Internal Adopted Plan or Recommendation	Changes from Prior Year CIP					
• N/A	Addition of FY 30 funding					

## **IRR: Campus Digital Signage**

Managing Department and Champion			Project Location			Project Category			Estimated Useful Life				Lifetime Budget
Communications						Non-Process							
			WRRF and EC			☐ Alexandria Only			5 years				\$280,000
Expenditure	Prior Year	FY 2022	FY 2023	FY 2024	FY 2025	FY 2026	FY 2027	FY 20	28	FY 2029	FY 2030	FY 2031	10 Yr. Total
Total	\$140,000	\$0	\$0	\$0	\$0	\$140,000	\$0	\$0	)	\$0	\$0		\$140,000
Financing													
AlexRenew	\$56,000	\$0	\$0	\$0	\$0	\$56,000	\$ \$		)	\$0	\$0	\$0	\$56,000
Fairfax	\$84,000	\$0	\$0	\$0	\$0	\$84,000	\$0		)	\$0	\$0	\$0	\$84,000
VRLF	\$0	\$0	\$0	\$0	\$0	\$0	\$0	\$0		\$0	\$0	\$0	\$0
Grant	\$0	\$0	\$0	\$0	\$0	\$0	\$0	\$0		\$0	\$0	\$0	\$0
Line of Credit	\$0	\$0	\$0	\$0	\$0	\$0	\$0	\$0	)	\$0	\$0	\$0	\$0

- This project will upgrade the digital signage across campus. This upgrade will enable more comprehensive and informative communications across campus to all staff, in an efficient, simultaneous, and visually appealing manner. It will include the digital signs, software, installation, programming, and training. Annual maintenance will also be required.
- The digital signs have been even more widely utilized since COVID-19 required physical separation of staff

	Benefits	Strategic Outcome Area					
•	<ul> <li>Allows for fast and efficient communications with AlexRenew staff.</li> <li>Staff feedback indicated that the digital signs are the preferred method of communication about news and events across AlexRenew's campus.</li> <li>The upgrade will allow the placement of more signs in high traffic areas. The upgrade will also allow for more dynamic and static content to the used on the signs.</li> </ul>		Adaptive Culture				
	Key Milestones for FY 22		Impact on Operations or Community				
•	Replacement computers ordered in FY2021 to improve secutity		Installation will require minor electrical maintenance team assistance.  Will provide to any with the information to communicate more effectively with each				
	Acquire, program and start up new digital signage network, with an option to add additional signage at the completion of RiverRenew.		Will provide team with the information to communicate more effectively with each other, and to attend key events.				

# **IRR: Centrate Pre-Treatment Facility Improvements**

Managing Department and Champion			F	roject Locatio	n	Program	rogram and Project Category Estimated Useful Life					Lifetime Budget
Engineering			D. ilai		: : : :	WRRF Impr	ovements					
			Building 69 (CPT Facility) Building L (Basement)			☐ Alexand	ria Only		20 Y	ears for Equip	ment	\$516,000
			Buii	uilig L (Baseli	ient)							
Expenditure	Prior Year	FY 2022	FY 2023	FY 2024	FY 2025	FY 2026	FY 2027	FY 2028	FY 2029	FY 2030	FY 2031	10 Yr. Total
Total	\$185,000	\$258,000	\$0		\$0	\$0	\$0	\$0	\$0	\$0	\$0	\$258,000
Financing												
AlexRenew	\$74,000	\$103,200		\$0	\$0	\$0	\$0	\$0	\$0	\$0	\$0	\$177,200
Fairfax	\$111,000	\$154,800		\$0	\$0	\$0	\$0	\$0	\$0	\$0	\$0	\$265,800
VRLF	\$0	\$0	\$0	\$0	\$0	\$0	\$0	\$0	\$0	\$0	\$0	\$0
Grant	\$0	\$0	\$0	\$0	\$0	\$0	\$0	\$0	\$0	\$0	\$0	\$0
Line of Credit	\$0	\$0	\$0	\$0	\$0	\$0	\$0	\$0	\$0	\$0	\$0	\$0

- The centrate pre-treatment facility uses the DEMON™ process to reduce the nitrogen content of the dewatering centrate prior to return to the BRBs. The facility was placed into operation in 2015 and operates well but requires capital improvements for improved performance. Improvements include replacing the existing cyclone feed pumps which are prone to frequent clogging and implementing some modifications to the centrate transfer piping to divert poor quality centrate to gravity thickener 5 or the blended sludge tank.
- The project is proposed to be procured through a Design-Bid-Build method with AlexRenew using one of their on-call contractors. Some of the work will be done by the blower vendor (Neuros) on their equipment.

Benefits	Strategic Outcome Area					
<ul> <li>Increase reliability of the system.</li> <li>Reduce downtime and maintenance needed on the pumps and process upsets caused by poor quality centrate.</li> </ul>	Operational Excellence					

	IRR: Centrate Pre-Treatment Facility Improvements (continued)										
	Key Milestones for FY 22	Impact on Operations or Community									
•	Perform study on type of pumps to use for replacement Develop engineering concept for piping modifications for centrate diversion	<ul> <li>Improving capture of dirty centrate away from the CPT system would reduce the amount of manual cleaning that has to be performed on the strainers and the pum by plant personnel.</li> <li>Automating the blower operation would reduce/eliminate the need for manual cycling/exercising of the blowers and improve air flow control and process performance.</li> <li>Operations and maintenance personnel should be engaged in identifying possible solutions and selecting alternatives to be implemented.</li> </ul>									
	External or Internal Adopted Plan or Recommendation		Changes from Prior Year CIP								
•	Centrate Pre-Treatment Recycle Pumps Performance Deterioration TM (CH2M, May 2016) Summary of Centrate Pre-Treatment Blower Failure Investigation, Evaluation and Recommendations TM (CH2M, February 2017) Email correspondence from Grace Richardson/AlexRenew on July 5, 2017 providing direction on how to proceed.	•	Pump replacement and centrate piping modifications were moved to FY 2021.								

# **IRR: Information Technology Projects**

	g Departmen Champion	t and	P	roject Locatio	n	Program	and Project	Category	Estim	Lifetime Budget		
Information Technology and River Renew (Business Owner)			Main	and West Ca	mpus	Improve., Re  ☐ Alexand  ☐ Joint Use	•	ement	10 years Netwo	\$13,868,937		
Expenditure	Prior Year	FY 2022	FY 2023	FY 2024	FY 2025	FY 2026	FY 2027	FY 2028	FY 2029	FY 2030	FY 2031	10 Yr. Total
Total	\$600,000	\$1,350,000	\$1,363,500	\$1,377,135	\$1,390,906	\$1,404,815	\$1,368,864	\$1,382,552	\$1,396,378	\$1,410,342	\$1,424,445	\$13,868,937
Financing												
AlexRenew	\$240,000	\$540,000	\$545,000	\$550,854	\$556,363	\$561,926	\$547,545	\$553,021	\$558,551	\$564,137	\$569,778	\$5,547,575
Fairfax	\$360,000	\$810,000	\$818,000	\$826,281	\$834,544	\$842,889	\$821,318	\$829,531	\$837,827	\$846,205	\$854,667	\$8,321,362
VRLF	\$0	\$0	\$0	\$0	\$0	\$0	\$0	\$0	\$0	\$0	\$0	\$0
Grant	\$0	\$0	\$0	\$0	\$0	\$0	\$0	\$0	\$0	\$0	\$0	\$0
Line of Credit	\$0	\$0	\$0	\$0	\$0	\$0	\$0	\$0	\$0	\$0	\$0	\$0

## **Project Description and Justification**

This project category includes all IT related IRR needs including the Campus-Wide FOB Network Planning and Installation project.

	Benefits		Strategic Outcome Area
•	This will increase the available speed.		
•	Increase scalability of system to account for an increase in the number of smart devices being used		
•	24/7 near real time security monitoring and incident response.		
•	Ensure and improve compliance with federal, state and local regulatory recordkeeping directives,		
•	Establish a classification scheme that facilitates the capture, storage and speedy retrieval of records by staff when needed to conduct day-to-day business activities, preserve historically and culturally important records as well as provide support in litigation,	•	Adaptive Culture
•	Prevention of technological obsolesces		
•	Reduce physical storage space and staff resources required to maintain current paper records, and		
•	Support continued and on-going awareness of staff recordkeeping responsibilities through the use of training.		
•	Up to date security patching for critical assets.		
•	And upgrading the emergency notification systems.		
•	Vulnerability management and monitoring of network and hosts.		

IRR: Information Tec	chnology Projects (continued)
Key Milestones for FY 22	Impact on Operations or Community
<ul> <li>Development of detailed roadmap and roll out plan</li> <li>Pilot of VDI solution.</li> <li>Security Event Monitoring and Incident Response</li> </ul>	<ul> <li>Completion of the project will require some outages.</li> <li>A follow-on project will be needed to place all current devices on the new system</li> <li>Data is more secure</li> <li>Decreased bandwidth requirements.</li> <li>Information access is better controlled and managed</li> <li>Operational, reputational, and legal risks are managed.</li> <li>Provides secure, available, and accurate systems and data</li> <li>Reduced hardware costs</li> <li>Regulatory Compliance</li> <li>Results in operational efficiencies</li> </ul>
External or Internal Adopted Plan or Recommendation	Changes from Prior Year CIP
<ul> <li>Cybersecurity Assessment completed by AchillesShield, including assessment of vulnerabilities and hacker exploitation; and a physical security assessment.</li> <li>Electronic Records Management (ERM) As-Is Observation Report Contract: 14-016 Task Order 2015-1</li> </ul>	<ul> <li>Additions to program</li> <li>Change in timing</li> <li>Reduction in outyear costs due to new planning</li> </ul>

# IRR: Preliminary/Primary Infrastructure

Managing De	partment and	Champion	F	roject Locatio	on	Program and Project Category Estimated Useful Life					Life	Lifetime Budget
Operations and Maintenance Paul Lamphier				WRRF		Improve., Rehab., Replacement  ☐ Alexandria Only  ☑ Joint Use			6 Years for raw sewage pump Yearly for probes and instruments 10 years for >100 Hp Motors 10 years for Large VFDs			\$1,743,333
Expenditure	Prior Year	FY 2022	FY 2023	FY 2024	FY 2025	FY 2026	FY 2027	FY 2028	FY 2029	FY 2030	FY 2031	10 Yr. Total
Total	\$343,333	\$80,000	\$80,800	\$81,608	\$82.424	\$83,248	\$34,081	\$34,422	\$34,766	\$35,113	\$35,465	\$581,927
Financing												
AlexRenew	\$137,333	\$32,000	\$32,320	\$32,643	\$32,970	\$32,299	\$32,000	\$13,632	\$13,769	\$14,045	\$14,186	\$232,771
Fairfax	\$206,000	\$48,000	\$48,480	\$48,965	\$49,454	\$48,000	\$49,949	\$20,448	\$20,653	\$21,068	\$21,279	\$349,156
VRLF	\$0	\$0	\$0	\$0	\$0	\$0	\$0	\$0	\$0	\$0	\$0	\$0
Grant	\$0	\$0	\$0	\$0	\$0	\$0	\$0	\$0	\$0	\$0	\$0	\$0
Line of Credit	\$0	\$0	\$0	\$0	\$0	\$0	\$0	\$0	\$0	\$0	\$0	\$0

## **Project Description and Justification**

• This subprogram covers all improvement, rehabilitation and replacement projects associated with liquid unit processes in preliminary and primary facilities. This includes, but is not limited to VFDs, settling tanks, probes, motors, pumps and instrumentation.

but is not limited to VFDs, settling tanks, probes, motors, pumps and instrum	nentation.
Benefits	Strategic Outcome Area
<ul> <li>Reliability of the preliminary/primary infrastructure</li> <li>Improve accuracy on flow, level, pressure, etc.</li> <li>Improved and advanced automation</li> </ul>	Operational Excellence
Key Milestones for FY 22	Impact on Operations or Community
<ul> <li>Upgrade VFDs</li> <li>Complete replacement or repair of process instruments</li> <li>Complete rebuilt or replacement of a Raw Sewage Pump</li> <li>Replacement of motors with &gt;100 Hp</li> <li>Rehabilitation of primary settling tank system.</li> </ul>	Decreases future O&M costs     Reduces risk     Increase equipment availability to process
External or Internal Adopted Plan or Recommendation	Changes from Prior Year CIP

# **IRR: Secondary Infrastructure**

Managing Department and Champion			P	roject Locatio	on	Program	and Project	Category	Estin	Lifetime Budget		
•	ns and Mainte aul Lamphier	s and Maintenance WRRF				Improve., Rehab., Replacement  ☐ Alexandria Only  ☑ Joint Use			12 years for BRB actuators 5 years for large BRB mixers 10 years for small BRB mixers 5 years for RAS pumps 10 years for VFDs 15 years for NMF actuators 6 years for BRB mix liquor pumps			\$6,119,333
Expenditure	Prior Year	FY 2022	FY 2023	FY 2024	FY 2025	FY 2026	FY 2027	FY 2028	FY 2029	FY 2030	FY 2031	10 Yr. Total
Total	\$1,156,333	\$1,638,000	\$1,654,380	\$1,670,924	\$1,687,633	\$1,704,509	\$1,671,554	\$1,688,270	\$1,705,153	\$1,722,204	\$1,739,426	\$16,882,054
Financing		İ										
AlexRenew	\$462,533	\$655,200	\$661,752	\$668,370	\$675,053	\$681,804	\$668,622	\$675,308	\$682,061	\$688,882	\$695,771	\$6,752,822
Fairfax	\$693,800	\$982,800	\$992,628	\$1,002,554	\$1,012,580	\$1,022,706	\$1,002,933	\$1,012,962	\$1,023,092	\$1,033,323	\$1,043,656	\$10,129,232
VRLF	\$0	\$0	\$0	\$0	\$0	\$0	\$0	\$0	\$0	\$0	\$0	\$0
Grant	\$0	\$0	\$0	\$0	\$0	\$0	\$0	\$0	\$0	\$0	\$0	\$0
Line of Credit	\$0	\$0	\$0	\$0	\$0	\$0	\$0	\$0	\$0	\$0	\$0	\$0

#### **Project Description and Justification**

• This subprogram covers all improvement, rehabilitation and replacement projects associated with liquid unit processes in secondary facilities. This includes, but is not limited to, BRB AUMA actuators, NMF actuators, BRB mixers, VFDs, probes, motors, pumps and instrumentation repair and replacement; and additional air flow monitoring in SST Influent Channel.

	Benefits		Strategic Outcome Area			
•	Improve accuracy on flow, level, pressure, etc. Reliable diversion and transfer of flow using NMF Reliability and efficiency of the secondary infrastructure	•	Operational Excellence			
	Key Milestones for FY 22		Impact on Operations or Community			
	,		,			
•	Complete rebuilt or replacement of 4 BRB Mixers					
•	Complete rebuilt or replacement of 6 Mixed Liquor Pumps					
•	Complete replacement of all actuators for one (1) BRB Tank		Increase equipment availability to process			
•	Complete replacement or repair of process instruments		, ,			
•	Delivery of new NMF actuators	•	Increase equipment availability for high flow events			
•	NMF Actuators installed, tested and online					
•	Replace 6 of the 12 RAS pumps					
•	Robicon VFDs replaced					

# IRR: Secondary Infrastructure (continued) External or Internal Adopted Plan or Recommendation Changes from Prior Year CIP Risk Review of Processes and Assets, Risk Review Assessment (BOA WA2-2019-3, Task 4) Change in funding to meet new replacement/rehabilitation schedule

## **IRR: Solids Infrastructure**

Managing De	partment and	Champion	F	roject Locatio	n	Program and Project Category Estimated Useful Life					Life	Lifetime Budget
Operations and Maintenance Paul Lamphier				WRRF		Improve., Rehab., Replacement  ☐ Alexandria Only  ☑ Joint Use			Yearly for probes 2 years for screen presses 12 years for heat exchanger actuators 10 years for >100 hp motors			\$16,855,898
Expenditure	Prior Year	FY 2022	FY 2023	FY 2024	FY 2025	FY 2026	FY 2027	FY 2028	FY 2029	FY 2030	FY 2031	10 Yr. Total
Total	\$1,740,500	\$1,635,500	\$1,651,855	\$1,668,374	\$1,685,057	\$1,701,908	\$1,668,927	\$1,685,616	\$1,702,472	\$1,719,497	\$1,736,692	\$16,855,898
Financing												
AlexRenew	\$696,200	\$654,200	\$660,742	\$667,349	\$674,023	\$680,763	\$677,571	\$674,246	\$680,989	\$687,799	\$694,677	\$6,742,359
Fairfax	\$1,044,300	\$981,300	\$991,113	\$1,001,024	\$1,001,034	\$1,021,145	\$1,001,356	\$1,001,370	\$1,021,483	\$1,031,698	\$694,677	\$6,401,400
VRLF	\$0	\$0	\$0	\$0	\$0	\$0	\$0	\$0	\$0	\$0	\$0	\$0
Grant	\$0	\$0	\$0	\$0	\$0	\$0	\$0	\$0	\$0	\$0	\$0	\$0
Line of Credit	\$0	\$0	\$0	\$0	\$0	\$0	\$0	\$0	\$0	\$0	\$0	\$0

## **Project Description and Justification**

• This subprogram covers all improvement, rehabilitation and replacement projects associated with the solids processing flow train. This includes, but is not limited to, digestors, actuators, motors, screen presses, pumps, probes and instrumentation

	Benefits		Strategic Outcome Area
•	Full redundancy and reliability of the solids processing equipment		
•	Maintain AlexRenew Bio-solids Class A output		
•	Extended equipment life associated with polymer feed		
•	Maintain consistent solids percentage		
•	Full optimization of the Methane Gas supply generation	•	Financial Stewardship
•	Reduce Carbon Emissions		
•	Reduced pump maintenance due to excessive ragging		
•	Reduced pump and pipe maintenance due to excessive ragging		

	IRR: Solids Inf	frastructure (continued)
	Key Milestones for FY 22	Impact on Operations or Community
•	2 Polymer Feed Pumps installed, tested and online 8-10 VFDs installed, tested and online Complete 1 screen press replacement Complete rebuild of one (1) TCEN Complete rebuild of one (1) DCEN Complete rehab of one (1) digester tank Complete replacement of all actuators for one (1) Pre-Past Heat Exchanger Delivery of 4 new and rebuilt Seepex Pumps Complete rebuilt of two 30HP Explosion Proof Heat Exchangers motor Complete rehab of one (1) Thickening Tank Complete replacement of one (1) Centrate Recycle pump Complete initial investigatory testing to confirm if fecal regrowth is occurring in AlexRenew biosolids. Complete replacement or repair of process instruments	<ul> <li>Increase equipment availability for high flow events</li> <li>Increase equipment availability for solids process</li> <li>Increase equipment reliability for future RiverRenew Project</li> <li>Requires DMR reporting at sample point of compliance and evaluating process equipment to ensure no negative impacts to process or equipment from Pre-Pas temperatures.</li> </ul>
	External or Internal Adopted Plan or Recommendation	Changes from Prior Year CIP
•	Biosolids testing/sampling action plan approved October 2019 Risk Review of Processes and Assets, Risk Review Assessment (BOA WA2- 2019-3, Task 4)	Change in rehabilitation/replacement timing

# **IRR: Tertiary Infrastructure**

Managing De	partment and	Champion	Project Location			Program	and Project	Category	Estin	Lifetime Budget		
•	ns and Mainter aul Lamphier	nance	WRRF			Improve., Rehab., Replacement  ☐ Alexandria Only  ☑ Joint Use			6 years Ye 10 years 10 years	\$4,525,333		
Expenditure	Prior Year	FY 2022	FY 2023	FY 2024	FY 2025	FY 2026	FY 2027	FY 2028	FY 2029	FY 2030	FY 2031	10 Yr. Total
Total	\$890,333	\$358,000	\$361,580	\$365,196	\$368,848	\$372,536	\$326,262	\$329,524	\$332,819	\$336,148	\$339,509	\$3,490,422
Financing												
AlexRenew	\$356,133	\$143,200	\$144,632	\$146,078	\$147,539	\$149,014	\$130,505	\$131,810	\$133,128	\$134,459	\$135,804	\$1,396,169
Fairfax	\$534,200	\$214,800	\$216,948	\$219,117	\$221,309	\$223,522	\$195,757	\$197,715	\$199,962	\$201,689	\$203,705	\$2,094,253
VRLF	\$0	\$0	\$0	\$0	\$0	\$0	\$0	\$0	\$0	\$0	\$0	\$0
Grant	\$0	\$0	\$0	\$0	\$0	\$0	\$0	\$0	\$0	\$0	\$0	\$0
Line of Credit	e of Credit \$0 \$0			\$0 \$0 \$0			\$0 \$0 \$0			\$0 \$0 \$0		

#### **Project Description and Justification**

• This subprogram covers all improvement, rehabilitation and replacement projects associated with liquid unit processes in tertiary and disinfection treatment facilities. This includes, but is not limited to, UV system parts, instruments, probes, motors, pumps, VFDs replacements.

	Benefits		Strategic Outcome Area
•	Redundancy and reliability of the tertiary and disinfection systems		
•	Improve accuracy on flow, level, pressure, etc.	•	Operational Excellence
•	Improved and advanced automation		
	Key Milestones for FY 22		Impact on Operations or Community

Building G/3: Install TST Solids Meters
 Building G/3: Pilot Program for New Solids Meters

- Building G/3: Pilot Program for New Solids Weters
- Complete rebuilt or replacement of an Intermediate Pump
- Complete rebuilt or replacement of equipment for a Tertiary Tank
- Complete rebuilt or replacement one (1) Wash Water Pump
- Installation, and testing of Robicon VFD replacements
- Replace of motors with >100 Hp
- Replacement or repair of process instruments
- UV System Parts installed, tested and online

- Increase equipment availability to process
- Increase equipment reliability for future high flow events

# External or Internal Adopted Plan or Recommendation Changes from Prior Year CIP

 Risk Review of Processes and Assets, Risk Review Assessment (BOA WA2-2019-3, Task 4)

• Change in rehabilitation/replacement timing

## **IRR: Tertiary Treatment Improvements**

Managing De	epartment and	Champion	Project Location			Program	Program and Project Category			Estimated Useful Life			
						WF	RF Improvem	nents					
	Engineering		Building G/3			☐ Alexand	☐ Alexandria Only			N/A			
Expenditure	Prior Year	FY 2022	FY 2023	FY 2024	FY 2025	FY 2026	FY 2027	FY 2028	FY 2029	FY 2030	FY 2031	10 Yr. Total	
Total	\$72,000	\$17,000		\$0	\$0	\$0	\$0	\$0	\$0	\$0	\$0	\$17,000	
Financing													
AlexRenew	\$28,800	\$6,800		\$0	\$0	\$0	\$0	\$0	\$0	\$0	\$0	\$6,800	
Fairfax	\$43,200	\$10,200		\$0	\$0	\$0	\$0	\$0	\$0	\$0	\$0	\$10,200	
VRLF	\$0	\$0	\$0	\$0	\$0	\$0	\$0	\$0	\$0	\$0	\$0	\$0	
Grant	Grant \$0 \$0 \$0 \$0				\$0	\$0	\$0	\$0	\$0	\$0	\$0		
Line of Credit	\$0	\$0	\$0	\$0	\$0	\$0	\$0	\$0	\$0	\$0	\$0	\$0	

- <u>Building G/3: Automate TST Flow Control:</u> Typical flow through each tertiary settling tank (TST) is 5 to 10 MGD, which is significantly below the design criteria of 18 MGD. Low-flow operation of the TSTs allows for a slow build-up of material on the settling plates that is flushed out during high flows or wet weather events. Intermittent operation at higher flow rates of one or two TSTs will mitigate the impact of the solids flush compared to when the flow rates to all TSTs suddenly increase, such as during wet weather. Furthermore, regular high-flow operation allows more TSTs to be offline, which would support the routine deep cleaning schedule. The project will update SCADA programming to automate the influent flow control valves and the flow split between the TSTs.
- <u>Building G/3: Upgrade System for Sludge Recirculation:</u> Sludge recirculation is a recognized industry practice to improve tertiary settling tank (TST) operations and reduce alum dosing. AlexRenew previously used the sludge recirculation system regularly but discontinued the practice since significant operator time was required to operate the manual valves. This project will motorize and automate 24 valves to simplify the sludge recirculation system for regular use in TST operations. It assumes 2 valves for each of the 12 pumps (i.e. 24 valves total) would be automated; the automated valves would be used to direct sludge to recirculation or wasting.
- <u>Building G/3: Assess Filter Underdrain:</u> The tertiary treatment filtration system includes 22 mono-media, gravity filters. The condition of the underdrains cannot be directly assessed or observed without hiring a specialty contractor to remove the media. As part of the Filter & TST Risk Assessment (2019), O&M personnel were advised to monitor surface boils since the boils can indicate damaged air headers or underdrains. If filter performance is affected or boils significantly worsen, the project will include hiring a specialty contractor to remove the media in one of the filters, inspect the underdrains and air headers, and develop a condition report that could be used to estimate the required repairs for the system. If the existing filter media is of good quality, recommendation may include re-balancing media between the filters (using existing media) while this equipment is on-site.

	IRR: Tertiary Treatmo	ent	Improvements (continued)						
	Benefits		Strategic Outcome Area						
•	Intermittent high-flow operation will reduce large solids flushes during wet weather events and will allow more TSTs to be offline for routine deep cleaning.								
•	Automating the system for high-flow operation will provide improve wet weather operations and facilitate O&M activities.								
•	Upgrading existing equipment to reduce Operator effort required and improve usability.	•	Operational Excellence						
•	Sludge recirculation will decrease chemical spending (i.e. alum) and improve final effluent quality.								
•	Assessment of equipment condition and remaining life will be used to maintain filter system and increase equipment lifetime and performance.								
	Key Milestones for FY22	Impact on Operations or Community							
•	TBD	•	Improves wet weather operations. Assists regular maintenance activities. Improve ease of operation; reduced O&M costs; and better final effluent quality Assessment will be used for operational improvements that will improve solids removal and plant performance.						
	External or Internal Adopted Plan or Recommendation		Changes from Prior Year CIP						
•	Risk Review of Processes and Assets, Risk Review Assessment (BOA WA2-2019-3, Task 4), Pending, draft final submitted in September 2019. Filters and Tertiary Settling Tanks Engineering Evaluation Report (BOA WA2-2019-3), Pending, draft final submitted in September 2019.	•	New project						

# **IRR: WRRF Fire Alarm Upgrade**

Managing De	partment and	Champion	Project Location			Program	n and Project	Category	Esti	Lifetime Budget			
	Safety Alex Rigby		WRRF			☐ Alexand	Non-Process Facilities Program  ☐ Alexandria Only  ☑ Joint Use			15 Years			
Expenditure	Prior Year	FY 2022	FY 2023	FY 2024	FY 2025	FY 2026	FY 2027	FY 2028	FY 2029	FY 2030	FY 2031	10 Yr. Total	
Total	\$250,0000	\$0	\$0	\$0	\$0	\$300,000	\$1,000,000	\$0	\$0	\$0	\$0	\$1,300,000	
Financing													
AlexRenew	\$100,000	\$0	\$0	\$0	\$0	\$120,000	\$400,000	\$0	\$0	\$0	\$0	\$520,000	
Fairfax	\$150,000	\$0	\$0	\$0	\$0	\$180,000	\$600,000	\$0	\$0	\$0	\$0	\$780,000	
VRLF	\$0	\$0	\$0	\$0	\$0	\$0	\$0	\$0	\$0	\$0	\$0	\$0	
Grant	\$0	\$0	\$0	\$0	\$0	\$0	\$0	\$0	\$0	\$0	\$0	\$0	
Line of Credit	\$0	\$0	\$0	\$0	\$0	\$0	\$0	\$0	\$0	\$0	\$0	\$0	

## **Project Description and Justification**

• The WRRF Fire Alarm System was scheduled to be upgraded in FY18/19, but those upgrades have been delayed. The panels remain obsolete, and parts availability is becoming more and more difficult to source out for replacement and repairs. AlexRenew has an existing NJPA contract vehicle to use for future work.

Benefits	Strategic Outcome Area					
Full redundancy and reliability of the Campus Fire Alarm System	Adaptive Culture					
Key Milestones for FY 22	Impact on Operations or Community					
Complete upgrade of the Campus Fire Alarm System	Increase employee safety within the campus buildings and grounds					
External or Internal Adopted Plan or Recommendation	Changes from Prior Year CIP					
Johnson Controls' Memo on existing panels being obsolete.	Delays in timing of replacements of panels based on previous years' priorities.					

# **Main Campus Galleries Improvements**

Managing De	partment and	Champion	Project Location			Progran	Program and Project Category			Estimated Useful Life			
						WRRF	mprovement	Program					
Engineering TBD			WRRF			☐ Alexand	☐ Alexandria Only			TBD			
Expenditure	Prior Year	FY 2022	FY 2023	FY 2024	FY 2025	FY 2026	FY 2027	FY 2028	FY 2029	FY 2030	FY 2031	10 Yr. Total	
Total	\$0	\$0	\$0	\$0	\$500,000	\$500,000	\$300,000	\$0	\$0	\$0	\$0	\$1,300,000	
Financing													
AlexRenew	\$0	\$0	\$0	\$0	\$200,000	\$200,000	\$120,000	\$0	\$0	\$0	\$0	\$520,000	
Fairfax	\$0	\$0	\$0	\$0	\$300,000	\$300,000	\$180,000	\$0	\$0	\$0	\$0	\$780,000	
VRLF	\$0	\$0	\$0	\$0	\$0	\$0	\$0	\$0	\$0	\$0	\$0	\$0	
Grant	\$0	\$0	\$0	\$0	\$0	\$0	\$0	\$0	\$0	\$0	\$0	\$0	
Line of Credit	\$0	\$0	\$0	\$0	\$0	\$0	\$0	\$0	\$0	\$0	\$0	\$0	

#### **Project Description and Justification**

AlexRenew's walkable gallery system, some of which was constructed as early as the 1950s, houses mechanical and electrical utilities and piping. This project involves rehabilitation tasks recommended after conducting an assessment of the tunnels and utility piping, during the process of creating of a unified and comprehensive map of utilities within the tunnel system.

	Benefits	Strategic Outcome Area
•	This project will help better identify, quantify and maintain existing assets.	Operational Excellence
	Key Milestones for FY 22	Impact on Operations or Community
•	N/A	This project will reduce future maintenance costs and renew existing assets, preventing unforeseen failure
	External or Internal Adopted Plan or Recommendation	Changes from Prior Year CIP
		None

# **Odor Control System Upgrade**

Managing Dep	partment and	Champion	Project Location			Progran	n and Project	Category	Estin	Lifetime Budget		
						WRRF	mprovement	Program				
E	ngineering		WRRF			☐ Alexand	ria Only			TBD		\$2,500,000
Expenditure	Prior Year	FY 2022	FY 2023	FY 2024	FY 2025	FY 2026	FY 2027	FY 2028	FY 2029	FY 2030	FY 2031	10 Yr. Total
Total	\$0	\$0	\$0	\$0	\$500,000	\$0	\$0	\$1,000,000	\$1,000,000	\$0	\$0	\$2,500,000
Financing												
AlexRenew	\$0	\$0	\$0	\$0	\$200,000	\$0	\$0	\$400,000	\$400,000	\$0	\$0	\$1,000,000
Fairfax	\$0	\$0	\$0	\$0	\$300,000	\$0	\$0	\$600,000	\$600,000	\$0	\$0	\$1,500,000
VRLF	\$0	\$0	\$0	\$0	\$0	\$0	\$0	\$0	\$0	\$0	\$0	\$0
Grant	\$0	\$0	\$0	\$0	\$0	\$0	\$0	\$0	\$0	\$0	\$0	\$0
Line of Credit	\$0	\$0	\$0	\$0	\$0	\$0	\$0	\$0	\$0	\$0	\$0	\$0

#### **Project Description and Justification**

- Project Purpose: To assess the odor control system and identify capital improvement needs.
- Background: This project involves the assessment of the odor control system and identification of needs for new capital improvements to ensure AlexRenew is minimizing its effect on current and future neighbors
- Project Components:

Analyze entire system (confirm air loads/ventilation rates)

Update dispersion modeling

Re-balance entre system

Procurement Method: TBD.

Benefits	Strategic Outcome Area
This project will ensure AlexRenew's campus remains a good neighbor by minimizing the likelihood of receiving odor complaints.	Public Engagement and Trust
Key Milestones for FY 22	Impact on Operations or Community
• N/A	This project will ensure AlexRenew's campus remains a good neighbor by minimizing
T IV A	the likelihood of receiving odor complaints.
External or Internal Adopted Plan or Recommendation	the likelihood of receiving odor complaints.  Changes from Prior Year CIP

# **PLC Equipment and Network Upgrade**

Managing De	epartment and	Champion	Project Location			Р	roject Catego	ry	Estir	Lifetime Budget			
•	ns and Mainte Jeff Lindsay	nance	WRRF			☐ Alexandı	WRRF Improvements  ☐ Alexandria Only  ☑ Joint Use			15 years			
Expenditure	Prior Year	FY 2022	FY 2023	FY 2024	FY 2025	FY 2026	FY 2027	FY 2028	FY 2029	FY 2030	FY 2031	10 Yr. Total	
Total	\$718,000	235,308	\$300,000	\$300,000	\$300,000	\$300,000	\$300,000	\$300,000	\$300,000	\$300,000	\$300,000	\$2,935,,308	
Financing		İ											
AlexRenew	\$287,200	\$94,123	\$120,000	\$120,000	\$120,000	\$120,000	\$120,000	\$120,000	\$120,000	\$120,000	\$120,000	\$1,174,123	
Fairfax	\$430,800	\$141,185	\$180,000	\$180,000	\$180,000	\$180,000	\$180,000	\$180,000	\$180,000	\$180,000	\$180,000	\$1,761,185	
VRLF	\$0	\$0	\$0	\$0	\$0	\$0	\$0	\$0	\$0	\$0	\$0	\$0	
Grant	\$0	\$0	\$0	\$0	\$0	\$0	\$0	\$0	\$0	\$0	\$0	\$0	
Line of Credit	\$0	\$0	\$0	\$0	\$0	\$0	\$0	\$0	\$0	\$0	\$0	\$0	

## **Project Description and Justification**

- Project Purpose: To replace legacy Allen Bradley PLCs with modern hardware and associated appurtenances.
- Background: The current Allen Bradley PLC5s are reaching the end of their useful lives and are no longer supported by the manufacture.
- Project Components: PLC hardware and programming

Project is in progress and has been impacted by COVID-19.

	Benefits	Strategic Outcome Area						
•	Installing new PLC hardware will expand processing power while ensuring the control system remains operational and hardware remains supported by the manufacturer.	Effective Financial Stewardship						
	Key Milestones for FY 22	Impact on Operations or Community						
•	Complete project	Will require process outages for each PLC upgrade						
	External or Internal Adopted Plan or Recommendation	Changes from Prior Year CIP						
	SCADA Master Plan		Costs updated to reflect the newest estimates.					

## **Power Distribution Monitors**

Managing De	partment and	Champion	Project Location			Program and Project Category			Estimated Useful Life			Lifetime Budget
I	Engineering TBD			WRRF		WRRF Impr  ☐ Alexand				\$500,000		
100						☑ Joint Use						
Expenditure	Prior Year	FY 2022	FY 2023	FY 2024	FY 2025	FY 2026	FY 2027	FY 2028	FY 2029	FY 2030	FY 2031	10 Yr. Total
Total	\$0	\$0	\$0	\$0	\$50,000	\$100,000	\$100,000	\$0	\$250,000	\$0	\$0	\$500,000
Financing				İ			İ					
AlexRenew	\$0	\$0	\$0	\$0	\$20,000	\$40,000	\$40,000	\$0	\$100,000	\$0	\$0	\$200,000
Fairfax	\$0	\$0	\$0	\$0	\$30,000	\$60,000	\$60,000	\$0	\$150,000	\$0	\$0	\$300,000
VRLF	\$0	\$0	\$0	\$0	\$0	\$0	\$0	\$0	\$0	\$0	\$0	\$0
Grant	\$0	\$0	\$0	\$0	\$0	\$0	\$0	\$0	\$0	\$0	\$0	\$0
Line of Credit	\$0	\$0	\$0	\$0	\$0	\$0	\$0	\$0	\$0	\$0	\$0	\$0

- The current power distribution monitors are obsolete and rely on proprietary communication technology. Replacement of existing power monitors with Ethernet connectivity and network replacement of DH+ with Ethernet will be required. The current system of power consumption monitoring is inadequate in terms of the number of power monitors and its ability to interpret data.
- Power monitor audit will begin in FY 2025 and the results will determine the number and location of additional monitors needed.

Benefits	Strategic Outcome Area					
<ul> <li>Enhance the system so that data interpretation can be used to make operational changes.</li> <li>Enhance understanding of resource consumption</li> </ul>	Operational Excellence					
Key Milestones for FY 22	Impact on Operations or Community					
• N/A	A series of outages will be necessary to transition every device onto the new system.     Identification of cost savings opportunities in terms of power consumption					
External or Internal Adopted Plan or Recommendation	Changes from Prior Year CIP					

# **Preliminary/Primary System Upgrades**

Managing Dep	partment and	Champion	Р	roject Locatio	n	Program	and Project (	Category	Estimated Useful Life			Lifetime Budget
E	Ingineering		Building A Building K Building 22			WRRF Improvements  ☐ Alexandria Only  ☑ Joint Use			20 years for Raw Sewage Pump 20 Years for Coarse Screens 15 Years for Sluice Gates			\$26,580,000
Expenditure	Prior Year	FY 2022	FY 2023	FY 2024	FY 2025	FY 2026	FY 2027	FY 2028	FY 2029	FY 2030	FY 2031	10 Yr. Total
Total	\$1,000,000	\$8,249,270	\$7,415,000	\$3,030,000	\$4,434,000	\$1,802,000	\$0	\$0	\$0	\$0	\$0	\$24,930,270
Financing						İ						
AlexRenew	\$400,000	\$3,299,708	\$2,966,000	\$1,212,000	\$1,773,600	\$720,800	\$0	\$0	\$0	\$0	\$0	\$9,972,108
Fairfax	\$600,000	\$4,949,562	\$4,449,000	\$1,818,000	\$2,660,400	\$1,081,200	\$0	\$0	\$0	\$0	\$0	\$14,958,162
VRLF	\$0	\$0	\$0	\$0	\$0	\$0	\$0	\$0	\$0	\$0	\$0	\$0
Grant	\$0	\$0	\$0	\$0	\$0	\$0	\$0	\$0	\$0	\$0	\$0	\$0
Line of Credit	\$0	\$0	\$0	\$0	\$0	\$0	\$0	\$0	\$0	\$0	\$0	\$0

**Project Description and Justification** 

- The first step of this project is to perform an evaluation, alternative analysis and sub project prioritization for the entire preliminary/primary systems. As a result of this evaluation, the subprojects listed below may be completed. The evaluation may result in different subprojects.
- The <u>primary sludge pumping system</u> consists of twelve (12) pumps which remove sludge from the bottom of the primary settling tanks and pump it to the gravity thickeners. The primary sludge pumps need rehabilitation and/or replacement due to corrosion and age. The primary sludge pumps may not have adequate capacity should CEPT be implemented. This project also includes new variable frequency drives (VFDs) for the pumps and improvements to the ferric chloride and polymer distribution systems for improved CEPT performance. These are proposed to be procured through a Design-Bid-Build method.
- The Wet Well Sluice Gates 1 and 2 are scheduled to be rebuilt based on 0&M recommended runtime hours.
- Building A: Operate Coarse Screens with New Level Sensors: Trash accumulates in processes downstream of coarse screens. Coarse screens to operate on head differential
  instead of on a timer, which will increase solids capture and extend the screen life. Recommendation is to install a different type of level sensors (e.g. ultrasonic; radar)
  downstream and upstream of the screens to monitor differential level across the screen. Controls (SCADA programming) will be modified to incorporate new sensors and
  set points.
- <u>Building K: Operate Fine Screens with New level Sensors:</u> Trash accumulates in processes downstream of fine screens. Fine screens to operate on head differential instead of on a timer, which will increase solids capture and extend the screen life. Recommendation is to install a different type of level sensors (e.g. ultrasonic; radar) downstream and upstream of the screens to monitor differential level across the screen. Controls (SCADA programming) will be modified to incorporate new sensors and set points.
- <u>Building K: Replace Grit Cyclone Underflow Boxes:</u> Grit underflow boxes were installed in 2001 and are nearing the end of their useful life with clear signs of corrosion. Failure of the boxes could result in grit spills and lost equipment functionality/redundancy. Recommendation is to replace corroded grit cyclone underflow boxes since these are easily replaced and will increase the overall lifespan of the entire grit system.
- <u>Building 22: Remove Obsolete Piston Pumps:</u> The piston pumps are no longer in-service nor needed since the existing pumps are redundant/obsolete. Recommendation is to remove the old piston pumps, especially if equipment is already mobilized in the area to replace the primary pumps. The work can then be completed for very negligible additional cost.

# **Preliminary/Primary System Upgrades (continued)**

- <u>Building K: Scum Concentrator Replacement:</u> The existing primary scum handling system has experienced extended outages. However, primary scum disposal is fundamental to reduce solids loadings; to improve performance of preliminary, primary, and secondary treatment; and to reduce the risk of foaming and Nocardia growth in the secondary treatment. This project will replace the existing scum concentrator system with a new scum screening system. Scum screening, comprised of a rotary wedgewire drum screen, a dewatering press/conveyor, and ancillary equipment, has similar layout/area requirements and has successfully replaced scum concentrators at other plants.
- <u>Building A: Install Coarse Screen Platform:</u> There is limited access to the rake motor at the top of each coarse screen impacts maintenance. Equipment reliability is critical, because the process does not have a redundant unit, and problems due to trash/solids can become amplified in downstream processes. Furthermore, limited access increases safety risk for staff. Recommendation to install a platform for accessing the top of the screens, which will facilitate regular maintenance of the motor and drive and improve plant safety.
- <u>Building A: Coarse Screen Replacement:</u> Recommendation is to replace coarse screens with either in-kind (same technology) or with new technology, including a smaller bar rack (e.g. 2-inch spacing vs. 3-inch).
- <u>Building K: Fine Screens Replacement:</u> The fine screening system consists of four screening channels located in Building K and was placed into operation in 2001. Each screening channel has an automatically cleaned fine screen with 6 mm (1/4-inch) openings. The capacity of this system is adequate to treat the planned peak raw influent flow (116 MGD) plus 2-3 MGD of recycles (drains and stormwater) with three channels in service (one redundant channel). The existing screens (Parkson AquaGuard) have been identified as candidates for replacement because of their poor performance. The screens do not effectively remove debris from the plant flow due to the configuration/design of the screen. Undesirable rags and trash frequently pass through the screening process and cause equipment problems/clogging downstream. The project will replace the fine screening equipment with newer technology such as center-flow band screens with 6 mm perforated plate openings or other technology that provides better capture. The screenings washer/press would also be replaced.
- <u>Building K: Grit Handling Reconfiguration:</u> Reconfigure grit handling system to discharge directly into truck bay below and to bypass the existing conveyor system. This will remove two conveyors from the system. By keeping the abrasive grit material out of the other conveyors, it will reduce maintenance and increase equipment life on the remaining system. A material distribution system will be installed on the chutes that drop into the truck bay to avoid mounding of grit in the trailers.
- <u>Building K: Grit Handling Install V-force Baffle:</u> Grit has been observed downstream of the grit chambers (Pista Grits). Recommendation is to improve Pista-Grit performance with V-force baffle (by Smith & Loveless) or equivalent technology. Modifications increase the grit extraction path, thus increasing the amount of grit captured on the chamber's floor and reducing grit build-up near the inlet channel.
- <u>Building K: Replace Grit Handling Equipment:</u> Recommendation to replace grit cyclones/classifiers with newer technology (i.e. Huber or Vulcan). With the new system, the equipment layout can be reconfigured to eliminate the grit transfer conveyors and result in long-term O&M savings.
- <u>Building 22: Assess Primary Weir House Observation Condition:</u> The Primary Weir Observation House shows evidence of rusting and metal corrosion, likely due to the high humidity environment. Recommendation is to assess the corrosion of the existing Primary Weir Observation House and identify the required repairs/schedule.
- The Raw Sewage Pump Station was originally constructed in 1954. The pump station consists of six vertical, end-suction, centrifugal type pumps that pump the full influent flow of the plant. The pumps are re-built on a scheduled basis (about 1 per year). The pump station can pump the design peak flow of 116 MGD plus 2-3 MGD of internal recycles (stormwater and drains). However, the pump station is still not performing as indicated by the pump curves. Newly rebuilt pumps tend to pump 5-6 MGD more flow than older pumps.

Benefits	Strategic Outcome Area
<ul> <li>Enhance the system so that data interpretation can be used to make operational changes.</li> <li>Enhance understanding of resource consumption</li> </ul>	Operational Excellence

# Preliminary/Primary System Upgrades (continued)

Key Milestones for FY 22	Impact on Operations or Community				
• N/A	A series of outages will be necessary to transition every device onto the new system.     Identification of cost savings opportunities in terms of power consumption				
External or Internal Adopted Plan or Recommendation	Changes from Prior Year CIP				
•	• None				

# **Process Air Compressor (PAC) System Upgrades**

Managing Dep	partment and	Champion	Project Location			Program and Project Category			Estimated Useful Life			Lifetime Budget
_						WRRF Impr	ovements					
Engineering				WRRF			☐ Alexandria Only ☑ Joint Use			20 years		
16	Felicia Glapion											
Expenditure	Prior Year	FY 2022	FY 2023	FY 2024	FY 2025	FY 2026	FY 2027	FY 2028	FY 2029	FY 2030	FY 2031	10 Yr. Total
Total	\$7,758,000	\$743,314	\$0	\$0	\$0	\$0	\$0	\$0	\$0	\$0	\$0	\$743,314
Financing												
AlexRenew	\$3,103,200	\$297,326	\$0	\$0	\$0	\$0	\$0	\$0	\$0	\$0	\$0	\$297,326
Fairfax	\$4,654,800	\$445,988	\$0	\$0	\$0	\$0	\$0	\$0	\$0	\$0	\$0	\$445,988
VRLF	\$0	\$0	\$0	\$0	\$0	\$0	\$0	\$0	\$0	\$0	\$0	\$0
Grant	\$0	\$0	\$0	\$0	\$0	\$0	\$0	\$0	\$0	\$0	\$0	\$0
Line of Credit	\$0	\$0	\$0	\$0	\$0	\$0	\$0	\$0	\$0	\$0	\$0	\$0

- Project Purpose: To replace the existing centrifugal blowers with High Speed Turbos and to construct a new blower facility to house them.
- Background: The current Process Air Compressor (PAC) system consists of five centrifugal blowers designed to provide air to the Biological Reactor Basins (BRBs) for aeration and to the Secondary Settling Tanks (SSTs) for mixing. The blowers are near the end of their useful lives and will be replaced with turbo blowers. A new building is required to house the blowers and will be located on top of the BRBs. Aeration headers and system diffusers will also be replaced under this project.
- Project Components: New blower building, turbo blowers, air piping, valves, and electrical equipment.
   Project is under construction.

	•						
	Benefits	Strategic Outcome Area					
•	This project will improve energy efficiency and provide operational flexibility	Effective Financial Stewardship					
	Key Milestones for FY 22	Impact on Operations or Community					
	Complete construction	<ul> <li>Decrease future O&amp;M costs for the blowers system.</li> <li>Improved BRB operational flexibly &amp; efficiencies (better blower turn-down)</li> <li>Blower Building on top of BRB tanks will be visible to public</li> </ul>					
	External or Internal Adopted Plan or Recommendation	Changes from Prior Year CIP					
	30% Design/PER, December 2018 (HDR) 100%Design/Bid Documents, April 2019 (HDR) Construction NTP, July 7, 2019 (ACE, Inc.)	Construction is expected to conclude in FY 21 with commissioning and other close-out activities during the early part of FY 22					

# RiverRenew Building J Facilities Relocation and Decommissioning

Managing De	partment and	Champion	Project Location			Program	and Project	Category	Estim	Lifetime Budget		
	Engineering aitlin Feehan		Building J Building G Field Labs (in K, N, and 69)			RiverRenew  Alexandi  Joint Use	ria Only		20 Years for Laboratory 25 Years for Equipment			\$26,054,000
Expenditure	Prior Year	FY 2022	FY 2023	FY 2024	FY 2025	FY 2026	FY 2027	FY 2028	FY 2029	FY 2030	FY 2031	10 Yr. Total
Total	\$4,422,000	\$100,000	\$0	\$0	\$0	\$0	\$0	\$0	\$0	\$0	\$0	\$100,000
Financing												
AlexRenew	\$1,768,800	#74,000	\$0	\$0	\$0	\$0	\$0	\$0	\$0	\$0	\$0	#74,000
Fairfax	\$2,653,200	#26,000	\$0	\$0	\$0	\$0	\$0	\$0	\$0	\$0	\$0	#26,000
VRLF	\$0	\$0	\$0	\$0	\$0	\$0	\$0	\$0	\$0	\$0	\$0	\$0
Grant	\$0	\$0	\$0	\$0	\$0	\$0	\$0	\$0	\$0	\$0	\$0	\$0
Line of Credit	\$0	\$0	\$0	\$0	\$0	\$0	\$0	\$0	\$0	\$0	\$0	\$0

- Project Purpose: To decommission and demolish Building J and relocate essential functions (e.g., the WRRF lab) contained therein.
- Background: The driver of this project is the RiverRenew Tunnel schedule. The rapid relocation of Building J systems and spaces is required to ensure continuous plant operations (including the lab) and to allow for the demolition of Building J and the construction of the tunnel shaft.
- Project Components: Construction of a new lab (approx. 4,000-5,000 sf) on the ground floor of Bldg. G/2 (where the existing locker rooms are currently located), reconfiguration/remodeling of the existing lockers to fit current staffing needs (approx. 70 lockers), a new training/break room located in the first floor of G/1, a new server room located in the second floor of G/2 and a corresponding electrical room, a new chilled water plant located in the basement level of Bldg. G/2, relocation of existing ductbank, a new walkway from the new laboratory in Bldg. G/2 to the people spaces in Bldg. G/1, a new control room on the first floor of Bldg. G/1, a new roof on Bldg G/2, relocation of the PBX room, relocation of the fire alarm panel/autodialer, temporary locker rooms, new egress stairwell from Bldg G/2 and demolition of Building J. The scope of this project was expanded in FY20 to include: The replacement of the roof of Building G/2; A walkway from the new laboratory in Building G/2 to the new people spaces in Building G/1; A new control room in Building G/1; Expansion of the break/training space in Building G/1; and Temporary locker room facilities.
- Procurement Method: The project was procured through a Design-Bid-Build method with AlexRenew pre-selecting and pre-purchasing critical equipment with long procurement lead times such as the chillers, the air handling units, the motor control centers (MCC) and laboratory casework.

Benefits	Strategic Outcome Area
Relocation of the laboratory and other functions currently housed in Building J prior to start of tunnel shaft construction will minimize disruption to plant operations, increase plant personnel safety and will consolidate operator/maintenance/lab spaces in one area of the plant (Building G).	Operational Excellence

RiverRenew Building J Facilities Relocation and Decommissioning (continued)											
Key Milestones for FY 22	Impact on Operations or Community										
<ul> <li>Complete construction</li> <li>Train AlexRenew Staff</li> <li>Commission</li> </ul>	<ul> <li>Laboratory operations may be impacted during transition to temporary spaces and new spaces. Impact will be mitigated by sending samples for outside analysis if/when needed.</li> <li>Capacity of staff to perform analysis for research and process-optimization purposes may be limited during the interim lab operation.</li> <li>Existing locker rooms in Building G/2 will be closed for construction of new lab and reconfiguration of locker spaces. Personnel will have to use the locker rooms in the Environmental Center and other temporary locker room facilities.</li> </ul>										
External or Internal Adopted Plan or Recommendation	Changes from Prior Year CIP										
<ul> <li>Long Term Control Plan Update (June 2018)</li> <li>Preliminary Engineering Report (Brown and Caldwell, projected for October 2018)</li> <li>Buildings J and G Facility Needs Assessment (CH2M/Jacobs, May 2018)</li> <li>Buildings J and G Conceptual Workplan Report (CH2M/Jacobs, July 2018)</li> <li>Decommissioning of Building J Alternatives Evaluation Report (CH2M/Jacobs, October 2018)</li> <li>100% Design/Bid Submittal (CH2M/Jacobs, April 2019)</li> </ul>	The project has progressed in construction and is expected to conclude in FY 2022										

# **RiverRenew Tunnel System**

Managing D	epartment an	d Champion	Project Location			Program and Project Category			Esti	Lifetime Budget		
	and Planning - Caitlin Feehan		AlexRenew and Multiple Locations in Alexandria			RiverRenew  Alexandria Only  Joint Use			100 years for tunnel and structures 25 years for equipment			\$615,000,000
Expenditure	Prior Year	FY 2022	FY 2023	FY 2024	FY 2025	FY 2026	FY 2027	FY 2028	FY 2029	FY 2030	FY 2031	10 Yr. Total
Total	\$41,236,400	\$161,077,699	\$178,492,758	\$89,020,889	\$66,074,254	\$5,854,175	\$ 0	\$ 0	\$ 0	\$ 0	\$ 0	\$500,519,775
Financing												
AlexRenew	\$ 39,047,814	\$149,605,968	\$168,019,371	\$ 81,776,015	\$58,098,294	\$2,940,802	\$0	\$ 0	\$ 0	\$ 0	\$0	\$460,440,451
Fairfax	\$2,188,586	\$11,471,731	\$10,473,387	\$7,244,874	\$7,975,960	\$2,913,373	\$0	\$ 0	\$ 0	\$0	\$0	\$40,079,324
VRLF	\$0	\$0	\$0	\$0	\$0	\$0	\$0	\$0	\$0	\$0	\$0	\$0
Grant	\$0	\$0	\$0	\$0	\$0	\$0	\$0	\$0	\$0	\$0	\$0	\$0
Line of Credit	\$0	\$0	\$0	\$0	\$0	\$0	\$0	\$0	\$0	\$0	\$0	\$0

#### **Project Description and Justification**

Need: In April 2017, a Virginia law was passed that required Alexandria's four existing combined sewer outfalls be brought into compliance by July 1, 2025.

**Background:** In June 2018, the Virginia Department of Environmental Quality approved a Plan that complied with the new law through the design and construction of a tunnel system to capture and convey combined sewage to AlexRenew for treatment. In July 2018, the Plan was re-branded as RiverRenew.

**Project Components:** The RiverRenew Tunnel System includes:

- Waterfront Tunnel: 2-mile long, 12'-0" diameter segmentally lined tunnel.
- Hooffs Run Interceptor: 2,700-foot long, 6'-0" open-cut sewer.
- Four diversion chambers to direct combined sewer flows to the Waterfront Tunnel and Hooffs Run Interceptor.
- Four shafts ranging from 35-feet to 65-feet in diameter.
- Tunnel Dewatering and Wet Weather Pumping Station: 20-mgd tunnel dewatering and 130-mgd wet weather pumping station, including a new superstructure at AlexRenew.

**Procurement Method:** In November 2020, AlexRenew awarded a fixed-price design-build contract to Traylor-Shea Joint Venture in the amount of \$454.4 million following a 2-step (RFQ/RFP) procurement process.

Benefits	Strategic Outcome Area
<ul> <li>When complete, the RiverRenew Tunnel System will capture and convey 130 million gallons of combined sewage for treatment at AlexRenew each year. Occurrences of combined sewer overflows will be reduced from 70 to less than 4 events each year. This will promote cleaner, healthier waterways for the community and wildlife.</li> <li>Construction sites will be restored in a sustainable manner to connect the community to Alexandria's waterways.</li> </ul>	Watershed Stewardship

	Key Milestones for FY 22		Impact on Operations or Community
•	June 2021: Construction begins at AlexRenew. June 2021: Construction begins at Pendleton Street. June 2021: TBM Purchase Agreement executed. November 2021: Construction begins at Jamieson Avenue. December 2021: Construction begins at Royal Street. January 2022: Construction begins in African American Heritage Park. May 2022: Construction begins at Duke Street.	<ul><li>Si</li><li>Co</li></ul>	ignificant construction operations within construction staging areas at AlexRenew. ignificant increase in hauling and vehicle volumes at AlexRenew. ommunity impacts at all remote sites in Alexandria. ommunity impacts due to hauling and delivery of materials.
	External or Internal Adopted Plan or Recommendation		Changes from Prior Year CIP
•	Contract 19-079 with Traylor-Shea Joint Venture	• A	djusted budget per award of design-build contract for \$454.4 million

# **Security Services During Construction**

Managing Department and Champion Project Location					Program	and Project (	Category	Estim	Lifetime Budget				
_						WRRF Impro	vements						
Engineering				WRRF		☐ Alexandri	a Only			N/A		\$4,770,000	
	TBD						☑ Joint Use			,			
Expenditure	Prior Year	FY 2022	FY 2023	FY 2024	FY 2025	FY 2026	FY 2027	FY 2028	FY 2029	FY 2030	FY 2031	10 Yr. Total	
Total	\$400,000	\$400,000	\$400,000	\$400,000	\$400,000	\$400,000	\$0	\$0	\$0	\$0	\$0	\$2,000,000	
Financing													
AlexRenew	\$160,000	\$160,000	\$160,000	\$160,000	\$160,000	\$160,000	\$0	\$0	\$0	\$0	\$0	\$800,000	
Fairfax	\$240,000	\$240,000	\$240,000	\$240,000	\$240,000	\$240,000	\$0	\$0	\$0	\$0	\$0	\$1,200,000	
VRLF	\$0	\$0	\$0	\$0	\$0	\$0	\$0	\$0	\$0	\$0	\$0	\$0	
Grant	\$0	\$0	\$0	\$0	\$0	\$0	\$0	\$0	\$0	\$0	\$0	\$0	
Line of Credit	\$0	\$0	\$0	\$0	\$0	\$0	\$0	\$0	\$0	\$0	\$0	\$0	

## **Project Description and Justification**

Security services for capital projects.

	Benefits		Strategic Outcome Area
•	This effort provides essential support when construction activities disrupt normal physical and procedural safeguards.	•	Effective Financial Stewardship
	Key Milestones for FY 22		Impact on Operations or Community
•	Maintain site security in advance of major construction Continue to conform to appropriate COVID-19 protocols	•	Creates operational efficiencies so staff can focus on the construction activity rather than temporary security deficiencies.
	External or Internal Adopted Plan or Recommendation		Changes from Prior Year CIP
•	N/A	•	Deletion FY27-FY30. This will be funded from 0&M once major construction concludes.

# **South Carlyle Partnership**

Managing De	partment and	Champion	F	Project Location	on	Program	and Project	Category	Esti	Lifetime Budget		
						Non-Process	s Facilities					
E		West Campus			☐ Alexandria Only ☑ Joint Use			40 years				
Expenditure	Prior Year	FY 2022	FY 2023	FY 2024	FY 2025	FY 2026	FY 2027	FY 2028	FY 2029	FY 2030	FY 2031	10 Yr. Total
Total	\$300,000	\$0	\$0	\$0	\$0	\$300,000	\$0	\$0	\$0	\$0	\$0	\$300,000
Financing												
AlexRenew	\$204,000	\$0	\$0	\$0	\$0	\$204,000	\$0	\$0	\$0	\$0	\$0	\$204,000
Fairfax	\$96,000	\$0	\$0	\$0	\$0	\$96,000	\$0	\$0	\$0	\$0	\$0	\$96,000
VRLF	\$0	\$0	\$0	\$0	\$0	\$0	\$0	\$0	\$0	\$0	\$0	\$0
Grant	\$0	\$0	\$0	\$0	\$0	\$0	\$0	\$0	\$0	\$0	\$0	\$0
Line of Credit	\$0	\$0	\$0	\$0	\$0	\$0	\$0	\$0	\$0	\$0	\$0	\$0

- Engineering services and inspection affiliated with CP2 construction on adjacent property.
- This ensures proper coordination and physical connections to AlexRenew infrastructure.

	Benefits	Strategic Outcome Area
•	Proper coordination between CP2 and AlexRenew.	Watershed Stewardship
	Key Milestones for FY 22	Impact on Operations or Community
•	Completion of work	Decreases future 0&M costs
	•	
	External or Internal Adopted Plan or Recommendation	Changes from Prior Year CIP

# **Stormwater System - Structural and Nonstructural BMPs**

Managing Department and Champion Project Location						Program	and Project C	ategory	Estir	Lifetime Budget		
						WRRF Improv	ements					
	Engineering			WRRF		☐ Alexandria	Only			40 years		\$1.865,000
Expenditure	Prior Year	FY 2022	FY 2023	FY 2024	FY 2025	FY 2026	FY 2027	FY 2028	FY 2029	FY 2030	FY 2031	10 Yr. Total
Total	\$0	\$0	\$0	\$0	\$0	\$783,000	\$828,000	\$227,000	\$9,000	\$9,000	\$9,000	\$1,865,000
Financing												
AlexRenew	\$0	\$0	\$0	\$0	\$0	\$313,200	\$331,200	\$90,800	\$3,600	\$3,600	\$3,600	\$746,000
Fairfax	\$0	\$0	\$0	\$0	\$0	\$469,800	\$496,800	\$136,200	\$5,400	\$5,400	\$5,400	\$1,119,000
VRLF	\$0	\$0	\$0	\$0	\$0	\$0	\$0	\$0	\$0	\$0	\$0	\$0
Grant	\$0	\$0	\$0	\$0	\$0	\$0	\$0	\$0	\$0	\$0	\$0	\$0
Line of Credit	\$0	\$0	\$0	\$0	\$0	\$0	\$0	\$0	\$0	\$0	\$0	\$0

#### **Project Description and Justification**

The AlexRenew WRRF storm sewer system is subdivided into seven drainage areas (DAs). Stormwater runoff within the three drainage areas on the western side of the facility (DAs 1, 2, and 3) discharge directly to Hooff's Run. DAs 4 and 6 discharge to the Virginia Department of Transportation (VDOT) Municipal Separate Storm Sewer System (MS4) and to the City of Alexandria MS4, respectively. Stormwater inlets within the final two drainage areas (DAs 5 and 7) convey stormwater directly to the Potomac Yard Interceptor and the Commonwealth Interceptor, respectively. Stormwater from these drainage areas (DAs 5 and 7) are directed to the AlexRenew wastewater treatment plant headworks. Drainage areas that discharge to the interceptors are not a part of this project as additional pretreatment stormwater BMPs is not a priority. Proposed stormwater BMPs in this analysis are located within the five drainage areas which discharge to adjacent surface water bodies or to adjoining storm sewer systems (DAs 1, 2, 3, 4, and 6). 8 BMP are recommended. Ponding that was also studied in the report is not a part of this project.

Benefits	Strategic Outcome Area
Alternative treatment facilities to support AlexRenew's sustainability initiatives and commitment to environmental stewardship.	Watershed Stewardship
Key Milestones for FY 22	Impact on Operations or Community
• N/A	<ul> <li>Potential to increase O&amp;M costs to an annual cost of approximately 5% of construction costs</li> <li>Results in reduction of pollutant loading of permitted stormwater conveyed.</li> </ul>

Stormwater System - Structural and Nonstructural BMPs (continued)							
External or Internal Adopted Plan or Recommendation	Changes from Prior Year CIP						
April 2016 URS Report "Stormwater Improvement Analysis Report"	Escalation added to bring to FY21 dollars.						

# **Upper Holmes Run Trunk Sewer Rehabilitation**

Managing Department and Champion Project Location						Program	and Project (	Category	Estir	Lifetime Budget		
						Interceptor/	Trunk Sewers	Rehab.				
	Engineering		v	Vest Alexandri	ia	☐ Alexandr				\$9,229,000		
Expenditure	Prior Year	FY 2022	FY 2023	FY 2024	FY 2025	FY 2026	FY 2027	FY 2028	FY 2029	FY 2030	FY 2031	10 Yr. Total
Total	\$0	\$40,000	\$0	\$837,000	\$354,000	\$1,860,000	\$1,860,000	\$279,000	\$279,000	\$1,860,000	\$1,860,000	\$9,229,000
Financing		İ								İ		
AlexRenew	\$0	\$16,000	\$0	\$334,800	\$141,600	\$744,000	\$ 744,000	\$111,600	\$111,600	\$ 744,000	\$ 744,000	\$ 3.691.600
Fairfax	\$0	\$24,000	\$0	\$502,200	\$212,400	\$1,116,000	\$1,116,000	\$167,400	\$167,400	\$1,116,000	\$1,116,000	\$5.537,400
VRLF	\$0	\$0	\$0	\$0	\$0	\$0	\$0	\$0	\$0	\$0	\$0	\$0
Grant	\$0	\$0	\$0	\$0	\$0	\$0	\$0	\$0	\$0	\$0	\$0	\$0
Line of Credit	\$0	\$0	\$0	\$0	\$0	\$0	\$0	\$0	\$0	\$0	\$0	\$0

#### **Project Description and Justification**

- Purpose: To inspect and rehabilitate portions of the Holmes Run Trunk Sewer (HRTS).
- Background: An Interceptor System Condition Assessment was completed in June 2017. The work will be conducted in phases:
- Project Components: TBD

Phase 1: Rehabilitate 30"/36" pipe in Reach 8 and 9 from the Reach 7 to Dowden Terrance (~ approximately 5,700 feet). (This work was previously included in the CIP for FY2016, to address capacity limitations, but work has not yet begun; re-inspection is necessary.) Design is scheduled for FY24-25. Construction is scheduled for FY26-27.

Phase 2: Surface aggregate visible defects are present throughout many pipe segments in Reaches 4 & 5. The proposed rehabilitation extents span over 3,000 linear feet, beginning with manhole 5514 at the Fairfax County sewer connection in Cameron Run Regional Park, through manhole 4243 downstream of the original County sewer connection at Cameron Station. Pipe diameters range from 48" to 72".

Procurement Method: TBD

	Benefits		Strategic Outcome Area
•	Minor Repairs and maintenance activities to maximize asset life	•	Effective Financial Stewardship
	Key Milestones for FY 22		Impact on Operations or Community
•	N/A	•	Improve reliability and longevity of the HRTS.  Traffic and parking impacts possible due to pipe cleaning/inspection and/or pipe repair/rehab activities  Presence/storage of contractor equipment possible in City neighborhoods.

Upper Holmes Run Trunk Sewer Rehabilitation (continued)							
External or Internal Adopted Plan or Recommendation	Changes from Prior Year CIP						
<ul> <li>Last inspection of reach 8 &amp; 9 was in 2009, per the 2017 Greeley and Hansen report, "Holmes Run Trunk Inceptor System Condition Assessment."</li> <li>Last inspection of reaches 4 &amp; 5 were in 2016.</li> </ul>	• None						

# **WRRF: HVAC Automation System Upgrade**

Managing Department and Champion			F	Project Location	on	Progran	n and Project	Category	Esti	mated Useful	Lifetime Budget	
						Non-Proces	s Facilities					
Engineering			WRRF			☐ Alexandria Only			N/A			\$1,000,000
Expenditure	Prior Year	FY 2022	FY 2023	FY 2024	FY 2025	FY 2026	FY 2027	FY 2028	FY 2029	FY 2030	FY 2031	10 Yr. Total
Total	\$0	\$0	\$0	\$0	\$0	\$0	\$500,000	\$500,000	\$0	\$0	\$0	\$1,000,000
Financing												
AlexRenew	\$0	\$0	\$0	\$0	\$0	\$0	\$200,000	\$200,000	\$0	\$0	\$0	\$400,000
Fairfax	\$0	\$0	\$0	\$0	\$0	\$0	\$300,000	\$300,000	\$0	\$0	\$0	\$600,000
VRLF	\$0	\$0	\$0	\$0	\$0	\$0	\$0	\$0	\$0	\$0	\$0	\$0
Grant	\$0	\$0	\$0	\$0	\$0	\$0	\$0	\$0	\$0	\$0	\$0	\$0
Line of Credit	\$0	\$0	\$0	\$0	\$0	\$0	\$0	\$0	\$0	\$0	\$0	\$0

## **Project Description and Justification**

• The project goal is to upgrade the WRRF HVAC system computer software and field devices. A study will be performed to evaluate all the HVAC and recommend improvements for efficiency.

	Benefits		Strategic Outcome Area				
•	Full redundancy and reliability of the HVAC System	•	Effective Financial Stewardship				
	Key Milestones for FY 22	Impact on Operations or Community					
•	N/A	•	Increase equipment availability to process				
	External or Internal Adopted Plan or Recommendation		Changes from Prior Year CIP				
•	N/A	•	Project delayed one year.				

# **WRRF: Truck Scale Rehabilitation**

Managing De	partment and	Champion	ı	Project Location	on	Program and Project Category Estimated Useful Life			Life	Lifetime Budget		
Engineering					WRRF Improvement Program							
Steve Hill			WRRF Campus			<ul><li>☐ Alexandria Only</li><li>☒ Joint Use</li></ul>			10 Years			\$86,000
Expenditure	Prior Year	FY 2022	FY 2023	FY 2024	FY 2025	FY 2026 FY 2027 FY 2028		FY 2029	FY 2030	FY 2031	10 Yr. Total	
Total	\$0	\$0	\$0	\$0	\$0	\$86,000	\$0	\$0	\$0	\$0	\$0	\$86,000
Financing												
AlexRenew	\$0	\$0	\$0	\$0	\$0	\$34,400	\$0	\$0	\$0	\$0	\$0	\$34,400
Fairfax	\$0	\$0	\$0	\$0	\$0	\$51,600	\$51,600 \$0		\$0	\$0	\$0	\$51,600
VRLF	\$0	\$0	\$0	\$0	\$0	\$0	\$0	\$0	\$0	\$0	\$0	\$0
Grant	\$0	\$0	\$0	\$0	\$0	\$0	\$0	\$0	\$0	\$0	\$0	\$0
Line of Credit	\$0	\$0	\$0	\$0	\$0	\$0	\$0	\$0	\$0	\$0	\$0	\$0

- Purpose: To rehabilitate the Truck Scale.
- Background: The truck scale is utilized to authenticate the weight of biosolids transferred from the WRRF, and the information is used in the Annual Biosolids report. The Mettler Toledo 7560SD scale was last replaced, and software upgraded, in August 2016, for \$81,000. PO 24292.
- Components: TBD
- Procuemtn method: TBD

	Benefits		Strategic Outcome Area
•	Periodic rehabilitation of the truck scale provides reliable recordation of outgoing biosolid weights for regulatory reporting.	•	Operational Excellence
	Key Milestones for FY 22		Impact on Operations or Community
•	N/A	•	If an upgraded product of the same manufacturer is used, installation and calibration may be as short as 3 days. This allows it to be accomplished on a long weekend, during which no biosolids are being hauled. Longer duration installation will require use of alternate methods to weigh the outgoing truckloads, and/or storage of biosolids until they can be weighed.
	External or Internal Adopted Plan or Recommendation		Changes from Prior Year CIP
•	N/A	•	None





The schedule below demonstrates AlexRenew's financial profile according to the current and proposed budget, as measured by its two major financial metrics – cash reserves and debt service coverage. As it relates to liquidity, AlexRenew's Indenture requires it to maintain at least 60 days cash on hand in the Operating Fund and an additional 60 days cash on hand in the General Reserve sub-fund, for a total cash reserve requirement of at least 120 days of operating expenses. As it relates to debt service coverage, AlexRenew's Indenture requires that net revenues cover annual debt service payments by 1.1x while the Financial Policies require a more stringent 1.5x. In both cases, the proposed budget forecasts compliance with these policies and indicate a healthy financial profile.

pted 2021	Proposed FY2022
666,355	4,666,355
666,355	4,666,355
-	-
666,355	4,666,355
666,355	4,666,355
-	-
32,710	9,332,710
192,000	\$ 47,814,540
272,272	10,785,305
L15,000	115,000
379,272	\$ 58,714,845
386,991)	\$ (28,386,991)
992,281	\$ 29,827,854
320,704	\$ 13,919,620
<u>1.60x</u>	2.15x
1.50x	1.50x
1.10x	<b>1.10</b> x
	1.60x 1.50x

# **Appendix A – Financial Policies**

Alexandria Sanitation Authority Financial Policies
Adopted August 17, 2010

The Alexandria Sanitation Authority (ASA or Authority) is a special purpose governmental unit created by the City Council of Alexandria, Virginia (City Council) in 1952 for the purpose of constructing, operating and maintaining a wastewater treatment system (System) for the City of Alexandria, Virginia (City). ASA is governed and administered by a Board of Directors (Board) with five members who serve staggered terms and are appointed by the City Council. The General Manager oversees ASA's operations and plans for the construction, maintenance, repair and financing of the System. ASA operates as an enterprise fund, has no taxing power and receives no financial assistance from the City.

ASA recognizes that one of the keys to sound financial management is the development of a formal financial policy. This view is confirmed by bond rating agencies, investors and the Government Finance Officers Association. Establishing formal financial policies is also a common practice among comparable water and wastewater authorities throughout the Commonwealth and the United States.

The financial policy is designed to help protect ASA's financial resources by:

- 1. Promoting sound financial management;
- 2. Guiding ASA and its managers in policy and debt issuance decisions;
- 3. Establishing appropriate levels of operating cash reserves;
- 4. Developing a system to efficiently finance necessary capital improvements;
- 5. Ensuring the legal and prudent use of ASA's debt issuance authority;
- 6. Providing a framework for ASA to achieve a strong credit rating, and
- 7. Maintaining reasonable and well justified levels of rates and fees in accordance with the financial policy.

In general, these financial policies are more restrictive and require higher standards than the legal requirements contained in the Master Indenture of Trust (Bond Indenture), which is the agreement between ASA and debt holders. These financial policies will be reviewed periodically and updated as appropriate.

The following are the financial policies that will guide ASA's financial management, capital planning and debt financing.

#### 1. Debt Service Coverage

a. For FY2011 through and including FY2013, ASA will adopt budgets that it projects will enable ASA to maintain annual debt service coverage (Coverage) of 1.40 times Net Revenues, as defined in the Bond Indenture, on all senior and parity debt. Beginning in FY2014 and thereafter, ASA will maintain Coverage of at least 1.50 times on all senior and parity debt.

#### 2. Reserves

a. An important metric of ASA's financial flexibility is its liquidity as measured by available cash and reserves. These reserve policies identify amounts available for known risks and obligations and set minimum funding goals that may be used in emergency or other unexpected situations as they arise. The reserves represent an earmarking for budgetary and financial

- policy purposes. These reserves are in addition to existing legal reserves required by the Master Indenture of Trust (Bond Indenture) and any funds earmarked for capital improvements.
- b. ASA will maintain a balance equal to at least 120 days of the current years budgeted amount for operating and maintenance expenses. As required by the Bond Indenture, one sixth of the current year's budgeted amount for operating expenses (60 days) will be held in the Operating Fund. The remainder of the reserves will be held in the General Reserve Fund, a subfund of the General Fund. In the event the General Reserve Fund is used to provide funding for unanticipated expenses or otherwise drops below the policy level, the General Manager will submit a plan in writing to the Board that will restore the General Reserve Fund to the policy level over a period not to exceed four years.
- c. All other funds will be funded as required by the Bond Indenture, with a summary as follows:
  - i. Senior Debt Service Fund: An amount that will cause the balance on deposit to be sufficient to pay the principal and interest on the respective payment dates.
  - ii. Improvement, Renewal and Replacement Fund (IRR): An amount equal to the Alexandria portion (40%) of the annual calculation of the required contribution to the IRR Fund.
  - iii. General Fund: Any remaining amounts after the required deposits.
  - iv. Debt Service Reserve Fund: For senior debt, an amount equal to the Debt Service Reserve Fund Requirement as defined in the Bond Indenture. There is no Debt Service Reserve Fund Requirement for ASA's parity debt.
- d. When necessary and prudent, ASA may create additional accounts within the General Fund for specific purposes. These accounts could include accounts for capital projects, risk management and revenue stabilization, among others.

## 3. Budgetary Principles

- a. Annual Operating Budget Proposals
  - i. Per Section 9.3 of the Bond Indenture, ASA is required to adopt a budget for the System for the ensuing fiscal year before the beginning of each fiscal year. The annual budget is required to be prepared in such a manner as to show in reasonable detail the estimated revenues, operating expenses, IRR amounts, debt service amounts, other costs and expenses and the amount of Net Revenues available to meet the Revenue Covenant per the Bond Indenture.
  - ii. In conjunction with the budget requirements in the Bond Indenture, the Board will strive to adopt an operating budget that:
    - 1. Is structurally balanced whereby current budgetary revenues are sufficient to meet current budgetary expenses (those that are ongoing in nature);
    - 2. Has fees and user charges at levels intended to support the direct and indirect cost of the activity;
    - 3. Sets fees and user charges with the intent to provide the lowest reasonable fees and user charges over time, not necessarily the lowest fees and user charges right now.

- 4. Is at a level necessary to ensure the adequate maintenance and operations of the wastewater system;
- 5. Includes amounts necessary to maintain the required reserve balances as defined in these policies;
- 6. Enables ASA to meet the debt service coverage policy defined herein; and
- 7. Funds at least 15 percent of its capital improvement program in cash.

## iii. Capital Improvement Program (CIP)

- 1. Each year ASA will adopt a ten-year CIP that identifies projects to be undertaken over next ten years to meet projected needs for infrastructure renewal, expansion, and replacing old or new facilities.
- 2. The term of any debt financing will not exceed the aggregate useful lives of the related projects.
- 3. The CIP will identify anticipated capital improvement costs and associated operating costs.

## b. Long-Range Financial Forecast

i. Beginning with the planning for the FY2012 budget and in each fiscal year thereafter, the General Manager will submit to the Board at least a three year financial forecast of anticipated revenues and expenses.

## 4. Debt Management

- a. ASA may issue long-term debt per the guidelines in this financial policy. Long-term borrowing will not be used to finance current operations. Long-term debt will be structured such that the term of financial obligations will not exceed the aggregate expected useful lives of the assets financed.
- b. Short-term borrowing may be utilized for the temporary funding of operational cash flow deficits or interim construction requirements.
- c. Permitted Debt by Type: ASA may issue the debt instruments described below. The most appropriate instrument for a proposed sale of debt shall Be determined by financing needs and expected market conditions at the time of sale.
  - i. Lease Financing ASA may use lease financing for equipment if (i) it can be demonstrated that this is the most cost effective or appropriate way to secure financing, or (ii) on projects that do not warrant entry into the bond market.
  - ii. Bond Anticipation Notes (BANs) which include Commercial Paper, are typically an interim means of financing and, by their very nature, expose ASA to interest rate risk upon renewal. BANS may be used to (i) to finance projects until such time as the project or projects can be incorporated into a long-term bond sale, (ii) during times of high interest rates and when the expectation is that interest rates will stabilize in the future or trending downward, (iii) when market conditions are such that a BAN may be more readily received in the market than long-term debt, or (iv) on an interim basis during the construction period for a project until such time as the project is placed into service.
  - iii. Long-Term Revenue Bonds ASA may issue long-term revenue bonds to fund capital projects. These bonds may be issued by ASA in a number of ways, including, but not limited to, those listed below.

ASA will evaluate multiple methods for issuing long-term revenue bonds and use the method that is most advantageous to ASA.

- 1. ASA may issue the bonds through a public sale under its own name in the capital markets.
- 2. ASA may issue the bonds through a private placement under its own name.
- 3. ASA may issue the bonds to the Virginia Resources Authority (VRA) under one of VRA's loan programs.
- iv. Revenue Anticipation Notes (RANs) may be issued to meet ASA's operational cash flow needs.
- v. Lines of Credit may be considered as an alternative to other short-term borrowing options.

### d. Guidelines on Debt Issuance

- i. Bond Indenture ASA will abide by the covenants contained in the Bond Indenture. ASA considers these covenants to be minimum requirements, and generally expects to exceed the requirements of each covenant.
- ii. Authorization Prior to the issuance of debt, the Board will pass a resolution authorizing the financing arrangements and setting appropriate limits and parameters for the anticipated financing in accordance with applicable laws.
- iii. Lowest Cost Financing ASA intends to pursue the lowest cost of financing within the parameters of these financial policies, the Bond Indenture and ASA's enabling legislation.
- iv. Method of Issuance Prior to each debt issuance, ASA will evaluate the available methods of issuance and pursue the method of issuance that is most advantageous to ASA, whether a stand-alone issue by ASA or use of a third party financing approach such as Revolving Fund Loans or pooled borrowing programs available through the Virginia Resources Authority (VRA). Some considerations for evaluating the method of issuance, particularly when determining whether to issue debt through VRA or under ASA's name, include:
  - 1. Financing Cost. This analysis should evaluate the overall cost of the financing, including borrowing rates, upfront fees (such as the cost of obtaining a credit rating), whether a Debt Service Reserve Fund is required, ongoing costs and any other costs of the financing.
  - 2. Permitted Uses of Funds. Some project costs are not eligible to be funded through certain financing programs. For example, land purchase costs are not eligible to be funded through the Department of Environmental Quality's

Revolving Loan Fund program that ASA has used in the past.

- 3. Structural Flexibility. When selecting a financing program, ASA will consider the flexibility of debt features available under each program. For example, ASA will consider how flexible repayment features, call provisions, and borrowing terms are under each program.
- v. Project Costs Prior to Debt Issue If project costs are incurred prior to the issuance of debt, the Board will pass a resolution documenting its intent to be reimbursed from bond proceeds as appropriate.
- vi. Variable Rate Debt (VRD) VRD carries inherent interest rate risk.

Such securities historically have interest rates lower than long-term fixed rate securities and offer the potential for lower debt service costs over the term of the bond issue. ASA will consider using VRD when it: (i) Improves matching of assets and liabilities, (ii) potentially lowers debt service costs, (iii) adds flexibility to ASA's capital structure, or (iv) diversifies ASA's investor base.

- 1. Debt service on VRD will be budgeted at a conservative rate based on historical fluctuations in interest activity and current market assumptions. Before issuing VRD, ASA will determine how potential spikes in the debt service will be funded and consider the impact of various interest rate scenarios on its financial position and on various debt ratios.
- 2. ASA will not issue VRD in excess of 20 percent of its total debt portfolio. This limitation does not apply to other VRD which ASA has endeavored to offset with an operating investment portfolio intended to act as an economic hedge to interest rate fluctuations associated with the VRD. This limitation also excludes any VRD that may be hedged through an appropriate derivative agreement, if such technique is approved by the ASA Board.

#### e. Method of Sale

i. ASA will select a method of sale (competitive, negotiated, or private placement) it believes is the most appropriate in light of financial, market, transaction-specific and ASA-related conditions.

#### f. Term of Debt

i. ASA will not issue debt with a term or final maturity longer than the aggregate useful lives of the projects being financed. ASA does not expect to issue debt with a final maturity more than 40 years from the date of issuance. Factors to be considered when determining the final maturity of debt include: the average life of the assets being financed, relative level of interest rates, and the year-to-year differential in interest rates.

#### g. Debt Structure

advantageous to do so.

- i. Interest Rate Structure ASA may use both variable and fixed rate debt in accordance with limitations set forth in this policy.
- ii. Maturity Structure ASA's long-term debt may include serial and term bonds. Other maturity structures may also be considered when demonstrated to be advantageous to ASA.
- iii. Coupon Structure Fixed rate debt may include par, discount, premium and capital appreciation bonds.
- iv. Redemption Features In order to preserve flexibility and refinancing opportunities, ASA debt shall generally be issued with call provisions. ASA may consider call provisions that are shorter than traditional and/or non-callable debt when warranted by market conditions and opportunities. For each transaction, various call option scenarios will be evaluated so that the most beneficial can be utilized. v. Credit Enhancement ASA may use bond insurance and/or line and letters of credit for credit enhancement when it is economically
- vi. Debt Service Reserve Fund ASA will fund a Debt Service Reserve Fund (DSRF) if required by the Bond Indenture.

vii. Capitalized Interest – By definition, capitalization of interest increases the amount of debt that is issued. ASA will capitalize interest for a period not longer than 12 months after the project being financed is expected to be placed in service.

viii. Refinancing of Debt - ASA will refinance debt from time to time to achieve debt service savings as market opportunities arise. Since federal regulations limit a tax-exempt issue to one advance refunding (a refinancing more than 90 days prior to a bond's call date), ASA will ensure that the advance refunding results in a significant present value savings. A proposed refinancing must achieve a minimum cumulative. net present value savings of 3 percent of the amount refinanced. An exception to this minimum refinancing savings policy will be if the refinancing is being done for debt restructuring purposes and the Board determines that it is in the best interests of ASA to complete the refinancing without achieving the refinancing savings policy. In addition, ASA will consider the efficiency of a proposed refinancing transaction. The efficiency evaluation will consider the value realized by ASA when exercising its option to redeem its bonds early calculated under a variety of different interest rate environments, versus the savings garnered. In general, ASA will consider refinancing bonds when the aggregate efficiency is equal to or greater than 70 percent.

ix. In any refinancing transaction, ASA maintains a bias to not extend maturities.

## h. Escrow Structuring

- i. ASA will utilize the least costly securities available in structuring refinancing escrows. Unless state and local government securities (SLGS) are used, a certificate will be provided by a third party agent stating that the securities were procured through an arms-length, competitive bid process (in the case of open market securities), and that the price paid for the securities was reasonable within federal guidelines.
- ii. Under no circumstances will an underwriter, agent or financial advisor or ASA affiliates or affiliated accounts of an underwriter or financial advisor to ASA sell escrow securities to ASA from its own account.
- i. Hiring of Professionals All members of the financial advisory team including underwriter, financial advisor, bond counsel, and other professionals will be selected in a manner consistent with ASA's procurement policy for professional services.

### i. Underwriter Selection

- 1. Senior Manager Selection ASA will select a senior manager for any proposed negotiated sale. The selection criteria will include but not be limited to the following:
  - a. The firm's ability and experience in managing transactions similar to that contemplated by ASA.
  - b. Prior knowledge and experience with ASA.
  - c. The firm's ability and willingness to risk capital and demonstration of the firm's capital availability and underwriting of unsold balances.
  - d. Quality and experience of personnel assigned to ASA's engagement.

- e. Financing plan presented.
- f. Cost including underwriting fees and anticipated pricing.
- 2. Co-Manager Selection Co-manager may be selected on the same bases as the senior manager with the exception of underwriting fees, which are determined by the senior manager. In addition to their qualifications, co-managers appointed to specific transactions will be a function of transaction size and the necessity to ensure maximum distribution of ASA's bonds.
- 3. Underwriter's Counsel In any negotiated sale of ASA debt in which legal counsel is required to represent the underwriter, the appointment will be made by the Senior Manager with final approval from ASA.
- 4. Underwriter's Discount ASA will evaluate the proposed underwriter's discount against comparable issues in the market. If there are multiple underwriters in the transaction,

ASA will determine the allocation of underwriting liability and management fees. The allocation of fees will be determined prior to the sale date. A cap on management fees, expenses and underwriter's counsel fee will be established and communicated to all parties by ASA. The senior manager shall submit an itemized list of expenses.

- 5. Evaluation of Underwriter Performance ASA will evaluate each bond sale after completion to assess the following: costs of issuance including underwriters' compensation, pricing of the bonds in terms of the overall interest cost and on a maturity-by-maturity basis, and the distribution of bonds.
- 6. Syndicate Policies For each negotiated transaction, ASA will establish syndicate policies that will describe the priority of orders and designation policies governing the upcoming sale. ASA shall require the senior manager to:
  - a. Fairly allocate bonds to other managers and the selling group.
  - b. Comply with the Municipal Securities Rulemaking Board's (MRSB) regulations governing the priority of orders and allocations.
  - c. Within 10 working days after the sale date, submit to ASA a detail of orders, allocations and other relevant information pertaining to ASA's sale.

#### ii. Consultants

- 1. Financial Advisor ASA will select a financial advisor to assist in its debt issuance and debt administration processes. Selection of the ASA's financial advisor will be based on, but not limited to, the following criteria:
  - a. Experience in providing consulting services to entities similar to ASA.
  - b. Knowledge and experience in structuring and analyzing bond issues.
  - c. Experience and reputation of assigned personnel.
  - d. Fees and expenses.

- 2. Bond Counsel ASA will include a written opinion by legal counsel affirming that ASA is authorized to issue the proposed debt, that ASA has met all legal requirements necessary for issuance, and a determination of the proposed debt's federal income tax status. The approving opinion and other documents relating to the issuance of debt will be prepared by counsel with extensive experience in public finance and tax issues. The Bond Counsel will be selected by ASA.
- 3. Conflicts of Interest ASA requires that its consultants and advisors provide objective advice and analysis, maintain the confidentiality of ASA financial plans, and be free from any conflict of interest that has not been fully disclosed to, and waived by, ASA. In no case will ASA's financial advisor be permitted to underwrite any portion of ASA's bond issues, whether sold competitively or negotiated.
- 4. Disclosure by Financing Team Members All financing team members will be required to provide full and complete disclosure, relative to agreements with other financing team members and outside parties. The extent of disclosure may vary depending on the nature of the transaction. However, in general terms, no agreements will be permitted which could compromise the firm's ability to provide independent advice which is solely in ASA's best interests or which could reasonably be perceived as a conflict of interest.

## j. Communication and Disclosure

i. Continuing Disclosure – ASA recognizes that accurate and complete disclosure is imperative. ASA will comply with all state and federal disclosure obligations and will meet its disclosure requirements in a timely and thorough manner.

### k. Arbitrage Compliance

i. ASA will maintain a system of record keeping and reporting in order to comply with the Arbitrage Rebate Compliance Requirements of the Internal Revenue Code of 1986, as amended.

#### 5. Derivatives

- a. Derivatives such as interest rate swaps and options are financial tools that can help ASA meet important financial objectives, however they introduce multiple risks which must be understood and managed. Properly used, these instruments may increase ASA's financial flexibility, provide opportunities for interest rate savings or enhanced investment yields, and help ASA manage its balance sheet through matching of assets and liabilities.
- b. ASA will not enter into any financial derivative or swap until the following have occurred:
  - i. The Board has adopted a comprehensive derivatives/swaps policy outlining the following related to the use of derivatives/swaps:
    - 1. Approach and Objectives
      - a. Specific objectives for utilizing swaps
      - b. Prohibited swap features
    - 2. Legal Authority
    - 3. Permitted Instruments
    - 4. Procedure for Submission and Execution

- 5. Swap Analysis and Participant Requirements
  - a. Swap risks
  - b. Counterparty risk assessment
  - c. Benefit expectation
- 6. Legal and Contractual Requirements
  - a. Legal terms of swaps
  - b. Notional amount
  - c. Final maturity
  - d. Termination provisions
  - e. Collateral
- 7. Ongoing Management
- 8. Ongoing Reporting Requirements
- 9. Acceptable Collateral
- ii. The Board has approved the execution of the specific financial derivative or swap transaction.

## **Appendix A - Definitions**

**Bond Anticipation Note (BANs)**: Notes which are paid from the proceeds of the issuance of long-term bonds. Typically issued for capital projects.

**Call Provisions**: The terms of the bond giving the issuer the right to redeem all or a portion of a bond prior to its stated date of maturity at a specific price, usually at or above par.

Capital Improvement Program (CIP): Plan for major non-recurring facility, infrastructure, or acquisition expenditures that expand or improve the system and/or community assets. Projects included in the CIP include physical descriptions, implementation schedules, year of expenditure cost and funding source estimates, and an indication of priorities and community benefits.

**Capitalized Interest:** A portion of the proceeds of a bond issue which is set aside to pay interest on the same bond issue for a specific period of time. Interest is commonly capitalized for the construction period of the project.

**Commercial Paper:** Short-term, unsecured promissory notes issued by corporations to finance receivables for a maturity specified by the purchaser that ranges from three days to 270 days. Notes are generally sold at a discount, and carry credit ratings issued by an NRSRO.

**Competitive Sale:** A sale/auction of securities by an issuer in which underwriters or syndicates of underwriters submit sealed bids to purchase the securities. Contrast to a negotiated sale.

**Continuing Disclosure**: The principle that accurate and complete information material to the transaction which potential investors would be likely to consider material in making investment decisions with respect to the securities be made available on an ongoing basis.

**Credit Enhancement**: Credit support purchased by the issuer to raise the credit rating of a debt issue. The most common credit enhancements consist of bond insurance, direct or standby letters of credit, and lines of credit.

**Debt Service Reserve Fund**: The fund in which moneys are placed which may be used to pay debt service if pledged revenues are insufficient to satisfy the debt service requirements.

**Derivatives:** A financial product whose value is derived from some underlying asset value.

**Designation Policies**: Outline how an investor's order is filled when a maturity is oversubscribed when there is an underwriting syndicate. The senior managing underwriter and issuer decide how the bonds will be allocated among the syndicate. There are three primary classifications of orders which form the designation policy: Group Net Orders; Net Designated orders and Member orders.

**Escrow:** A fund established to hold moneys pledged and to be used to pay debt service on an outstanding issue.

**Expenses**: Compensates senior managers for out-of-pocket expenses including:

underwriters counsel; DTC charges, travel, syndicate expenses, dealer fees, overtime expenses, communication expenses, computer time and postage.

Letters of Credit: A bank credit facility wherein the bank agrees to lend a specified amount of funds for a limited term.

**LIBOR**: The London InterBank Offered Rate is the rate on U.S. dollar denominated deposits with maturities from 1 day to 12 months transacted between banks in London. LIBOR is the benchmark swap floating index in the taxable or corporate swap market.

**Liquidity**: The ability of ease with which an asset can be converted into cash without a substantial loss of value.

**Management Fee:** The fixed percentage of the gross spread which is paid to the managing underwriter for the structuring phase of a transaction.

**Maturity**: The date upon which the principal or stated value of an investment becomes due and payable.

**Members**: Underwriters in a syndicate other than the senior underwriter.

Nationally Recognized Statistical Rating Organization (NRSRO): A credit rating agency which issues credit ratings that the U.S. Securities and Exchange Commission (the "SEC") permits other financial firms to use for certain regulatory purposes. Examples include Moody's Investor Service, Standard & Poor's and Fitch Ratings.

**Negotiated Sale**: A method of sale in which the issuer chooses an underwriter to negotiate terms pursuant to which such underwriter will purchase and market the bonds.

**Original Issue Discount:** The amount by which the original par amount of an issue exceeds its public offering price at the time it is originally offered to an investor.

**Portfolio**: Collection of securities held by an investor.

Present Value: The current value of a future cash flow.

**Private Placement**: The original placement of an issue with one or more investors versus being publicly offered or sold.

Revenue Bonds: Bonds secured by a specific revenue pledge of rates, rents or fees.

**Securities and Exchange Commission ("SEC")**: Agency created by Congress to protect investors in securities transactions by administering securities legislation.

**Selling Groups:** The group of securities dealers who participate in an offering not as underwriters but rather who receive securities less the selling concession from the managing underwriter for distribution at the public offering price.

**SIFMA:** The Securities Industry and Financial Markets Association is a high grade market index of 7-day variable rate demand notes that is produced by Municipal Market Data.

SIFMA is the benchmark swap floating index in the tax-exempt swap market.

**Syndicate Policies**: The contractual obligations placed on the underwriting group relating to distribution, price limitations and market transactions.

**Underwriter**: A dealer that purchases new issues of municipal securities from the Issuer and resells them to investors.

**Underwriter's Discount**: The difference between the price at which bonds are bought by the Underwriter from the Issuer and the price at which they are offered to investors, representing the compensation earned by the Underwriter for placing the bonds with investors.





**Board of Directors** 

John Hill, Chair James Beall, Vice Chair William Dickinson, Sec'y-Treas Bruce Johnson Adriana Caldarelli

Chief Executive Officer Karen L. Pallansch. P.E., BCEE

General Counsel
McGuireWoods, LLP

#### INTERNAL MEMORANDUM

TO: AlexRenew Board of Directors

FROM: Karen Pallansch, Chief Executive Officer

DATE: June 8, 2021

SUBJECT: Joint Action Item: Approval of RiverRenew Owner's Advisor Fifth Year Scope of Services and

Budget for Amendment No. 7 to Contract No. 17-022 (July 1, 2021 – June 30, 2022)

#### Issue:

Professional Services Agreement with Brown and Caldwell for Owner's Advisor Services for the RiverRenew Program (Contract 17-022) requires an amendment to establish the Fifth Year Scope of Services and Budget for work to be completed in FY2022.

#### Recommendation:

Staff respectfully recommends that the Board authorize the Chief Executive Officer to execute Amendment No. 7 to Contract 17-022 to cover the Fifth Year Scope of Services and Budget for FY2022 for a not to exceed amount of \$15,950,000, which includes a 10% Owner contingency.

#### **Budget and Funding:**

Funding for Amendment No. 7 is included in the proposed FY2022 budget. Based on the Memorandum of Understanding between Alexandria Renew Enterprises and Fairfax County regarding Cost Share for Wet Weather Facilities, the Fairfax County percent share for the FY2022 services is 8.15% or \$1,181,235 of the \$14,493,678 budget.

### Discussion:

Professional Services Agreement 17-022 was executed in November 2017 with Brown and Caldwell to assist with Owner's Advisor services including:

- Program Management
- Third Party Coordination
- Stakeholder Outreach and Engagement
- Site Investigations
- Supplemental Subsurface Explorations
- Procurement
- Design-Build Services
- Construction Management

1800 Limerick Street, Alexandria Virginia 22314 \* 703-721-3500 \* alexrenew.com

Alexandria's Water Transformers

The Design-Build contract with Traylor-Shea Joint Venture was executed in December 2020 and will continue
into FY2022. Owner Advisor services are needed in the continued oversight of final design and construction
of the Tunnel Project.

## **Congruence with AlexRenew Strategic Plan:**

This action enables AlexRenew's strategy of Operational Excellence.

ACTION TAKEN:		
APPRO	OVED:	DISAPPROVED:
	APPROVED WITH M	ODIFICATION:
	MODIFICATIONS:	

#### CEO Board Report May 2021

Dear Members of the Board of Alexandria Renew Enterprises,

During the Board meeting held on May 18<sup>th</sup>, the Board approved the continuation of the wastewater resident engineering and inspection services contract with Hazen and Sawyer. The Board also approved the renewal of the existing \$30 million Line of Credit that expires on June 30, 2021, strengthening AlexRenew's fiscal resiliency.

On May 22<sup>nd</sup>, AlexRenew held a public hearing to receive comments on the proposed rate adjustments and the Fiscal year 2022 draft budget. No comments on either the budget or the rate adjustments were received.

The Commonwealth of Virginia continues to operate under a State of Emergency due to the COVID 19 pandemic. Since January 2021, there have not been any new positive cases of COVID 19 reported by AlexRenew employees.

#### Operational Excellence

Precipitation for May at the Reagan National Airport was 3.77 inches of rain, which is below the Washington, D.C. historical average precipitation of 3.99 inches for the month. There were no overflows in the collection system or at the plant during the month.

Biosolids production for May was 1,959 wet tons, all of which was beneficially used through land application in the Virginia counties of Essex, King George, Pad, and Fluvanna. The biosolids were land applied as Class B biosolids.

AlexRenew met all Virginia Pollutant Discharge Elimination System (VPDES) effluent parameters for May 2021.

Treatment	Daily Average Flow	Carbonaceous Biochemical Oxygen Demand (Monthly Average)	Total Suspended Solids (Monthly	Ammonia (as N)	Dissolved Oxygen (Minimum)	Total Nitrogen 1	Total Nitrogen LOAD	Total Phosph orus (Monthly	Total Phosp horus LOAD (YTD)
		(Monthly Average)	Average)	Average)	(William)	Average)	(110)	Average)	(110)
	MGD	mg/L	mg/L	mg/L	mg/L	mg/L	lb	mg/L	lb
Permit	54.0	5.0	6.0	Seasonal <sup>2</sup>	6.0	3.0	493,381	0.18	29,603
Reported	33.1	<ql< th=""><th>2.8</th><th>0.09</th><th>8.1</th><th>3.1</th><th>150,293</th><th>0.09</th><th>4,639</th></ql<>	2.8	0.09	8.1	3.1	150,293	0.09	4,639

#### NOTES

- 1. Total Nitrogen expressed as year-to-date average.
- 2. Ammonia has seasonal limits: April October: 1.0 mg/L

#### Public Engagement and Trust

On May 6<sup>th</sup> and 19<sup>th</sup>, AlexRenew partnered with Inova Blood Mobile and Lost Boy Cider to host a community blood drive. This is the fourth blood drive hosted through this partnership. Over the two days, 50 whole blood donations were collected, with the potential to save 150 lives.

#### **Customer Service**

Customer Service received 1,340 calls in May with 48 percent opting for self-service. Average call answer time was 26 seconds. Call Center staff answered 120 emails.

#### Social Media and Website

Seventy percent of people who engaged with us on Facebook during May were from the City of Alexandria; the majority (66 percent) were women and 34 percent were men. We had 245 organic engagements on Facebook (industry average: 232). We currently have 3,468 Facebook Fans. AlexRenew had 252 organic engagements on Twitter, and 14 on LinkedIn. We have a total of 3,316 followers on Twitter, 2,337 on LinkedIn, and 195 Instagram followers. Our website had 6,113 sessions and 9,518 page views during May. We had 75 visitors click through to our website from social media. The RiverRenew website had 670 visitors and 1,757 page views during May.

## Watershed Stewardship

AlexRenew has been working together with City of Richmond Department of Public Utilities and the City of Lynchburg to educate state officials on the opportunity to use Coronavirus State and Local Fiscal Recovery Funds that were allocated by the American Rescue Plan Act of 2021 to support CSO communities in Virginia. Attachment 1 is a flyer requested by Senator Ebbin on the RiverRenew program to support education efforts.

See attached RiverRenew Dashboard for further updates.

#### Adaptive Culture

From September 20, 2020, we have logged 114,031 hours without a lost time accident. Our employee team will celebrate our annual Safety Month in June. This laser focus on safety behaviors and training remind all of us that our daily work brings us in contact with equipment and situations that could impact our health and helps us work together to minimize risk to our health and well-being as we continue to be effective water transformers for our community.

VOSH conducted an all-day unannounced comprehensive inspection on April 1, 2021 with a follow up on site visit on April 22, 2021. After each visit, the inspectors requested several documents to complete their inspection report, such as maintenance records and job descriptions. The inspectors noted that AlexRenew was randomly selected by Federal OSH as part of their focus on water sector safety. We anticipate a final report sometime this summer. The inspectors did not note anything of major concern during their site visit.

Thank you for your ongoing dedicated service to AlexRenew.

Regards,

Karen Pallansch Chief Executive Officer

## **Building to Improve the Health of Alexandria's Waterways**

ALEXANDRIA

TENERPRISES'



Alexandria Renew Enterprises, Alexandria, VA

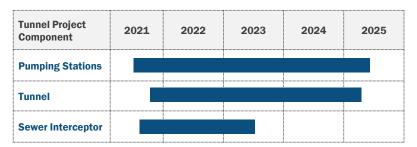


**RiverRenew** is AlexRenew's ambitious environmental program being implemented in response to a 2017 Virginia law to prevent the pollution of Alexandria's waterways from millions of gallons of combined sewage.

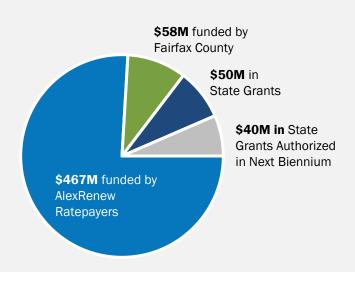
Currently, AlexRenew is constructing RiverRenew's largest component, the Tunnel Project, to meet the mandate of July 1, 2025.

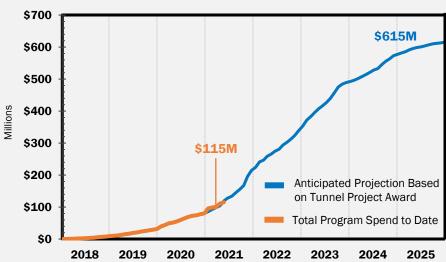
The Tunnel Project includes:

- Two-mile-long, 12-foot-wide tunnel
- 40-foot-wide shafts and other structures
- Six-foot-wide sewer interceptor
- Two 12-story-deep pumping stations
- Four-story superstructure at AlexRenew



## **RiverRenew Cost and Funding**






## **How ARPA Can Help RiverRenew**

**Minimize rate shock** to AlexRenew customers and manage overall affordability to fixed income residents

Reduce high level of long-term debt on AlexRenew **Provide fiscal bandwidth** for AlexRenew to address changing water quality needs



## **Alexandria Renew Enterprises**

1800 Limerick Street Alexandria, VA 22314 Karen Pallansch General Manager karen.pallansch@alexrenew.com (703) 232-0096

Led by a five-member citizen board, AlexRenew is an independent, special-purpose authority that has been serving the community for over 60 years. AlexRenew treats 13 billion gallons of wastewater each year at our treatment plant located in Alexandria's southwest quadrant.

Learn more at alexrenew.com and riverrenew.com

# RiverRenew Board of Directors Dashboard





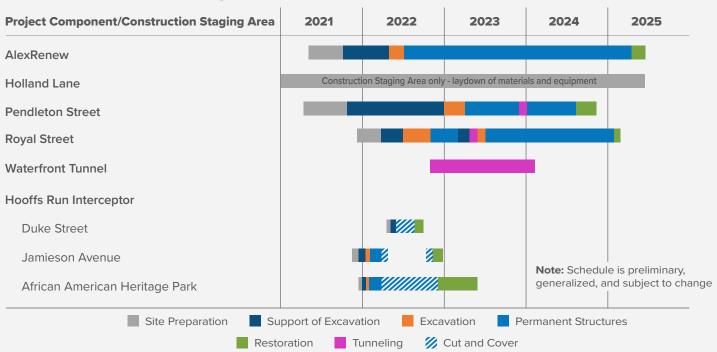
MONTH ENDING: MAY 31, 2021

RiverRenew is a program owned and implemented by AlexRenew, Alexandria's wastewater treatment provider.

## **RiverRenew Overview**

To improve the waterways that connect us, AlexRenew is implementing RiverRenew to prevent millions of gallons of combined sewage from polluting Alexandria's local rivers and streams each year. Three out of four RiverRenew projects were largely completed at AlexRenew's Water Resource Recovery Facility (WRRF) in 2020. The remaining project includes the construction of a new tunnel to connect AlexRenew's WRRF to the four existing combined sewer outfalls in Alexandria.

## **RiverRenew Tunnel Project Schedule**



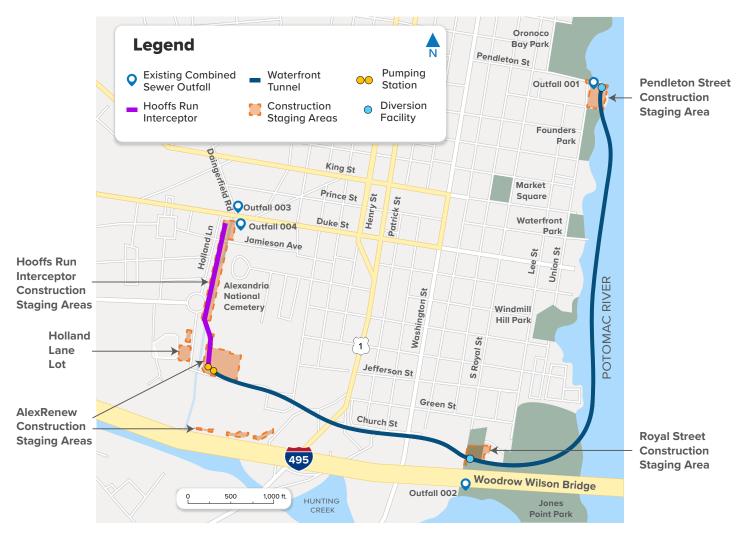
	THREE-MONTH LOOK AHEAD								
Date:	Activity:		Date:	Activity:					
Ongoing	Permitting and Design		June 24	Duke Street Community Listening Session					
Ongoing	Field Surveys and Utility Locating		July 15	Pendleton Street Community Listening Session					
Through June 2021	Holland Lane Lot Setup		July 22	Royal Street Community Listening Session					
June 2021	Mobilization to AlexRenew Construction Staging Areas								
June 17	Stakeholder Advisory Group Meeting No. 3								

SUMMARY OF MAJOR DELAYS					
Date:	Activity:				

1

## **RiverRenew Tunnel Project Snapshot**

The Tunnel Project includes the following major components: a two-mile-long, 12-foot-wide, 100-foot-deep tunnel; a six-foot-wide sanitary sewer interceptor; diversion facilities to capture combined sewer discharges; and two pumping stations.






**Hooffs Run Interceptor** 



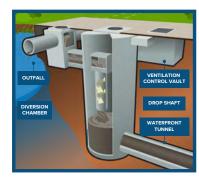
**Pumping Station** 

Click **here** to take a 3D tour of RiverRenew's future pumping station.



## **Waterfront Tunnel**

Click here to watch an animated video about RiverRenew and learn how the Waterfront Tunnel will be constructed.



## **Diversion Facility**

Click **here** for an introduction to diversion facilities from two RiverRenew engineers.

## **Status of RiverRenew Tunnel Project Components**




0%



Design Construction

### **Waterfront Tunnel**



## **Royal Street Diversion Facility**



## **Pendleton Street Diversion Facility**



## **Hooffs Run Interceptor**

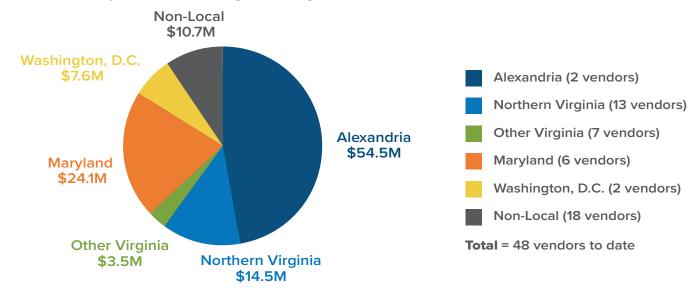


**Pumping Station** 



## **RiverRenew Program Costs to Date**

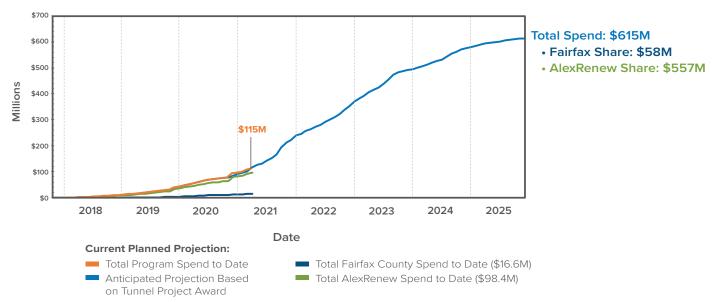
## RiverRenew Spend to Date by Locality



## **RiverRenew Tunnel Project Contracts**

Vendor	Role	Contract Type	Contract No.	Contract Date	Spent to Date (\$millions)
Traylor-Shea Joint Venture	<b>Design-Builder</b> Tunnel System Project	Design-Build	19-079	Dec 2020	\$23.5
Brown and Caldwell	Owner's Advisor	Professional Services	17-022	Nov 2017	\$44.5
EPC	Resident Engineering & Inspection Tunnel System Project	Professional Services	20-013	April 2020	\$1.6
Completed RiverRenew Was		\$45.4			

## **RiverRenew Cash Flow Analysis**



## **RiverRenew Community Outreach**



## **Education**

**Education** initiatives are intended to engage audiences of all ages and help them learn more about RiverRenew and its technical components.



## **Community Meetings**

**Community meetings** are presentations given to various stakeholder groups, including the SAG, and community listening sessions. These presentations can be delivered in person or virtually.

## Highlights:

- Community Listening Session (AlexRenew): May 20, 2021 Click here to view the meeting recording.
- Rate Adjustment and Fiscal Year 2022 Budget Hearing: May 22, 2021

Click here to view the meeting recording.

### Looking Ahead:

- 2021-2022 SAG Meeting No. 3: June 17, 2021
- Community Listening Session (Hooffs Run Interceptor):
   June 24, 2021
- Other Upcoming Community Listening Sessions: July 15, July 22



## **Public Inquiries**

The RiverRenew team is committed to keeping the community informed every step of the way, dedicating their time to addressing all **public inquiries** about the project.



## **Community Days**

**Community days** feature project-specific events to celebrate construction progress on the Tunnel Project and engage the community along the way.

### Looking Ahead:

• Groundbreaking Ceremony: September 30



## **Digital Programming**

**Digital programming** keeps the community connected to RiverRenew with regular program updates on RiverRenew.com, featured "Tunnel Takeover" content on AlexRenew's social media pages, and distribution of *The River Renewer*, a quarterly newsletter promoting updates and milestones to more than 500 contacts.

#### Highlights:

- The **Spring 2021** edition of The River Renewer, distributed on May 13, 2021
- A program update highlighting construction staging progress at the Holland Lane Lot
- A program update about Traylor-Shea's participation in Construction Safety Week 2021





## **Council-Board Workgroup**

The **Council-Board Workgroup** comprises two members from AlexRenew's Board of Directors and two members from the Alexandria City Council.

#### **Next Meeting:**

• September 2021



## **Community Events**

Participating in or co-sponsoring **community events** strengthens AlexRenew's relationship with its water and community partners.



## **Celebrating Construction Safety Week 2021**

From May 3 through May 7, Traylor-Shea conducted a series of safety trainings and demonstrations for the team as part of their continued commitment to on-the-job safety. Trainings covered safety elements critical to Tunnel Project work including trench safety, fall protection, rigging and lifting, and more.

Participating in Construction Safety Week 2021 strengthened Traylor-Shea's commitment to creating a zero-incident safety culture for the Tunnel Project.

To learn more, visit RiverRenew.com/csw-2021

## **Building for the Future of Alexandria's Waterways**

To learn more, visit www.RiverRenew.com









## **Coming Up**

## **RiverRenew Virtual Community Listening Session**

Construction Activities at AlexRenew's Wastewater Plant Thursday, May 20 | 6:00–8:00 p.m.

Discover how AlexRenew's wastewater plant will soon become the main hub to build Alexandria's largest infrastructure project.

**Register Now** 

## AlexRenew Rate Adjustment and Fiscal Year 2022 Budget Public Hearing

Saturday, May 22 | 9:30 a.m.

AlexRenew will host a virtual public hearing to receive public comments on the proposed rate adjustment to fund RiverRenew and ongoing facility upgrades and the Fiscal Year 2022 Budget.

**Register Now** 

## Other Dates to Save

June 17: 2021-2022 Stakeholder Advisory Group Meeting No. 3

## **Virtual Community Listening Sessions:**

June 24: Hooffs Run Interceptor Construction

July 15: Pendleton Street Diversion Facility Construction

July 22: Royal Street Diversion Facility Construction

## **Meeting Milestones**

## **Preparing the Holland Lane Lot for Tunnel Project Construction**

Building off work completed in January 2021, Traylor-Shea is preparing to occupy the Holland Lane Lot to support Tunnel Project construction at AlexRenew through 2025.



Read On

## **New Stair Tower Marks the End of Building J Work**

As part of the final work associated with the Building J Facilities Relocation and Decommissioning Project, AlexRenew's construction partners built a new stair tower to serve as an access point for Building G facilities.



Read On

## Field and Survey Work Underway Near Tunnel Project Construction Staging Areas

Over the next several months, Traylor-Shea will be collecting essential field data and measurements to inform the final design of Tunnel Project components.



Read On

## **Project Spotlight**

## **Celebrating Construction Safety Week 2021**



With Tunnel Project construction kicking off in the coming months, Traylor-Shea hosted a series of safety trainings and demonstrations **May 3-7** as part of their continued commitment to on-the-job safety.

Read On

## Stay Connected with RiverRenew

Even from a distance, you can stay connected to RiverRenew through our posts on AlexRenew's <u>Facebook</u> and <u>Twitter</u> channels or by visiting <u>RiverRenew.com</u>.









Want to change how you receive these emails? You can <u>update your preferences</u> or <u>unsubscribe from this list</u>.

## **Monthly Financial Report**



Month: May 2021

#### <u>Overview</u>

Monthly performance of AlexRenew's annual approved budget is reviewed and evaluated against actual to planned spend rates, historical trends, appropriate benchmarks and internal financial policies, to ensure overall organizational financial stability.

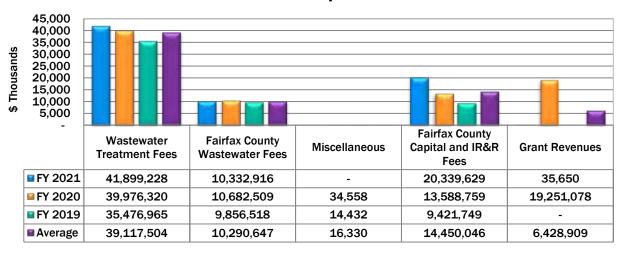
#### Revenues

- FY21 operating revenues total \$52.2 million through the end of May with approximately \$41.9 million in Wastewater Treatment Charge revenue and \$10.3 million collected from Fairfax County. Wastewater Treatment Charge revenue is approximately \$1.9 million (4.81%) more compared to the same time period in FY20, and \$5.7 million (15.7%) above the Fiscal 2021 YTD budget. Data indicates a slight increase month-over-month in customer revenue in May 2021. Finance staff will continue to monitor the trend in coming months.
- Revenue performance is primarily driven by billed flows that may be impacted by seasonality and by the Virginia American Water meter reading process, which can vary month-to-month.
- The Fairfax County operating expense charge and IR&R contribution YTD are on budget respectively. Fairfax County capital outlay contributions are also in-line with capital expenditures.

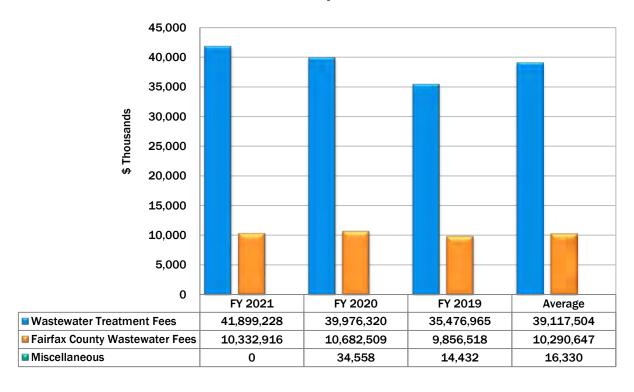
## **Monthly Wastewater Treatment Fee Revenue** \$6,000,000 Revenue in Dollars \$5,000,000 \$.93M S.93IV \$.93M \$.93M \$.93M \$.93M \$.97M \$.93M \$.97M \$4,000,000 \$.93M \$.93M \$3,000,000 \$4.2M \$4.3M \$4.0M \$3.8M \$4.0M \$3.8M \$3.6M \$3.8M \$4.0M \$2,000,000 \$3.9M \$3.3M \$3.3M \$3.3M \$1,000,000 \$0 Mar.22 MOT-22 Alexandria Ratepayers Fairfax County Operating Contribution Running Annual Average Revenue



## Annual Revenue and Capital Contributions 3 Year Comparison



## Annual Operating Fund Revenues 3 Year Comparison





## **Expenses**

FY21 operating and maintenance expenses are approximately 11% or \$2.84 million under the year-to-date budget, representing a spend rate of 81.7%. An overall decrease in Operations and Maintenance and General Administrative costs accounts primarily for this variance.

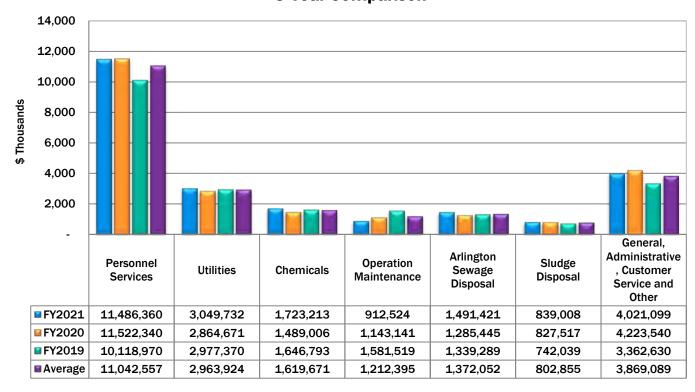
Capital outlay expenses are \$57.60 million year-to-date, representing a spend rate of 94.6%.

At eleven (11) months into the fiscal year, the overall spend rate is 90.9% of the total budget.

## **Expenses By Fund**

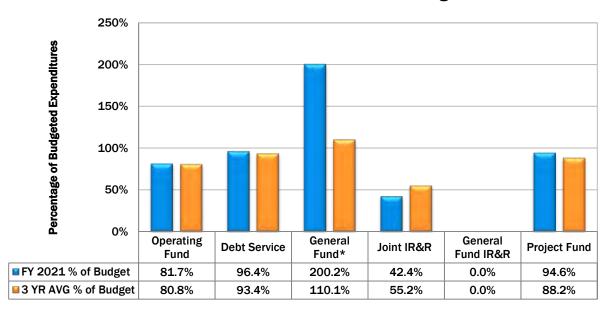
ACTUAL VS. BUDGET								SPEND			
Through May 2021								RATE			
(\$ Millions)		FY 2021	FY	TD 2021	3	YR AVG		FYTD 2021	FY 2021	3 YR AVG	Variance FY21
Expenses (By Fund)	BUDGET		ACTUAL		UAL ACTUAL		BUDGET		% of Budget	% of Budget	to 3 YR AVG
Operating Fund	\$	28.39	\$	23.18	\$	22.82	\$	26.02	81.7%	80.8%	0.8%
Debt Service		14.12		13.61		13.57		12.94	96.4%	93.4%	3.0%
General Fund*		2.28		4.56		4.48		2.09	200.2%	110.1%	90.1%
Joint IR&R		5.63		2.39		2.87		5.16	42.4%	55.2%	-12.8%
General Fund IR&R		0.25		-		-		0.23	0.0%	0.0%	0.0%
Project Fund		60.86		57.60		38.20		55.79	94.6%	88.2%	6.4%
Total	\$	111.53	\$	101.35	\$	81.94	\$	102.24	90.9%	85.7%	5.2%

## Annual Operating Expenses 3 Year Comparison





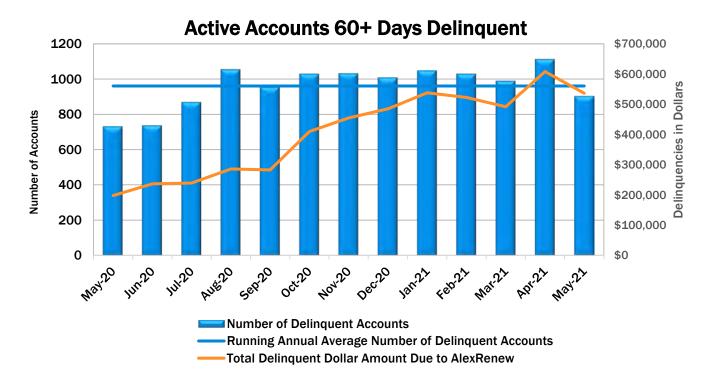
## Expenditure Budget Comparison By Fund FY 21 vs. 3 Year Average



<sup>\*</sup> Increase in General Fund expenditures due to Alexandria-only RiverRenew easement payments

### **Delinquencies**

The number of accounts that are delinquent by more than 60 days decreased month-over-month, from 1,112 accounts in April to 902 in May. The total dollar amount owed to AlexRenew from these accounts decreased to \$536,599. Both decreases were primarily attributable to award of relief funding. AlexRenew's customer service professionals continue to help delinquent customers bring accounts current, initiate a payment plan and/or evaluate eligibility for relief funding.

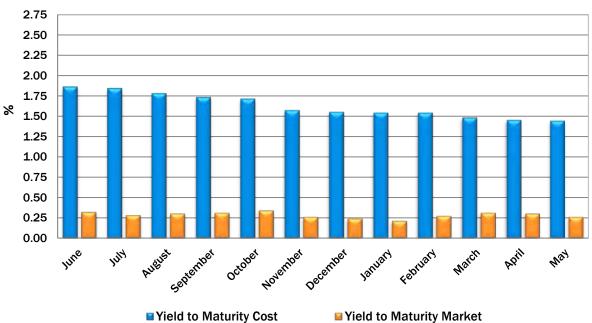




### **Investments**

PFM Investment Advisors manages approximately \$21 million of AlexRenew's \$28.0 million investment portfolio. The following graph demonstrates current earnings on investments of approximately 1.44%; a level significantly higher than general bank deposit earnings rates.

## Investment Yield Percentage to Maturity (Investments managed by PFM) Through May 2021



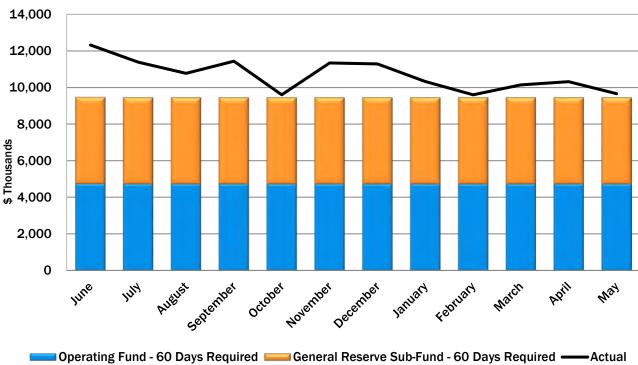
### **Cash Reserves**

The Indenture requires that we maintain a balance on deposit in our Operating Fund equal to not less than 60 days of budgeted operating expenses. AlexRenew's Financial Policy requires a balance on deposit in our General Reserve sub-Fund also equal to not less than 60 days of budgeted operating expenses. In total, these combined compliance conditions require AlexRenew to maintain at least 120 days cash on hand, and for FY21 this equals a minimum of \$9,462,334. The chart and graph below demonstrate that AlexRenew currently exceeds this requirement.

Board Policy 120 Days Cash Reserves	Actual	Percentage of Goal
As of May, 2021		
Total Operating Cash	\$ 2,361,130	
Total Certificates of Deposit (Cash Equivalent)	\$ 2,861,587	
CARE ACT COVID19 Funding Balance	\$ (285,107)	
Total Operating Cash	\$ 4,937,610	
Total General Reserve Sub-Fund Cash	 4,731,167	
Total Operating and General Reserve Sub-Fund Cash	 9,668,777	102%







## **Debt Service Coverage**

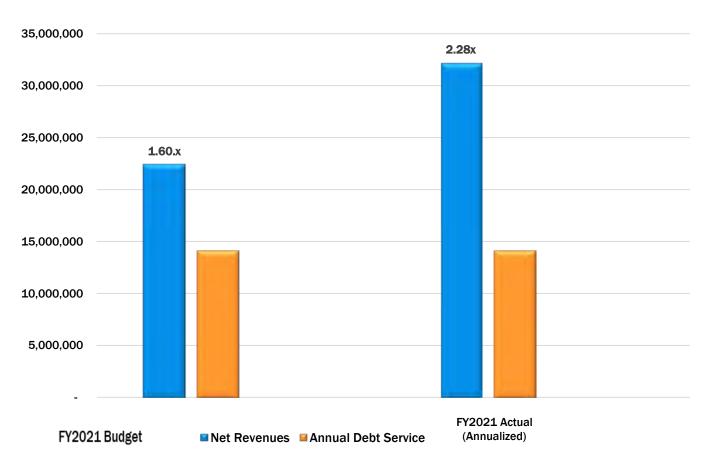
The Indenture also requires AlexRenew to maintain minimum debt service coverage such that Revenues less Operating Expenses or Net Revenues (each term as defined in the Indenture) is at least 1.10x the parity debt service due in any fiscal year. Compliance with our Board-approved financial policies requires AlexRenew to maintain a higher minimum debt service coverage of at least 1.50x applying the same criteria as defined above.

In both cases, AlexRenew currently exceeds its compliance standard as indicated in the graph below. The 1.6x designated in the graph below represents projected coverage for FY21 based on actual results to date. Note the anticipated coverage of 2.28x based on original FY21 budget expectations. As a result, AlexRenew is currently trending ahead of budgeted projections and minimum coverage policy.



	FY 2021	FY 2021
Financial Policy Compliance - All-In Debt Service Coverage	Actual	Budget
Gross Revenues Available for Debt Service Coverage:		
Wastewater Treatment Charges - Alexandria Ratepayers	45,708,249	39,492,000
Fairfax County Operating Expense Charge	11,272,272	11,272,272
Reimbursement from other systems	-	-
Investment Income	492,958	115,000
Less Restricted Investment Income	-	-
Total	57,473,478	50,879,272
LESS Operating Expenses	(25,291,975)	(28,386,991)
Net Revenues [a]	32,181,503	22,492,281
Annual Debt Service [b]	14,123,976	14,123,976
Calculated All-in Debt Coverage [a/b]	2.28x	<b>1</b> .60x
Financial Policy Target	≥ <b>1</b> .50x	≥ <b>1</b> .50x

## All-in Debt Service Coverage Net Revenues to Annual Debt Service





## Glossary:

#### Revenue Fund

All revenue receipts of Alexandria Renew are deposited in the Revenue Fund.

#### The Operating Fund

The Operating Fund accounts for the administration and maintenance of the wastewater treatment system. By Board policy, the Operating Fund shall maintain 120 days of cash in reserve as established by Board Policy.

#### Parity Debt Service Fund

The Parity Debt Fund shall have deposited in it one-twelfth (1/12th) of the annual required debt payment due within the budget year. Deposits are restricted funds for use to make semiannual payments in accordance with the Alexandria Renew Trust Agreements.

## Joint Improvement, Renewal & Replacement (IRR) Fund

The IR&R Fund receives deposits directly from Fairfax County (60% of IR&R budget) and from AlexRenew customer revenue (40% of IR&R budget) for asset renewal of joint use facilities. The contribution to the IRR Fund is 0.7% of the total amount of capital expenditures made subsequent to October 1, 1997, for the joint portion of the system, as set forth by the service agreement with Fairfax County.

#### Project Fund

The Project Fund records the cost of each joint use capital project included in the Alexandria Renew Capital Improvement Plans (CIP).

The plans for current and future capital projects, both joint and City only, is summarized in a Ten-Year CIP. City use only CIP are accounted for within the General Fund.

## **General Fund**

The General Fund serves as reserve fund to be used for any lawful purpose of the Authority. Deposits to the General Fund are made from the Revenue Fund after all other fund expenditures and requirements have been satisfied. Alexandria Renew principally uses the General Fund to finance specific capital improvements and to provide sufficient reserves in accordance with policy.